
Corning Glass and Equipment Selection Guide



Introduction

Corning Life Sciences is pleased to present our Glass and Equipment Product Selection Guide. In this guide, you will find a selection of Corning's newest and most requested products.

For up-to-date information on Corning Life Sciences' comprehensive range of products and services, go to **www.corning.com/lifesciences** where you can access:

- New Products Information
- Technical Information including:
 - Application Notes
 - Instruction Manuals
 - Product Bulletins
- Product Catalog Information
- Product Literature
- Complete Distributor Information

You can always reach our Customer Support Center at 1.800.492.1110.

Ordering Information

Corning products are available through any authorized Corning support office or distributor. Please see our web site for a complete listing. To place an order, simply contact the distributor of your choice. For each requested product, provide the Corning catalog number, product description, and desired quantity.

CORNING

Glass and Equipment



Reusable Glass, page 2

REUSABLE GLASS 2
DISPOSABLE GLASS 102
PYREX [®] VISTA™ GLASSWARE
EQUIPMENT 113

Reusable Glass







C M P

ADAPTERS

7800 PYREX® Brand, Drying Tube Adapter, \$ Joint

Inverted form with the inner \$ joint at one end only, with a single bulb. The chamber is approximately 110 mm long including the bulb, 30 mm O.D. and will take a No. 2 rubber stopper.

Cat. No.	≸ Joint Size	Approx. Bulb O.D. (mm)	Approx. Length (mm)	Qty/Pk	Qty/Cs
7800-24	24/40	30	183	1	12

7805 PYREX Brand, Drying Tube Adapter

With one bulb and medium-sized \$ joints.

Cat. No.	Approx. Length (mm)	§ Joint Size	Qty/Cs
7805-24	125	24/40	1

*This tube is also a replacement part for organic chemistry kit Cat. No. 6949.

8800 PYREX Brand, Adapter, Reducing, § Joints

With an outer **\$** joint at the top and a smaller inner **\$** joint at the bottom.

Cat. No.	Top Outer Joint Size	Souther Stress Bottom Inner Joint Size	Approx. Length (mm)	Qty/Pk	Qty/Cs
8800-2419	24/40	19/38	105	2	6
8800-2924	29/42	24/40	105	2	6
8800-3424	34/45	24/40	110	_	1

8820 PYREX Brand, Adapter, Enlarging, § Joints

With an outer \$ joint at the top and a larger inner \$ joint at the bottom.

Cat. No.	Top Outer Joint Size	§ Bottom Inner Joint Size	Approx. Length (mm)	Qty/Pk	Qty/Cs
8820-1019	10/30	19/38	85	-	1
8820-1024	10/30	24/40	90	2	12
8820-1424	14/35	24/40	90	_	1
8820-1924	19/38	24/40	95	1	6
8820-2429	24/40	29/42	100	1	6
8820-2434	4/40	34/45	110	1	6
8820-2445	24/40	45/50	115	1	6
8820-2455	24/40	55/50	120	1	6
8820-2945	29/42	45/50	115	_	1

8821 PYREX Brand, Thermometer Adapter

One end with a \$ ground joint and the other end tooled to accommodate a thermometer. The adapter is supplied complete with a rubber thermometer holder, Cat. No. 7715.

Cat. No.	§ Joint Size	Approx. Length (mm)	Qty/Cs
8821-14	14/20	60	1
8821-19	19/22	57	1
8821-24	24/40	80	1

*This tube is also a replacement part for all Corning organic chemistry kit Cat. Nos. 6949-6949K.





8823 PYREX[®] Brand, Adapter, Offset, Full Length, § Joints

With **\$** outer joint on one end and **\$** inner joint on other end. Joints are the same size on both ends.

Cat. No.	§ Joint Size	Height (mm)	Offset (mm)	Qty/Cs
8823-14	14/20	90	20	1
8823-24	24/40	160	25	1
8823-29	29/42	180	28	1













8825 PYREX Brand, Adapter, Bushing Type, 5 Joints

These adapters are fabricated with heavy walls for mechanical strength and are further strengthened by the heavy, uniform rim at the top which affords a serviceable finger grip. These adapters are shorter than the conventional type, thus allowing more compact and convenient assemblies. Useful for attaching **\$** thermometers.

Cat. No.	§ Outer Joint Size	§ Inner Joint Size	Approx. Length (mm)	Qty/Pk	Qty/Cs
8825-3424	34/45	24/40	59	2	12

8840 PYREX Brand, Adapter, 105° Angle, § Joint with Drip Tube

The arms are approximately 105° apart. The upper end is equipped with an outer \$ joint. The lower end is cut off at an angle and is used as a receiver adapter. Tube O.D. is 12 mm.

Cat. No.	§ Outer Joint Size	Qty/Pk	Qty/Cs
8840-24	24/40	2	12

8920 PYREX Brand, Connecting, 75° Angle, Two-Way § Joints

The arms are approximately 75° apart and both are equipped with inner **\$** joints of the same size. Often used as a stillhead adapter

Cat. No.	Inner Joint Size	Qty/Pk	Qty/Cs
8920-24	24/40	2	12

8930 PYREX Brand, Connecting, 75° Angle, Distilling, § Joints

With full-length inner **\$** joints of same size. The connecting arm is approximately at a 75° angle from vertical and is 200 mm long.

Cat. No.	Approx. O.D. (mm)	§ Inner Joint Size	Qty/Cs
8930-24	22	24/40	1

8940 PYREX Brand, Connecting, 105° Angle, Two-Way, § Joints

The arms are approximately 105° apart. One end is equipped with an outer \$ joint and the other end with an inner \$ joint of the same size. Used as a receiver adapter.

Cat. No.	Top Outer \$ Joint Size	Bottom Inner \$ Joint Size	Qty/Pk	Qty/Cs
8940-24	24/40	24/40	1	12

8945 PYREX Brand, Connecting, 105° Angle, Two-Way, Vacuum Suction Tube, \$ Joints

A receiver adapter, with a vacuum connection. The vacuum tube O.D. is 10 mm.

Cat. No.	Approx. Length (mm)	Inner and Outer Joint Size	Approx. Stem Length Below \$ Joint (mm)	Qty/Pk	Qty/Cs	
8945-24	295	24/40	170	1	6	







8946 PYREX® Brand, Adapter, 105° Angle, Distilling, § Joints

With outer \$ joint at the top and an inner-sealed through drip-tip joint at the bottom. Bent at a 105° angle. The serrated sidearm is 10 mm O.D. Drip-tip at the bottom extends about 20 mm below the lower end of the joint.

Cat. No.	Approx. Length (mm)	§ Inner and Outer Joint Size	Qty/Pk	Qty/Cs	
8946-24	175	24/40	1	6	

8947 PYREX Brand, Adapter, Vacuum, Connecting, 105° Angle, § Joints

With tubulation of 10 mm O.D. for attaching to a vacuum pump or to inner and outer \$ joints. Includes a drip-tip on the inner tube.

Cat. No.	§ Inner and Outer Joint Size	Qty/Pk	Qty/Cs
8947-14	14/20	_	1
8947-19	19/22	1	6
*771 1 1		040 E (0400 2 1 (0	1017

*These tubes are also replacement parts for organic chemistry kits Cat. Nos. 6949-E, 6949G-2, and 6949K.

8950 PYREX Brand, Distilling, Adapter, 60° Angle, Three § Joints

Cat. No.	§ Inner and Outer Joint Size	Approx. Length (mm)	Qty/Cs			
8950-24	24/40	206	1			
*71. 1 1						

*This tube is also a replacement part for organic chemistry kit Cat. No. 6949.

8980 PYREX Brand, Adapter, Connecting, **§** 10/30 Thermometer Opening, 75° Angle, Three-Way

The sidearm is at an angle approximately 75° from the lower joint. The lower end and sidearm are equipped with inner \$ 24/40 joints. The outer \$ 10/30 joint accommodates a thermometer.

Cat. No.	Top Outer Joint Size	Bottom Inner Joint Size	Approx. Length (mm)	Qty/Pk	Qty/Cs	
8980-24	10/30	24/40	160	1	6	

9000 PYREX Brand, Adapter, Connecting, 75° Angle, Three-Way, § Joints

The sidearm is at an angle approximately 75° from the lower joint. The lower end and sidearm are equipped with inner \$ joints, and the upper end with an outer \$ joint. All joints on each tube are of the same size.

Cat. No.	Inner and Outer Joint Size	Approx. Length (mm)	Qty/Pk	Qty/Cs
9000-14	14/20	105	_	1
9000-19	19/22	105	_	1
9000-24	24/40	160	1	6

*These tubes are also replacement parts for organic chemistry kits Cat. Nos. 6949-E, 6949G-2, and 6949K.

9021 PYREX Brand, Adapter, Connecting, 120° Angle, Three-Way, § Joints

The sidearm is at an angle approximately 120° from the lower joint. Both outer and inner **\$** joints are of the same size.

Cat. No.	Inner and Outer Joint Size	Approx. Length (mm)	Qty/Cs
9021-24 24/40	162	1	

*This tube is also a replacement part for organic chemistry kit Cat. No. 6949.













With outer \$ joints at the upper end and on the parallel sidearm. With inner \$ joint at the lower end. All joints on each tube are of the same size.

Cat. No.	Inner and Outer Joint Size	Approx. Length (mm)	Qty/Cs
9040-24	24/40	160	6

9050 PYREX Brand, Connecting, Claisen Type, Three-Way, § Joints

A three-way tube with two outer and one inner joint of the same size.

Cat. No.	Inner and Outer Joint Size	Approx. Length (mm)	Qty/Cs
9050-14	14/20	125	1
9050-19	19/22	123	1

*This tube is also a replacement part for organic chemistry kits Cat. Nos. 6949-E, 6949G-2, and 6949K.

9057 PYREX Brand, Adapter, Thermometer, Offset

With \$ outer joint on one end and \$ inner joint on other end. Both \$ joints are the same. The tubulation has a \$ 10/30 outer joint for attaching a \$ ground thermometer.

Cat. No.	§ Joint Size	Overall Height (mm)	Offset (mm)	Qty/Cs
9057-24	24/40	170	45	1
9057-29	29/42	170	50	1

9060 PYREX Brand, Connecting, \$ 10/30 Thermometer Opening, Distilling, Three-Way, \$ Joints

The sidearm is at an angle approximately 75° from the lower part of the vertical tube. The joint on the sidearm is at an angle approximately 105° from the sidearm. The sidearm and lower tube are equipped with inner \mathbf{s} joints of the same size. The upper tube is equipped with an outer \mathbf{s} 10/30 joint for a thermometer.

Cat. No.	Top Outer Joint Size	Bottom Inner Joint Size	Approx. Width (mm)	Qty/Pk	Qty/Cs	
9060-24	10/30	24/40	200	1	6	

9420 PYREX Brand, Distilling, Suction, § Joints

For converting ordinary flasks with \$ jointed necks to vacuum-type \$ receivers. With an outer \$ joint at the top and an inner \$ joint of the same size at the bottom. The sidearm is approximately 10mm O.D. by 25 mm long.

Cat. No.	₮ Inner and Outer Joint Size	Approx. Total Length (mm)	Qty/Pk	Qty/Cs
9420-24	24/40	137	1	6
*001 * 1 * 1	1 6 1	: 1: 0 N (040		

*This tube is also a replacement part for organic chemistry kit Cat. No. 6949.

BEADS

7268 PYREX Brand, Solid Glass

Useful as packing for distillation columns, mixing beads and boiling stones. Beads are packaged in 0.45 kg. (1 lb.) packs, which have a packing volume of approximately 360 cm³ or 22 cubic inches.

Cat. No.	Approx. Diam. (mm)	Avg. Count (Lb)	Diam. Tolerance (± mm)	Qty/Pk	Qty/Cs
7268-3	3	13,600	.75	1	4
7268-4	4	5,700	.75	1	4
7268-5	5	3,000	.75	1	4
7268-6	6	1,700	.75	1	4





BEAKERS



1000 PYREX® Brand, Griffin, Low Form, Double Scale, Graduated

Beaker, with spout, manufactured with uniform wall thickness, offers optimum balance between thermal shock resistance and mechanical strength. For convenience, the 250 through 4000 mL beakers have a double graduated metric scale to indicate approximate content. All sizes have an extra large marking spot. The 10 mL size is not graduated.

Cat. No.	Capacity (mL)	Graduation Range (mL)	Approx. O.D. x Height (mm)	Graduation Interval (mL)	Qty/Pk	Qty/Cs
1000-10	10	_	25 x 32	_	12	48
1000-20	20	5-15	32 x 40	5	12	48
1000-30	30	5-25	35 x 53	10	12	48
1000-50	50	10-40	42 x 56	10	12	48
1000-100	100	20-80	50 x 72	10	12	48
1000-150	150	20-140	57 x 86	10	12	48
1000-250	250	25-200	68 x 90	25	12	48
1000-400	400	25-325	77 x 110	25	12	48
1000-600	600	50-500	90 x 124	50	6	36
1000-800	800	50-750	98 x 135	50	6	24
1000-1L	1000	50-1000	108 x 158	50	6	24
1000-1XL	1500	200-1400	121 x 166	100	4	16
1000-2L	2000	200-1800	131 x 193	100	4	8
1000-3L	3000	250-2500	146 x 216	125	1	6
1000-4L	4000	500-3500	160 x 250	250	1	6
1000-PACK*	Assortment Pack				5	1 set

*A convenience pack containing one each of the most popular sizes of 1000 beaker. Designed for the low volume user, a case contains one each of five sizes; 50 mL, 100 mL, 250 mL, 600 mL and 1L. Packaged in a partitioned carton for safe transit and storage. Reference: ASTM E-960.

1003 PYREX Brand, Griffin, Heavy Duty, Graduated

Heavy duty beakers specifically designed to offer the best mechanical strength under harsh conditions, such as mechanized washing operations. For convenience, the 250 through 4000 mL beakers have a double graduated metric scale to indicate their approximate content. All sizes have an extra large marking spot.

Cat. No.	Capacity (mL)	Graduation Range (mL)	Approx. O.D. x Height (mm)	Graduation Interval (mL)	Qty/Pk	Qty/Cs
1003-150	150	20-140	57 x 86	20	12	48
1003-250	250	25-200	68 x 90	25	12	48
1003-400	400	25-325	77 x 110	25	12	48
1003-600	600	50-500	90 x 124	50	6	36
1003-1L	1000	50-1000	108 x 156	50	6	24
1003-2L	2000	200-1800	131 x 180	200	4	8
1003-4L	4000	500-3500	160 x 250	250	1	4
Reference: AS	TM E-960.					

1010 PYREX Brand, Handle



A sturdy, molded glass handle is secured to this beaker by a stainless steel strap which fits into a recess in the beaker wall. Hot liquids can be handled easily and safely.

Cat. No.	Description	Capacity (mL)	Approx. O.D. x Height (mm)	Qty/Pk	Qty/Cs
1010	Complete	3000	155 x 213	1	8
1010-BO	Beaker Only	3000	155 x 213	1	8





1060 PYREX® Brand, Berzelius, Tall Form, with Spout, Graduated

A tall beaker with spout to facilitate pouring. For convenience, these beakers are graduated to indicate their approximate content.

Cat. No.	Capacity (mL)	Grad. Range (mL)	Approx. O.D. x Height (mm)	Grad. Interval (mL)	Qty/Pk	Qty/Cs
1060-100	100	20-80	50 x 79	10	12	48
1060-200	200	25-150	56 x 102	25	12	48
1060-300	300	25-250	64 x 118	25	12	48
1060-400	400	25-325	69 x 127	25	6	36
1060-500	500	50-450	75 x 136	50	6	30
1060-600	600	50-550	79 x 152	50	6	24
1060-1L	1000	50-950	89 x 187	50	6	18

For beaker cover, See No. 9985. Reference: ASTM E-960.

11000 VYCOR® Brand, Griffin, Low Form, Ungraduated

Beaker, with spout, made of Code No. 7913 glass (96% silica), which has high thermal and chemical resistance and is stable with acids, mild alkalies, water and steam, similar to fused quartz. It can be used at much higher temperatures (1200°C) than Cat. No. 7740 borosilicate glass and can withstand more thermal shock.

Cat. No.	Capacity (mL)	Approx. O.D. x Height (mm)	Qty/Pk	Qty/Cs
11000-250	250	69 x 88	_	8
11000-400	400	77 x 107	1	6

6480 PYREX Brand, Beaker, Double Spout, Double Scale

Graduated in both fluid ounces and milliliters. The graduations are approximate only. These blown graduates, of substantial weight for greater mechanical strength, are ideal for measuring hot solutions. (Because of their heavy walls, they should not be subjected to direct contact with the heat source.)

Cat. No.	Capacity (mL)	Fl. Oz.	Approx. O.D. x Height (mm)	Grad. Interval (mL)	Qty/Pk	Qty/Cs
6480-125	125	4	56 x 102	5	1	12
6480-250	250	8	64 x 130	10	1	12
6480-500	500	16	78 x 172	25	1	12
6480-1L	1000	32	102 x 190	50	1	6
6480-2L	2000	64	117 x 265	50	1	6

BOTTLES

1220 PYREX Brand, Aspirator, Outlet for Tubing

A range of bottles featuring a tubular sidearm outlet to facilitate attachment of flexible tubing. Useful as a delivery/storage container for solutions.

Cat. No.	Capacity (mL)	Rubber Stopper No.	Approx. O.D. of Outlet (mm)	Approx. Diam. x Height (mm)	Qty/Pk	Qty/Cs
1220-250	250	2	10	70 x 132	6	18
1220-500	500	4	10	86 x 164	6	12
1220-1L	1000	6	10	107 x 200	1	6
1220-2L	2000	6	15	133 x 250	1	6
1220-4L	4000	10	13	165x 298	1	4
1220-2X	9500	12	13	187 x 476	_	1
1220-3X	13250	12	13	238 x 445	_	1
1220-5	19000	12	13	292 x 508	_	1









61220 PYREXPLUS® Brand, Aspirator, Protective Coating,* Outlet for Tubing

Bottle has a protective PVC coating for longer product life and safety. Protective coating helps prevent glass from shattering and reduces spills. Autoclavable (121°C) and resistant to thermal shock. Bottle features a tubular sidearm outlet for attachment of flexible tubing. The tubulation is not coated to allow easy connection of standard size tubing.

Cat. No.	Capacity (mL)	Rubber Stopper No.	Approx. O.D. of Outlet (mm)	Approx. Diam. x Height (mm)	Qty/Pk	Qty/Cs
61220-250	250	2	10	70 x 132	_	6
61220-500	500	4	10	86 x 164	_	6
61220-1L	1000	6	10	107 x 200	1	4
61220-2L	2000	6	12.5	133 x 250	1	4
61220-4L	4000	10	12.5	165 x 298	_	1
61220-3X	13250	12	12.5	238 x 445	_	1

Do not place over direct heat or flame. Do not heat above 121°C moist heat or 110°; dry heat. *Covered by U.S. Patent #4940613.

Covered by U.S. Patent #4940015.

1260 PYREX[®] Brand, Centrifuge, Heavy Wall

For use where relatively small amounts of solids are involved. These bottles have a small bottom area, which permits concentration of sediment for decanting operations. Due to the heavy wall, the actual capacity is approximately 85% of the capacity listed.

Cat. No.	Capacity (mL)	Rubber Stopper No.	Approx. Diam. x Height (mm)	Qty/Pk	Qty/Cs
1260-250	250	6	60 x 143	_	12
1260-500	500	6	73 x 175	1	6

The 250 mL fits IEC #384, the 500 mL fits IEC #353.

1261 PYREX Brand, Centrifuge, Heavy Wall, Screw Cap

Particularly useful in handling sputum specimens. This bottle enables digestion, shaking, neutralizing and centrifuging to be performed in one container. The tight-fitting polypropylene screw cap with Teflon[®] liner reduces the possibility of aerosol escape.

Cat. No.	Capacity (mL)	Approx. Diam. x Height (mm)	G.P.I. Thread Finish	Qty/Pk	Qty/Cs
1261-200	200	60 x 141	38 x 400	1	12
1261-CO	_	Cap Only, White	38 x 400	-	1





1285 PYREX Brand, Blake Culture, Rectangular

This bottle is convenient for growing mass cultures. Made with tool-finished neck for increased strength and uniform stopper fit. Will withstand repeated sterilization (wet or dry).

Cat. No.	Capacity (mL)	Rubber Stopper No.	Approx. Cross Section (mm)	Approx. Height (mm)	Qty/Cs
1285-1L	1000	6	64 x 95	271	1

1290 PYREX Brand, Roux Culture, Offset Neck

This bottle is designed so that when laid flat, it will hold approximately one-half of the stated capacity of solution. Offset neck is tool-finished for increased strength and uniform stopper fit. It is useful for growing mass cultures and single or monolayer cultures. Will withstand repeated sterilization (wet or dry). Bottle stacks for easy storage.

Cat. No.	Capacity (mL)	Approx. Cross Section (mm)	Approx. Height (mm)	Qty/Cs
1290-1L	1000	57 x 122	269	18

















These rectangular bottles are designed for general tissue culture work or preparation of diphtheria toxin. Offset tooled neck has increased strength and uniform stopper fit. Will withstand repeated sterilization (wet or dry). Designed by Dr. Olga R. Povitsky.

Cat. No.	Capacity (mL)	Rubber Stopper No.	Approx. Cross Section (mm)	Approx. Height (mm)	Qty/Cs
1295-2L	2000	6	89 x 114	327	1
1295-5L	5000	10	114 x 152	467	4

1340 PYREX Brand, Dropping, Bulb and Pipet, Glass Stopper

Recommended for use where preventing contamination by solubility or pH change is important. Stopper is not covered by \$ specifications, but ground to an interchangeable 1:10 taper. Pipet capacities are .25, .5, and 1.0 mL respectively.

Cat. No.	Description	Capacity (mL)	Approx. Diam. x Height w Stopper (mm)	Qty/Cs
1340-30	Complete	30	35 x 110	12
1340-125	Complete	125	55 x 150	12
1340-30PO	Pipet w/Bulb Only	.25	_	1
1340-60PO	Pipet w/Bulb Only	.5	_	1
1340-125PO	Pipet w/Bulb Only	1.0	_	1
D C ACTIND	201			

Reference: ASTM D-281.

1350 PYREX Brand, Hypering, Graduated

Graduated in 25 mL approximate divisions which can be read from the top or bottom.

Cat. No.	Capacity (mL)	Rubber Stopper No.	Approx. Dia. x Height (mm)	Qty/Cs
1350-2L	2000	10	119 x 296	1

1367 CORNING® Brand, Milk Dilution, Screw Cap

Narrow mouth bottle for general storage of solutions and tissue culture work. Phenolic cap with rubber liner will withstand sterilization (wet at 121°C). Meets the requirements for milk dilution bottles stated in the *Standard Methods for the Examination of Dairy Products*, published by the American Public Health Association.

Cat. No.	Capacity (mL)	Approx. Cross Section (mm)	Approx. Height (mm)	Qty/Pk	Qty/Cs
1367-160	160	44 x 44	150	12	48
F 1	C . N. 0000 30	. O DI NI 20 400			

For cap only, see Cat. No. 9999-28 size G.P.I. No. 28-400.

1368 CORNING Brand, Milk Dilution, Wide Mouth, Screw Cap

Wide mouth bottle (approximately 28 mm opening) to facilitate addition of dry solids or liquids. Phenolic cap with rubber liner will withstand sterilization (wet at 121°C). Meets the requirements for milk dilution bottles stated in the *Standard Methods for the Examination of Dairy Products*," published by the American Public Health Association.

Cat. No.	Capacity (mL)	Approx. Cross Section (mm)	Approx. Height (mm)	Qty/Pk	Qty/Cs
1368-160	160	44 x 44	150	12	48
		size G.P.I. No. 40-400.	150	12	-

1372 CORNING Brand, Milk Dilution, Screw Cap, Graduated

Narrow mouth bottle with a cut-line graduation mark at 99 \pm 1 mL. Phenolic cap with rubber liner will withstand sterilization (wet at 121°C). Meets the requirements for milk dilution bottles stated in the *Standard Methods for the Examination of Dairy Products*, published by the American Public Health Association.

Cat. No.	Capacity (mL)	Approx. Cross Section (mm)	Approx. Height (mm)	Qty/Pk	Qty/Cs
1372-160	160	44 x 44	150	12	48

For cap only, See No. 9999-28, G.P.I. No. 28-400.



1373 CORNING® Brand, Milk Dilution, Wide Mouth, Screw Cap, Graduated

Wide mouth bottle for easy measuring or filling. With cut-line graduation mark at 99 ±1 mL. Phenolic cap with rubber liner will withstand sterilization (wet at 121°C).

Cat. No.	Capacity (mL)	Approx. Cross Section (mm)	Approx. Height (mm)	Qty/Pk	Qty/Cs
1373-160	160	44 x 44	150	12	48
For cap only, see	Cat. No. 9999-40, G.I	P.I. No. 40-400.			

пy,

1395 PYREX[®] Brand, Media, Storage, Screw Cap







Heavy duty bottle which can be used for storage as well as mixing and sampling. Includes linerless, one-piece autoclavable polypropylene plug seal cap with drip free pouring rings. Optional red PBT caps and red ETFE pouring rings are available for dry heat sterilization (180°C). Glass bead indicates full capacity line on 100 mL through 2 liter size. Bottles have permanent white enamel graduations and marking spots. Color-coded polypropylene caps in a choice of orange, green, purple, red, and light gray are available.

Cat. No.	Description	Capacity (mL)	Thread Finish	Approx. Diameter x Height (mm)	Grad. Range (mL)	Grad. Interval (mL)	Qty/ Cs
1395-25	Storage Bottle	25	GL25	36.5 x 70	10-25	5	10
1395-50	Storage Bottle	50	GL32	46 x 88	20-50	10	10
1395-100	Storage Bottle	100	GL45	56 x 100	40-80	20	10
1395-250	Storage Bottle	250	GL45	70 x 138	50-200	50	10
1395-500	Storage Bottle	500	GL45	86 x 176	100-400	100	10
1395-1L	Storage Bottle	1000	GL45	101 x 225	100-900	100	10
1395-2L	Storage Bottle	2000	GL45	136 x 262	400-1800	200	10
1395-5L	Storage Bottle	5000	GL45	186 x 335	500-4500	500	1
1395-10L	Storage Bottle	10000	GL45	234 x 410	2000-9000	1000	1
1395-32LTC	Orange Cap	_	GL32	_	_	_	20
1395-32LTR	Clear Ring	_	GL32	_	_	_	50
1395-32HTC	Red Cap, High Temp	_	GL32	_	_	_	10

PYREX Brand, Storage Bottle Screw Caps

Cat. No.	Description	Thread Finish	Qty/Cs
1395-45LTC	Orange Cap	GL45	20
1395-45LTR	Clear Ring	GL45	50
1395-45HTR	Red Ring, High Temp	GL45	50
1395-45LTC1	Purple Cap	GL45	20
1395-45LTC2	Light Gray Cap	GL45	20
1395-45LTC3	Green Cap	GL45	20
1395-45LTMC	Gray Membrane Cap	GL45	10
1395-25HTSC	Cap, Open Top, PBT, High Temp	GL25	10
1395-32HTSC	Cap, Open Top, PBT, High Temp	GL32	10
1395-45HTSC	Cap, Open Top, PBT, High Temp	GL45	10
1395-25SS	Septa, Silicone	GL25	10
1395-32SS	Septa, Silicone	GL32	10
1395-45SS	Septa, Silicone	GL45	10
1395-25TS	Septa, PTFE Faced Silicone	GL25	10
1395-32TS	Septa, PTFE Faced Silicone	GL32	10
1395-45TS	Septa, PTFE Faced Silicone	GL45	10
1397-80LTC	Orange Wide Mouth Cap	GLS80	20

Caution: Bottles larger than 2L should NOT be used with bottle top filter units, or in other applications involving vacuum pressure, breakage. A pouring ring is not included on 25 mL size. A vented cap is NOT recommended for use on the 5L and 10L 1395 bottle.



51395 PYREX® Brand, Low Actinic Bottle, Media, Storage, Graduated, Screw Cap

Heavy duty bottle of low actinic glass for use when storing/transporting light sensitive materials. Includes a linerless, one-piece, autoclavable, orange polypropylene, plug-seal cap with drip-free pouring rings. Glass bead indicates full capacity line. Permanent white enamel graduations and marking spots. Thread size: GL45. Neck I.D.: 29 mm I.D.

Cat. No.	Capacity (mL)	Diameter x Height (mm)	Approx. Grad. Range (mL)	Grad. Interval (mL)	Qty/Cs
51395-100	100	56 x 100	40-80	20	4
51395-250	250	70 x 138	50-200	50	4
51395-500	500	86 x 176	100-400	100	4
51395-1L	1000	101 x 225	100-900	100	4
51395-2L	2000	136 x 262	400-1800	200	10
51395-5L	5000	186 x 335	500-4500	500	1
51395-10L	10000	234 x 410	2000-9000	1000	1
P 1					

Replacement caps and pouring rings are available under Cat. No. 1395 series.

1396 PYREX Brand, Media Storage, Screw Cap, Graduated, Square

Manufactured from PYREX borosilicate glass for chemical and thermal resistance. Square bottles are easier to handle, require less space (13-20%) on the shelf or in the autoclave and are ideal for mixing, sampling and storage. Features include white enamel graduations, large marking spot and a glass ridge molded into the bottle to indicate full capacity. Includes linerless, one-piece, autoclavable, orange, polypropylene plug seal cap with drip-free pouring ring. A wide range of optional caps are available under the catalog series 1395.

Approx.

Cat. No.	Description	Cap. (mL)	Thread Finish	Dimensions Width x Hgt. (mm)	Grad. Range (mL)	Grad. Interval (mL)	Qty/ Cs
1396-100*	Square Storage Bottle	100	GL32	50 x 105	40-80	20	10
1396-250*	Square Storage Bottle	250	GL45	64 x 138	50-200	50	10
1396-500*	Square Storage Bottle	500	GL45	78 x 176	100-400	100	10
1396-1L*	Square Storage Bottle	1000	GL45	94 x 217	100-900	100	10
1395-25HT	Cap, Open Top, PBT, High Temp	_	GL25	_	_	_	10
1395-32HT	Cap, Open Top, PBT, High Temp	-	GL32	_	_	_	10
1395-45HT	Cap, Open Top, PBT, High Temp	_	GL45	_	_	_	10
1395-25SS	Septa, Silicone	_	GL25	—	_	_	10
1395-32SS	Septa, Silicone	_	GL32	_	_	_	10
1395-45SS	Septa, Silicone	-	GL45	_	_	_	10
1395-25TS	Septa, PTFE Faced Silicone	_	GL25	_	_	_	10
1395-32TS	Septa, PTFE Faced Silicone	_	GL32	_	_	_	10
1395-45TS	Septa, PTFE Faced Silicone	_	GL45	_	_	_	10

*Do NOT have caps tightened immediately after autoclaving as the vacuum resulting from cooling can cause breakage. Not applicable for vacuum use.

1397 PYREX Brand, Round Wide Mouth Media Storage Bottles with GLS 80 Screw Cap

These PYREX wide mouth bottles are designed for heavy duty storage as well as mixing and sampling. The extra-wide mouth (69 mm inner diameter) gives easier access for pouring and removing pastes, powders and larger items. They include a linerless, one-piece autoclavable orange polypropylene plug seal GLS80-threaded cap with a drip-free pouring ring. The neck opening is 5 times larger than on GL45-threaded bottles and is much easier to add or remove powders and to clean.

Cat. No.	Capacity (mL)	Thread Size	Approx. Diameter x Height (mm)	Grad. Range (mL)	Grad. Interval (mL)	Qty/ Cs
1397-500	500	GLS80	101 x 148	100-500	100	10
1397-1L	1000	GLS80	101 x 218	100-1000	100	10
1397-2L	2000	GLS80	136 x 248	400-2000	200	10







1400 PYREX® Brand, Roller Bottle with 38 mm Screw Cap

Manufactured from borosilicate glass for optical clarity and mechanical strength. Can withstand repeated wet or dry sterilization. Supplied with 38 mm deep skirted rubber-lined phenolic screw cap.

Cat. No.	Description	Cell Growth Area (cm ²)	Dimensions O.D. x Height (mm)	Qty/Cs
1400-285	Roller Bottle	840	110 x 285	2
1400-440	Roller Bottle	1170	110 x 440	2
1400-490	Roller Bottle	1330	110 x 490	2
1400-570	Roller Bottle	1585	110 x 570	2
1400-CAP	Cap, Phenolic G.P.I. 38-430	_	_	1

1450 PYREX Brand, Roller Bottle with 51 mm Screw Cap

Manufactured from borosilicate glass for optical clarity and mechnical strength. Can withstand repeated wet or dry sterilization. Wide mouth simplifies cell harvesting. Supplied with phenolic, rubber-lined cap.

Cat. No.	Description	Cell Growth Area (cm ²)	Dimensions O.D. x Height (mm)	Qty/Cs
1450-270	Roller Bottle	670	110 x 270	2
1450-475	Roller Bottle	1330	110 x 475	2
1450-570	Roller Bottle	1585	110 x 570	2
1450-CAP	Cap, Phenolic G.P.I. 51-400	_	_	1

1500 PYREX Brand, Reagent, Narrow Mouth, PYREX \$ Stopper

With neck ground and furnished with **\$** stopper.

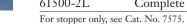
Cat. No.	Description	Capacity (mL)	\$ Stopper No.	Approx. Diam. x Height (mm)	Qty/Pk	Qty/Cs
1500-125	Complete	125	19	55 x 136	6	48
1500-250	Complete	250	19	70 x 160	1	36
1500-500	Complete	500	24	86 x 198	1	24
1500-1L	Complete	1000	29	107 x 235	1	24
1500-2L	Complete	2000	29	133 x 282	1	6

For stopper only, see Cat. No. 7575.

61500 PYREXPLUS[®] Brand, Reagent, Narrow Mouth, Protective Coating* PYREX § Stopper

Features a protective PVC coating for longer product life and safety. Protective coating helps prevent glass from shattering and reduces spills. Autoclavable (121°C) and resistant to thermal shock. Bottle has a ground neck with a \$ stopper.

Cat. No.	Description	Capacity (mL)	\$ Stopper No.	Approx. Diam. x Height (mm)	Qty/Pk	Qty/Cs
61500-125	Complete	125	19	55 x 136	6	12
61500-250	Complete	250	19	70 x 160	1	6
61500-500	Complete	500	24	86 x 198	1	6
61500-1L	Complete	1000	29	107 x 235	1	6
61500-2L	Complete	2000	29	133 x 282	-	1



Do not place over direct heat or flame. Do not heat above 121°C moist heat or 110°C dry heat.

Not recommended for dry heat sterilization. Will melt.

*Covered by U.S. Patent #4940613.











1580 PYREX® Brand, Reagent, Wide Mouth, Stopper

This wide mouth bottle is supplied with an improved stopper. Meets A.P.H.A. requirements for a water sample bottle. Not covered by $\mathbf{\overline{s}}$ specifications, but stopper is ground to an interchangeable 1:10 taper approximately 12.7 mm ($\frac{1}{2}$ ") in length.

Cat. No.	Description	Capacity (mL)	Stopper No.	Approx. Dia. x Height (mm)	Qty/Pk	Qty/Cs
1580-125	Complete	125	29	57 x 142	12	24

1585 PYREX Brand, Serum

Designed especially for handling and storing sterile culture media and sera where stability of the glass is of prime importance. Also suitable for storing distilled water and standard solutions. Will withstand hot air (dry) or steam (wet) sterilization. Necks are tooled to increase mechanical strength and for uniform stopper fit.

Cat. No.	Capacity (mL)	Rubber Stopper No.	Approx. Diam. x Height (mm)	Qty/Cs
1585-4L	4000	8	165 x 278	8
1585-9L	9000	8	203 x 408	4

1595 PYREX Brand, Solution

These bottles are designed for storage of solutions and are ideal for media preparation. The 9.5 liter (2¹/₂ gallon) and 13.25 liter (3¹/₂ gallon) sizes are in a conventional bottle shape. The 19 liter (5 gallon) and 45.5 liter (12 gallon) sizes are similar in design to a carboy. The 19 liter size is weight controlled to 15 lbs. maximum for ease of handling. The necks are tooled to increase mechanical strength and for uniform stopper fit.

Cat. No.	Capacity (mL)	Rubber Stopper No.	Approx. Diam. x Height (mm)	Qty/Cs
1595-2X	9500	12	187 x 470	4
1595-3X	13250	12	238 x 445	4
1595-5	19000	12	292 x 508	1
1595-12	45500	12	406 x 584	1

51595 PYREX Brand, Solution Bottle, Low Actinic



These bottles are designed for storage of solutions and are ideal for media preparation. They are made from low actinic glass to protect light sensitive materials. The 9.5 liter (2.5 gallon) and the 13.25 liter (3.5 gallon) sizes are in a conventional bottle shape. The 19.5 liter (5 gallon) and 45.5 liter (12 gallon) sizes are similar in design to a carboy. The 19.5 liter size is weight controlled to 15 pounds maximum for ease of handling. The necks are tooled to increase mechanical strength and for uniform stopper fit.

Cat No.	Capacity (mL)	Rubber Stopper No.	Approx. Dia. x Height (mm)	Qty/Cs
51595-12	45500	12	406 x 584	1
51595-2X	9500	12	187 x 470	1
51595-3X	13250	12	238 x 445	1
51595-5	19000	12	292 x 508	1





1596 PYREX® Brand, Solution, Graduated, Carboy

With double scale (liters and gallons) black enamel graduations. Graduated in 500 mL increments.

Cat. No.	Capacity (mL)	Rubber Stopper No.	Approx. Diam. x Height (mm)	Qty/Cs
1596-9L	9500	12	187 x 476	4
1596-13L	13250	12	238 x 438	4
1596-19L	19000	12	292 x 508	1

61596 PYREXPLUS® Brand, Solution, Protective Coating,* Graduated, Carboy

Bottle features a protective PVC coating for longer product life and safety. Protective coating helps prevent glass from shattering and reduces spills. Autoclavable (121°C) and resistant to thermal shock. Designed for storage of solutions, ideal for media preparation. The 9L and 13L sizes are in conventional bottle shape. The 19L size is similar in design to a carboy. Necks are tooled to increase mechanical strength and for uniform stopper fit. Graduated in 500 mL increments with black enamel.

Cat. No.	Capacity (mL)	Rubber Stopper No.	Approx. Diam. x Height (mm)	Qty/Pk	Qty/Cs
61596-9L	9500	12	187 x 476	_	1
61596-13L	13250	12	238 x 438	_	1
61596-19L	19000	12	292 x 508	_	1

Do not place over direct heat or flame. Do not heat above 121°C moist heat or 110°C dry heat. *Covered by U.S. Patent #4940613.

1620 PYREX Brand, Hubbard-Carmick, Specific Gravity

Use with viscous fluids, semi-solid bitumens and emulsions.

Cat. No. (mL)	Size	Diam. x Height (mm)	Qty/Cs
1620-25 25 2	24/12	40 x 57	12

1622 PYREX Brand, Gay Lussac Bottle, Specific Gravity

Unadjusted for calibration in the laboratory.

Cat. No.	Capacity (mL)	Approx. Dia. x Height without Stopper	Qty/Cs
1622-2	2	17 x 32	1
1622-5	5	19 x 39	1

61626 PYREXPLUS Brand Bottles, Media, Storage, Screw Cap

Heavy duty bottle which can be used for storage as well as mixing and sampling. A protective PVC coating* helps prevent glass from shattering and reduces spills. Autoclavable (121°C) and resistant to thermal shock. Bottle comes complete with autoclavable, one-piece, green colored, polypropylene plug seal cap with drip-free pouring ring. Glass bead indicates full capacity line. Teal enameled graduations and marking spot. Thread size: GL45. Neck opening: 29 mm I.D.

Cat No	Capacity (mL)	Approx. Diameter x Height (mm)	Grad. Range (mL)	Grad. Interval (mL)	Qty/Cs
61626-100	100	56 x 100	40 - 80	20	4
61626-250	250	70 x 138	50-200	50	4
61626-500	500	86 x 176	100-400	100	4
61626-1L	1000	101 x 225	100-900	100	4
61626-2L	2000	136 x 262	400-1800	200	4

*Covered by U.S. Patent #4940613.







1680 PYREX® Brand, Weighing, Tall, Short Length § Joints

Tall form bottle with a ST joint style opening that accepts a closed bottom, hollow pennyhead style stopper.

Cat. No.	Approx. Capacity (mL)	Approx. Weight (g)	₹ Joint	Approx. O.D. x Length (mm)	Qty/Pk	Qty/Cs
1680-1550	7	9	14/10	15 x 50	6	24
1680-1580	12	13	14/10	15 x 80	_	6
1680-2540	12	18	24/12	25 x 40	6	24
1680-2550	16	21	24/12	25 x 50	6	24
1680-3060	30	30	29/12	30 x 60	6	18
1680-4050	45	52	40/12	40 x 50	6	12
1680-4080	70	67	40/12	40 x 80	6	12
1680-5060	85	78	50/12	50 x 60	_	6

1682 PYREX Brand, Weighing, Low Form, Short Length \$ Joints

Low form bottle with a ST joint style opening that accepts a closed bottom hollow Pennyhead style stopper.

Cat. No.	Approx. Capacity (mL)	Approx. Weight (g)	₹ Joint	Approx. O.D. x Length (mm)	Qty/Pk	Qty/Cs
1682-5030	35	53	50/12	50 x 30	2	6
1682-6030	50	71	60/12	60 x 30	2	6
1682-7033	82	111	71/15	70 x 33	2	6

1684 PYREX Brand, Weighing, PARR, Short Length External § Joints

Joints Designed for use in weighing small samples. The closure style cap fits over the externally ground body.

Cat. No.	Approx. Capacity (mL)	Approx. Weight (g)	₹ Joint	Approx. O.D. x Length (mm)	Qty/Pk	Qty/Cs	
1684-2024	4	12	24/12	20 x 24	6	12	

1686 PYREX Brand, Weighing, Regular, Short Length External \$ Joints

Standard form bottle with a closure that fits over the external ground body.

Cat. No.	Approx. Capacity (mL)	Approx. Weight (g)	\$ Joint	Approx. O.D. x Length (mm)	Qty/Pk	Qty/Cs
1686-2540	12	20	29/12	25 x 40	6	18
1686-2550	16	25	29/12	25 x 50	6	18
1686-3060	30	32	34/12	30 x 60	6	18
1686-4050	45	55	45/12	40 x 50	6	12
1686-4080	70	72	45/12	40 x 60	6	12
1686-40100	92	83	45/12	40 x 100	6	12

1688 PYREX Brand, Weighing, Low Form, Short Length External \$ Joints

Low form bottle like the 1682 bottles but with a closure that fits over the external ground body.

Cat. No.	Approx. Capacity (mL)	Approx. Weight (g)	₹ Joint	Approx. O.D. x Length (mm)	Qty/Pk	Qty/Cs
1688-5030	36	68	55/12	50 x 30	_	2
1688-6030	42	73	60/12	60 x 30	—	2











7732 PYREX® Brand, Bomb, Gum Stability

For the determination of gum stability of gasoline. The cover prevents condensed vapors in bomb stem from contaminating the sample, but does not interfere with free flow of oxygen. Made in accordance with ASTM D-525.

Cat. No.	Description	Approx. O.D. x Height (mm)	Qty/Cs
7732	Complete	50 x 105	1
7732-CO	Cover Only	-	1

7735 PYREX Brand, Ramsbottom, Bulb, Carbon Residue

Used in determining carbon residue in petroleum products.Reference: ASTM D-524.

Cat. No.	Approx. O.D. x Body Length (mm)	Stem O.D. (mm)	Qty/Pk	Qty/Cs	
7735-24	24 x 57	8	12	24	_

GAS WASHING BOTTLES

31750 PYREX Brand, Gas Washing, Side Inlet, Fritted Disc, § Stopper

The side tube on this bottle has a rod sealed to the bottle near the top for extra strength. Tubulation O.D. is 10 mm. The large diameter fritted disc permits the handling of large volumes of gas.

Cat. No.	Description	Capacity (mL) and Porosity			Approx. O.D. x Height (mm)	Qty/Cs	
31750-350C	Complete	350 C	24/40	60	70 x 285	1	_

1760 PYREX Brand, Gas Washing, Tall Form, \$ Stopper

The **\$** stopper incorporates a plain tip tube as the distributor. These bottles have large hexagonal bases for stability. Tubulations are 10 mm O.D.

Cat. No.	Description	Capacity (mL)	§ Stopper Size	Approx. Height (mm)	Qty/Cs
1760-125	Complete	125	29/42	335	1
1760-250	Complete	250	29/42	340	1
1760-500	Complete	500	29/42	390	1

31760 PYREX Brand, Gas Washing, Tall Form, Fritted Disc, \$ Stopper

These bottles have a large hexagonal base for stability. The fritted disc provides greater efficiency and more uniform dispersion of gas bubbles for complete absorption. Tubulation O.D.'s are 8mm.

Cat. No.	Description	Capacity (mL) and Porosity	₹ Stopper Size	Diam. of Disc (mm)	Approx. O.D. x Height (mm)	Qty/Cs
31760-125EC	Complete	125 EC	40/50	20	38 x 300	1
31760-125C	Complete	125 C	40/50	20	38 x 300	1
31760-250EC	Complete	250 EC	40/50	20	51 x 305	1
31760-250C	Complete	250 C	40/50	20	51 x 305	1
31760-500EC	Complete	500 EC	40/50	20	64 x 350	1
31760-500C	Complete	500 C	40/50	20	64 x 350	1
31760-500BO	Bottle Only	500	_	1	_	1
31760-500ECSO	Stopper Only	500 EC	-	1	_	1
31760-500CSO	Stopper Only	500 C	_	1	_	1







31770 PYREX® Brand, Gas Washing, Tall Form, Fritted Cylinder, \$ Stopper

Stopper is equipped with a 12 mm diameter fritted cylinder instead of a disc as the distributor.

Cat. No.	Description	Capacity (mL) and Porosity	\$ Stopper Size	Approx. O.D. x Height (mm)	Qty/Cs
31770-125EC	Complete	125 EC	29/42	38 x 298	1
31770-125C	Complete	125 C	29/42	38 x 298	1
31770-250EC	Complete	250 EC	29/42	51 x 290	1
31770-250C	Complete	250 C	29/42	51 x 290	1
31770-500EC	Complete	500 EC	29/42	63 x 340	1
31770-500C	Complete	500 C	29/42	63 x 340	1







For the absorption of CO₂ in carbon determination. Weight, when filled, is approximately 135 grams. A turn of the interchangeable stopper closes both inlet and outlet tubes.

Cat. No.	Approx. Height (mm)	Inlet/Outlet Tube O.D. (mm)	Qty/Pk	Qty/Cs
1900-165	150	6	1	2

BULBS

(

1980 PYREX Brand, Kjeldahl, Connecting Bulb Type

These bulbs have a curved inner tube sealed to the upper arm.

Cat. No.	Dia. of Bulb (mm)	Approx. Upper Tube Size (mm)	Approx. Lower Tube Size (mm)	Qty/Pk	Qty/Cs
1980-48	48	12	9	4	12
1980-65	65	12	9	4	12



2040 PYREX Brand, Kjeldahl, Connecting, Iowa State Type

A low price trap (patented), designed to replace previously accepted types. A square glass plate, sealed at the corners in the lower part of the cylindrical bulb, acts as an efficient baffle. Comparative tests show this trap to be as efficient as the more expensive type with two bent inner tubes; in addition, this trap drains completely. The large bottom tube facilitates the return of any condensate to the flask.

Cat. No.	Approx. Upper Tube Size (mm)	Approx. Lower Tube Size (mm)	Qty /Pk	Qty/Cs
2040	12	12	2	24

BURETS

2094 PYREX Brand, Colored Scale, Dispensing, Straight Bore Teflon® Stopcock Plug

Used when dispensing large volumes of liquids rapidly and accurately. Made from close tolerance, accurate bore tubing with uniform walls, these burets have a permanently colored scale. Tips are carefully drawn and ground to reduce chipping. Provided with a Teflon stopcock plug to reduce freezing and eliminate lubricant contamination. The smooth micro-finish of the stopcock barrel assures a precision fit and optimum leak-resistant performance.

Cat. No.	Capacity (mL)	Grad. Interval (mL)	Tol. ± (mL)	Approx. O.D. x Height (mm)	Stopcock Bore (mm)	Qty/Cs
2094-250	250	1	2.0	33 x 550	4	1
2094-500	500	5	2.5	41 x 675	4	1
2094-1L	1000	10	5.0	50 x 810	6	1







2103 PYREX® Brand, Colored Scale, Class A, & Teflon Stopcock Plug

The capacity tolerance on these burets is established by ASTM E-287 and they are calibrated in accordance with ASTM E-542. Tips are carefully drawn from accurate bore tubing to insure proper drainage rates. This buret has colored markings, fine, sharp lines and large easy-to-read numbers. The stopcock barrel has a smooth micro-finish to assure leak-resistant performance. Each buret is supplied with a dust cover. All sizes are furnished with a 2 mm bore stopcock plug.

Cat. No.	Capacity (mL)	Grad. Interval (mL)	Tol. ± (mL)	Approx. O.D. x Height (mm)	Qty/Cs
2103-10	10	.05	.02	9 x 560	1
2103-25	25	.10	.03	12 x 560	1
2103-50	50	.10	.05	14 x 750	1
2103-100	100	.20	.10	18 x 752	1

2105 PYREX Brand, Serialized/Certified Class A, Colored Scale Teflon Stopcock Plug

Calibrated to Class A tolerances in accordance with ASTM D-511, E-542, and ASTM E-287. Each buret is individually serialized and supplied with a Certificate of Identification and Capacity, traceable to NIST standards. This buret has colored markings with fine, sharp lines and large easy-to-read numbers. Each buret is supplied with a dust cover. All sizes are furnished with a 2 mm bores stopcock plug.

Cat. No.	Capacity (mL)	Grad. Interval (mL)	Tolerance (± mL)	Approx. O.D. x Height (mm)	Qty/Cs
2105-10	10	.05	.02	9 x 560	1
2105-25	25	.10	.03	12 x 560	1
2105-50	50	.10	.05	14 x 750	1
2105-100	100	.20	.10	18 x 752	1

2110 PYREX Brand, Rotaflo®, Dual Plug, White Enamel Markings, with Rotaflo Stopcock

Buret with automatic zero, Rotaflo dual stopcock. The dual stopcock helps eliminate titration errors.

Cat. No.	Capacity (mL)	Grad. Interval (mL)	Tol. (± mL)	Approx. O.D. x Height (mm)	GP Plug	Qty/Cs
2110-25	25	.10	.06	12 x 560	3	1
2110-50	50	.10	.10	14 x 760	3	1

2111 PYREX Brand, Single Plug, White Enamel Markings with a Rotaflo Stopcock, Automatic Zero

A straight bore buret suitable for use in schools and institutional laboratories, featuring easy-toread, wear resistant white enamel markings and the one piece, greaseless Rotaflo stopcock in a 3 mm bore.

Cat. No.	Capacity (mL)	Grad. Interval (mL)	Tol. (± mL)	Approx. O.D. x Height (mm)	GP Plug	Qty/Cs
2111-25	25	.10	0.06	12 x 575	3	1
2111-50	50	.10	0.10	14 x 765	3	1







2116 PYREX® Brand, Economy Grade, Teflon® Locking Stopcock



An economical buret designed to reduce replacement costs by providing replaceable components. These sturdy, durable burets have tooled tops and bottoms and white enamel graduations. The screw thread locking Teflon stopcock with ground tip is compatible with Cat. No. 2116 existing buret bodies. Simply replace the stopcock assembly to benefit from the improved design. The new replaceable stopcock assembly features a screw thread locking nut and collar which ensures that the stopcock cannot fall out in use. The 2116-GTO replaceable tip has a ground end which provides a better grip and helps prevent the tip from falling out.

Cat. No.	Description	Capacity (mL)	Grad. Interval (mL)	Tol. (± mL)	Approx. O.D. x Height (mm)	Qty/ Pk	Qty/ Cs
2116-25	Complete	25	.10	.06	14 x 450	2	6
2116-50	Complete	50	.10	.10	14 x 740	2	6
2116-25BO	Body Only	25	.10	.06	-	2	6
2116-50BO	Body Only	50	.10	.10	-	2	6
2116-GTO	Tip Only with Ground End (for use with 2116-LSO only)	_	_	_	-	_	12
2116-LSO	Locking Stopcock Only	_	_	_	_	_	1
2116-ТО	Tip Only (for use with 2145-SO only	y) —	_	_	_	_	12

2122A PYREX Brand, Colored Scale, Straight Bore Teflon Stopcock



Burets are suitable for use in school and institutional laboratories not requiring the accuracy of our Class A models. Supplied with a Teflon stopcock plug. The microfinish of the barrel provides a precision fit. The tips are carefully drawn for accuracy to insure proper drainage rate. Each buret is supplied with a dust cover. All sizes furnished with a 2 mm bore stopcock plug. This buret has durable colored markings.

Cat. No.	Description	Capacity (mL)	Grad. Interval (mL)	Tol. (± mL)	Approx. O.D. x Height (mm)	Stopcock	Qty/Cs
2122A-10	Complete	10	.05	.04	9 x 560	2	1
2122A-25	Complete	25	.10	.06	12 x 560	2	1
2122A-50	Complete	50	.10	.10	14 x 750	2	1
2122A-100	Complete	100	.20	.20	18 x 752	2	1

2128 PYREX Brand, Micro, Precision Bore, Funnel Top, Class A, Straight **\$** Stopcock, White Enamel Markings

These burets are designed for precise analytical methods in microchemistry. Precision bore tubing throughout the body assures accuracy between any two points. Funnel top facilitates addition of reagents by pouring, or by suction from below, through a rubber-stoppered tube. Tips are tapered to assure smooth flow. Stopcocks turn freely, yet give positive control and are of 2 mm bore. The capacity tolerance on these burets is established by ASTM E-1189 and are calibrated in accordance with ASTM E-542.

Cat. No.	Capacity (mL)	Grad. Interval (mL)	Tol. (± mL)	Stopcock Bore (mm)	Approx. O.D. x Height (mm)	Qty/Pk	Qty/Cs
2128-5	5	.01	.01	2	7 x 735	1	2
2128-10	10	.02	.02	2	8 x 735	1	2





2130 PYREX® Brand, Precision Bore, Class A, Straight Bore § Stopcock, Colored Markings

Precision bore tubing is used to assure accuracy between any two points. Durable colored graduations are sharply defined and easy to read. Carefully ground **\$** stopcock gives precise control. Each buret is supplied with a dust cover. All sizes furnished with a 2 mm bore stopcock plug. The capacity tolerance on these burets is established by ASTM E-287 and they are calibrated in accordance with ASTM E542.

Cat. No.	Capacity (mL)	Grad. Interval (mL)	Tol. (± mL)	Approx. O.D. x Height (mm)	Stopcock Bore (mm)	Qty/Cs
2130-10	10	.05	.02	9 x 565	2	1
2130-25	25	.10	.03	12 x 565	2	1
2130-50	50	.10	.05	14 x 755	2	1
2130-100	100	.20	.10	18 x 755	2	1

2135 PYREX Brand, Serialized/Certified, Class A, Precision Bore, Straight \$ Stopcock

Precision bore tubing is used to assure accuracy between any two points. Manufactured to Class A tolerances in accordance with ASTM E-542 and ASTM E-287. Each buret is individually serialized and supplied with a Certificate of Identification and Capacity, traceable to NIST standards. Durable white graduations are sharply defined and easy to read. Carefully ground **\$** stopcock gives precise control Each buret is supplied with a dust cover. All sizes furnished with a 2 mm bore stopcock plug.

Cat. No.	Capacity (mL)	Grad. Interval (mL)	Tol. (± mL)	Approx. O.D. x Height (mm)	Stopcock Bore (mm)	Qty/Cs
2135-10	10	.05	.02	9 x 560	2	1
2135-25	25	.10	.03	12 x 560	2	1
2135-50	50	.10	.05	14 x 750	2	1
2135-100	100	.20	.10	18 x 752	2	1

COLUMNS

2142 Disposable Cleanup/Drying Chromatography Columns

These disposable PYREX[®] glass columns can be used for alumina, silica gel, or Florisil[®] cleanup of sample extracts, or for sodium sulfate drying of samples. Being disposable, there is less chance of sample cross-contamination and there is no wasted time or added costs associated with cleaning reusable columns.

Cat. No.	Description	Size (mL)	O.D. x I.D. x Height (mm)	Qty/Cs
2142-10	Column, Disposable Cleanup/Drying	10	10.9 x 8.6 x 290	200
2142-25	Column, Disposable Cleanup/Drying	25	15.8 x 14.0 x 297	100
2142-50	Column, Disposable Cleanup/Drying	50	18.0 x 16.2 x 300	50

2146 PYREX Brand, Chromatographic Column with Reservoir, Teflon[®] Stopcock

Reservoir at top with \$ 2 mm bore Teflon[®] plug.

Cat. No.	Description	Reservoir Capacity (mL)	Approx. Column O.D. x Height (mm)	Qty/Cs
2146-10	Column	200	13 x 250	1
2146-14	Column	250	17 x 250	1
2146-19	Column	250	22 x 300	1
2146-22	Column	300	25 x 350	1
2146-29	Column	500	32 x 400	1







2147 PYREX® Brand, Flash Chromatography Flow Controller

Standard controller consists of a bottom joint \$ 35/20 and a top valve 0-4 mm.

Cat. No.	Description	Approx. Height (mm)	Qty/Cs
2147-FC	Flow Controller	85	1

2148 PYREX Brand, Flash Chromatography Reservoir

Reservoir can be used between column and flow controller. Top socket joint and bottom ball joint are \$35/20.

Cat. No.	Description	Capacity (mL)	Approx. O.D. x Height (mm)	Qty/Cs
2148-250	Reservoir	250	81 x 171	1
2148-500	Reservoir	500	98 x 188	1
2148-1L	Reservoir	1000	130 x 210	1

2149 PYREX Brand, Flash Chromatography Column

Column is ideal for use when quick separations in absorption chromatography applications are desired. A typical unit consists of a column with 2 mm bore Teflon stopcock, a reservoir, Cat. No. 2148, with a 0-4 mm Teflon® valve.

Cat. No.	Description	Column O.D. x Length (mm)	Qty/Cs
2149-13	Column	13 x 450	1
2149-22	Column	22 x 450	1
2149-45	Column	45 x 450	1
2149-54	Column	54 x 450	1

2153 PYREX Brand, Chromatographic Reagent Atomizer

For use in spraying reagents in thin layer chromatography. With full length \$ 24/40 joint between reservoir and spraying device.

Cat. No.	Description	Capacity (mL)	Approx. Height (mm)	Qty/Cs
2153-125	Atomizer	125	188	1
2153-250	Atomizer	250	208	1

CONCENTRATORS

2157 PYREX Brand, Kuderna-Danish Concentrator Apparatus, Without Hooks, § Joints

A Kuderna Danish Concentrator supplied with Keck clamps instead of spring hooks. The complete apparatus consists of a 3-Ball Snyder column (with 24/40 joints), a flask (with \$ 24/40 top and \$ 19/22 lower joint), and a graduated tube (with \$ 19/22 joints). All columns have venting dimples. The 250 mL and 500 mL completes include a 10 mL tube. The 1000 mL complete has a 25 mL tube.

Size Joint Size Qty/Pk Qty 22 24/40 - 1 22 24/40 - 1	7 /Cs
	1
22 24/40 - 1	
	L
22 24/40 1 4	1
22 24/40 1 4	4
22 24/40 1 4	1
19/22 1 6	6
19/22 1 6	5
19/22 1 6	5
2	$\begin{array}{c ccccccccccccccccccccccccccccccccccc$

*2157-50, 2157-500: The completes include 1 each blue and green Keck clamps. ** 2157-10TO, 2157-15TO, 2157-25TO Graduations: 0-2 mL in .1 mL increments. 3 mL to capacity on in 1.0 mL increments. Note: For Synder column only, see Cat. No. 2158-CO.













2157-100T/TJ PYREX® Brand, Concentrator Tube, 100 mL

The innovative PYREX brand concentrator tube combines the concepts of a Kuderna-Danish flask and tube into one piece of glass apparatus. Designed for use with the PYREX Accelerated One-Step extractor/concentrator, it comes in both jacketed and unjacketed versions. The 100 mL capacity permits sufficient solvent capacity for the full extraction process. The jacketed version permits circulation of hot water through the jacket to boil the solvent during extraction/concentration. The bottom portion of the tube is never heated, so the sample won't boil dry. The unjacketed version can be placed in a hot water bath for solvent heating. Threaded tubulations are 8 mm. I.D.

Cat. No.	Description	Capacity (mL)	Qty/Cs
2157-100T	Concentrator Tube, plain	100	1
2157-100TJ	Concentrator Tube, jacketed	100	1
2158-CW	Hardware Asst. for tubes with threaded tubulations (6 connectors and 12 washers)	_	6

*Supplied with 2 connectors, 2 washers, and 1 Keck clamp.

2157-NT PYREX Brand, Kuderna-Danish, Insulated Tip Concentrator Tubes, Without Hooks, § Joints

Tubes without spring hooks. Insulated tip K-D tubes have an air jacket around the tip. Less heat applied to the tip due to this insulation reduces the chance that the sample will boil to dryness. Compatible with all standard Kuderna-Danish apparatus.

Cat. No.	Capacity (mL)	O.D. x Height (mm)	§ Joint Size	Qty/Cs
2157-10NT	10	22 x 120	19/22	1
2157-15NT	15	22 x 140	19/22	1
2157-25NT	25	22 x 180	19/22	1

2158 PYREX Brand, Kuderna-Danish Concentrator Apparatus, § Joints

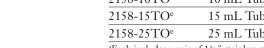
The complete apparatus consists of a 3-Ball Snyder column (with \$ 24/40 joints), a flask (with \$ 24/40 tops and \$ 19/22 lower joint) and a graduated tube (with \$ 19/22 joints). If further concentration is desired, select a 2-Ball column (2158-2CO) and combine with the KD tube of your choice. The 250 mL and 500 mL completes include a 10 mL tube. The 1000 mL complete includes a 25 mL tube.

Cat. No.	Description	Total Height (mm)	§ Inner Joint Size	§ Outer Joint Size	Length (mm)	Qty/ Pk	Qty/ Cs
2158-250 ^a	250 mL Complete	594	19/22	24/40	_	_	1
2158-500 ^b	500 mL Complete	615	19/22	24/40	_	_	1
2158-1L ^c	1000 mL Complete	720	19/22	24/40	_	_	1
2158-125FO ^d	125 mL Flask Only	_	19/22	24/40	_	1	4
2158-250FO ^c	250 mL Flask Only	220	19/22	24/40	_	1	4
2158-500FO ^b	500 mL Flask Only	_	19/22	24/40	_	_	4
2158-1LFO ^c	1000 mL Flask Only	_	19/22	24/40	_	1	4
2158-2CO	2 Ball Snyder Column	_	19/22	19/22	150	_	1
2158-3CO	3 Ball Snyder Column	_	24/40	24/40	305	_	1
2158-4TO ^e	4 mL Tube Only	_	_	19/22	_	1	6
2158-10TO ^e	10 mL Tube Only	_	_	19/22	_	1	6
2158-15TO ^e	15 mL Tube Only	_	_	19/22	_	1	6
2158-25TO ^e	25 mL Tube Only	_	_	19/22	_	1	6
	r of 1 ³ /8" stainless steel springs.						

Fact includes a pair of 1³/₈" stainless steel springs.
*Each includes a pair of 1³/₈" stainless steel springs.
dEach includes a pair of 1³/₈" stainless steel springs.

eGraduations: 0-2 mL are in 0.1 mL increments. 3 mL to capacity are in 1.0 mL increments.





2158-JTO PYREX® Brand, Kuderna-Danish Concentrator Tube, Jacketed

The innovative PYREX brand jacketed Kuderna-Danish concentrator tube circulates hot water through the jacket to boil the solvent during extraction/concentration. The bottom portion of the tube is never heated, so samples won't boil dry. The concentration automatically stops when the solvent sinks below the jacket. Lab technician time is saved by eliminating the need to watch evaporations closely to avoid boiling dry. With serrated tubulations or screw thread connections for fast set up and tear down.

Cat. No.	Description	Approx. Length (mm)	Capacity (mL)	Qty/Cs
2158-10JTO	Serrated Tubulation	198	10	1
2158-1JTO	Serrated Tubulation	198	1	1

2159 PYREX Brand, Solvent Recovery

The PYREX brand solvent recovery head allows for condensation and collection of solvents while performing concentrations with a Kuderna-Danish concentrator. 96-99% solvent recovery allows for concentrations to be done outside the hood. Unique, simple design allows use with existing condensers and flasks.

Cat. No.	Description	§ Inner Joint Size		Approx. Length (mm)	Qty/Pk	Qty/Cs
2159-24	Solvent Recovery Head	24/40	24/40	150	1	4

CONES

2160 PYREX Brand, Imhoff, Sediment, Sharp Tip

For determination of small amounts of suspended matter in sewage by the Imhoff Sedimentation Method. Graduated from 0 to 1 mL in 0.1 mL divisions, 1 to 10 mL in 0.5 mL and 10 to 40 mL in 1 mL; also marked at 1000 mL.

Cat. No.	Approx. Height (mm)	Approx. Dia. at Top (mm)	Qty/Pk	Qty/Cs
2160-454	435	110	2	4



2180 PYREX Brand, Imhoff, Sediment, Blunt Tip

For use with heavy sediments, where ability to read small volumes is unimportant. Graduated from 0 to 1 mL in 0.1 mL divisions, 1 to 10 mL in 0.5 mL and 10 to 40 mL in 1 mL; also marked at 1000 mL. The blunt tip increases its ruggedness and cleaning ease.

Cat. No.	Approx. Height (mm)	Approx. Dia. at Top (mm)	Qty/Pk	Qty/Cs
2180-439	415	110	2	4

CONDENSERS

2155 PYREX Brand, Distilling, Condenser, Drip Tip, § Joints

This distilling column is simple in design and easy to use. It is useful for a wide range of applications in the lab, particularly in fractionation.

Cat. No.	Approx. Length (mm)	§ Joint Size	Approx. Jacket O.D. x Length (mm)	Tublation O.D. (mm)	Qty/Cs
2155-14	274	14/20	28 x 190	10	1
2155-19	283	19/22	28 x 190	10	1

*This column is also a replacement for organic chemistry kits Cat. Nos. 6949-6949K.

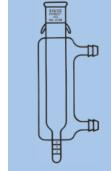
52300 PYREX Brand, Tube, Low Actinic, Drip Tip, § Joint

A simple air condenser, useful for condensation of materials with boiling points above 150°C, with an inner **\$** 24/40 drip tip. Low actinic glass protects light sensitive materials.

Cat. No.	Approx. O.D. x Length (mm)	Inner Inner Joint Size	Qty/Cs
52300-650	13 x 650	24/40	1









23





2340 PYREX® Brand, Liebig, Sealed Inner Tube

A general purpose condenser that can be used for distillation and extraction. Although the condensing area per unit length of the jacket is low, the large capacity water jacket gives efficient cooling. Approximate tubulation O.D. is 10 mm. The adapter end is tooled for uniform stopper fit, accommodating a No. 3 rubber stopper.

Cat. No.	Approx. Jacket O.D. x Length (mm)	Approx. Height (mm)	Qty/Cs
2340-200	41 x 200	345	1

2360 PYREX Brand, Liebig, Drip Tip, Inner § Joint

A general purpose condenser that can be used for distillation, refluxing and extraction operations. With inner \$ joint at the bottom with a drip tip. The tubulation O.D. is approximately 10 mm.

Cat. No.	§ Inner Joint Size	Rubber Stopper No.	Approx Jacket O.D. x Length (mm)	Approx. Height (mm)	Qty/Pk	Qty/Cs
2360-400	24/40	3	41 x 400	545	1	4
2360-500	24/40	3	41 x 500	645	_	1

2400 PYREX Brand, Liebig, Drip Tip, Inner and Outer § Joints

A general purpose condenser that can be used for distillation and extraction. Suitable for use in vacuum distillations. With the outer joint at the top and the inner joint at the bottom with a drip tip. The tubulation O.D. is approximately 10 mm.

Cat. No.	§ Joint Size Inner	 ↓ Joint Size Outer	Approx. Jacket O.D. x Length (mm)	Approx. Height (mm)	Qty/Pk	Qty/Cs
2400-200	19/38	19/38	41 x 200	350	_	1
2400-300	24/40	24/40	41 x 300	450	1	4
2400-400	24/40	24/40	41 x 400	550	1	4
2400-500	24/40	24/40	41 x 500	650	1	4

2401 PYREX Brand, Column, with Indentations, Micro, Drip Tip, § Joints

For use on small assemblies. The tubulation O.D. is 10 mm.

Cat. No.	Approx. Length (mm)	§ Inner Joint Size	§ Outer Joint Size	Approx. Jacket O.D. x Length (mm)	Qty/Cs
2401-14	188	14/20	14/20	23 x 107	1
2401-24	309	24/40	24/40	38 x 185	1

*This condenser is also a replacement part for organic chemistry kits Cat. Nos. 6949-6949K.

2480 PYREX Brand, Allihn, Drip Tip, Inner and Outer \$ Joints

A widely used condenser with greater surface area than the corresponding Liebig type. With the outer \$ joint at the top and the inner joint at the bottom with a drip tip. Suitable for use in vacuum distillations. The tubulations have an O.D. of approximately 10 mm.

Cat. No.	No. of Bulbs	§ Joint Size Inner	₮ Joint Size Outer	Approx. Jacket O.D. x Length (mm)	Approx. Height (mm)	Qty/Pk	Qty/Cs
2480-200	3	19/38	19/38	41 x 200	350	_	1
2480-300	5	24/40	24/40	41 x 300	450	1	6
2480-400	6	24/40	24/40	41 x 400	550	1	6
2480-500	8	24/40	24/40	41 x 500	650	_	1
2480-600	10	29/42	29/42	41 x 600	750	_	1









A simple condenser, of relatively low efficiency, often used to regulate refluxing by adjusting the flow of air or water through it (dephlegmation). The tubulation O.D. is approximately 10 mm.

Cat. No.	Approx. Cat. No. Height (mm)		Approx. Jacket O.D. x Length (mm)	Qty/Cs
2490-24	176	24/40	12 x 86	1
*This condenser i	s also a replacement part for or	manic chamistry kits Ca	t Nos 6040 6040K	

*This condenser is also a replacement part for organic chemistry kits Cat. Nos. 6949-6949K.

2560 PYREX Brand, Graham, Drip Tip, Inner and Outer § Joints

This condenser has a high surface area per unit length of jacket. Primarily used in vacuum distillations. With the outer joint at the top and the inner \$ joint at the bottom with a drip tip. The tubulation O.D. is approximately 10 mm.

Cat. No.	▼ Joint Size Inner	§ Joint Size Outer	Approx. Jacket O.D. x Length (mm)	Approx. Height (mm)	Qty/Pk	Qty/Cs
2560-200	19/38	19/38	41 x 200	350	_	1
2560-300	24/40	24/40	41 x 300	450	1	6
2560-400	24/40	24/40	41 x 400	550	1	4
2560-500	24/40	24/40	41 x 500	650	1	4

2640 PYREX Brand, Friedrichs, Drip Tip, Inner and Outer \$ Joints

The Friedrichs type condenser affords very efficient operation. The helical inner tube fits closely within the jacket. The vapor tube is sealed to the jacket at an angle of 75° and has an outer \$ 24/40 joint.

Cat. No.	Approx. O.D. x Length (mm)	§ Inner Joint Size	§ Outer Joint Size	Qty/Pk	Qty/Cs
2640-350	50 x 325	24/40	24/40	1	4

2700 PYREX Brand, West

This condenser is designed with a heavy-wall outer jacket to provide a sturdy, long-lasting unit, while the inner tube has a thinner wall for efficient heat transfer. The tubulations are on the same side to reduce breakage and the adapter ends are all tooled for No. 3 rubber stopper fit. The tubulation O.D. is approximately 10 mm.

Cat. No.	Approx. Jacket O.D. x Length (mm)	Approx. Height (mm)	Qty/Cs
2700-200	19 x 200	345	1

2705 PYREX Brand, West, Drip Tip, Inner and Outer § Joints

The tubulation O.D. is approximately 10 mm.

Cat. No.	Approx. Jacket O. D. x Length (mm)	§ Joint Size Inner	 ↓ Joint Size Outer	Approx. Length (mm)	Qty/Pk	Qty/Cs
2705-14	18 x 190	14/20	14/20	283	_	1
2705-19*	18 x 190	19/22	19/22	283	2	4

*This condenser is a replacement part for organic chemistry kits, Cat. Nos. 6949-6949K.

2800 PYREX Brand, West, Drip Tip, Inner and Outer § Joint

This condenser is designed with a heavy-wall outer jacket to provide a sturdy, long-lasting unit, while the inner tube has a thinner wall for efficient heat transfer. Tubulations are on the same side to reduce breakage. With the outer \$ joint at the top and the \$ inner joint at the bottom with a drip tip. The tubulation O.D. is approximately 10 mm.

Cat. No.	₮ Inner Joint Size	§ Outer Joint Size	Jacket O.D. x Approx. Length (mm)	Approx. Height (mm)	Qty/Pk	Qty/Cs
2800-300	24/40	24/40	18 x 300	450	1	4











CRUCIBLE AND COVER

12940 VYCOR® Brand, Crucible and Cover

The transparent body and lid are useful in analytical work, particularly where ashing of the sample is required. Lids will be found useful for covering platinum or opaque crucibles. Note: Using covers of dissimilar material can cause spalling.

Cat. No.	Description	Capacity (mL)	Approx. O.D. x Height (mm)	Qty/Pk	Qty/Cs
12940-30CO	Cover Only	NA	54 x 21	1	6
12940-30BO	Bottom Only	30	45 x 40	-	6
12940-50CO	Cover Only	NA	60 x 21	1	6
12940-50BO	Bottom Only	50	50 x 50	-	6

CYLINDERS

2962 PYREX® Brand, Hydrometer Jar

Breakage is minimized by the heavy wall construction. The large hexagonal base, sealed to the cylinder body, increases stability. Meets ASTM specifications D-287 and E-100.

Cat. No.	Capacity (mL)	Approx. O.D. x Height (mm)	Qty/Pk	Qty/Cs
2962-100	100	29 x 254	1	18
2962-250	250	39 x 340	1	18
2962-300	300	39 x 381	1	12
2962-500	500	50 x 390	1	12
2962-1L	1000	64 x 465	1	1

2982 PYREX Brand, Single Metric Scale, PYREX § Stopper, Graduated, TC

Calibrated "to contain." Useful as a mixing cylinder. Each features the PYREX stopper. Graduations are in durable white enamel. See Cat. No. 3002 for the equivalent cylinder supplied with a Corning® test certificate.

Cat. No.	Description	Capacity (mL)	Grad. Interval (mL)	ASTM Tol. (± mL)	Approx. O.D. x Height (mm)	§ Stopper No.	Qty/Pk	Qty/Cs
2982-10	Complete	10	0.1	0.2	13 x 195	9	2	24
2982-25	Complete	25	0.2	0.3	18 x 225	13	1	18
2982-50	Complete	50	1.0	0.5	24 x 255	16	1	12
2982-100	Complete	100	1.0	1.0	29 x 295	16	1	8
2982-250	Complete	250	2.0	2.0	39 x 385	22	1	8
2982-500	Complete	500	5.0	4.0	50 x 445	27	1	6
2982-1L	Complete	1000	10.0	6.0	64 x 520	32	_	1
2982-2L	Complete	2000	20.0	12.0	83 x 590	38	-	1

For stopper only, see Cat. No. 7650.

2983 PYREX Brand, Single Metric Scale, Polyethylene Stopper, Graduated, TC

Calibrated "to contain." Useful as a mixing cylinder. Graduations are in durable white enamel. Stopper made of linear, high density polyethylene, to conform to $\mathbf{\$}$ stopper dimensions. The stopper has a ribbed top to provide a sure grip when inserting or removing.

Cat. No.	Capacity (mL)	Grad. Interval (mL)	ASTM Tol. (± mL)	Approx. O.D. x Height (mm)	Stopper No.	Qty/Cs
2983-50	50	1.0	0.5	24 x 255	16	1
2983-100	100	1.0	1.0	29 x 300	16	1
2983-250	250	2.0	2.0	39 x 390	22	1
2983-500	500	5.0	4.0	50 x 438	27	1
2983-1L	1000	10.0	6.0	64 x 510	32	1
2983-2L	2000	20.0	12.0	83 x 580	38	1

For polyethylene stopper only, see Cat. No. 7624.









2984 PYREX® Brand, Blue Single Metric Scale, Graduated, TC

Calibrated "To Contain." Useful as a mixing cylinder. Graduations are in durable blue enamel. Each features a PYREX stopper. Approx. height does not include stopper.

Cat. No.	Capacity (mL)	Grad. Interval (mL)	Tol. ± (mL)	Approx. O.D. x Height (mm)	Stopper No.	Qty/Pk	Qty/Cs
2984-10	10	0.1	0.2	13 x 175	9	1	24
2984-25	25	0.2	0.34	18 x 202	13	1	18
2984-50	50	1.0	0.5	24 x 230	16	1	12
2984-100	100	1.0	1.0	29 x 270	16	1	8
2984-250	250	2.0	2.0	39 x 360	22	1	8
2984-500	500	5.0	4.0	50 x 410	27	1	6
2984-1L	1000	10.0	6.0	64 x 485	32	_	1
2984-2L	2000	20.0	12.0	83 x 550	38	_	1

For stoppers only, see Cat. No. 7650.

3002 PYREX Brand, Serialized/Certified, Class A, Single Metric Scale, Graduated, TC, § PYREX Stopper

Useful as a mixing cylinder. Calibrated "to contain" in accordance with ASTM E-1272 and ASTM E-542. Each cylinder is individually serialized and supplied with a Corning Certificate of Identification and Capacity, traceable to NIST standards. Each features the PYREX stopper. Graduation markings are in durable white enamel.

Cat. No.	Capacity (mL)	Grad. Interval (mL)	ASTM Tol. (± mL)	Approx. O.D. x Height (mm)	Stopper No.	Qty/Cs
3002-10	10	0.1	.10	13 x 195	9	1
3002-25	25	0.2	.17	18 x 225	13	1
3002-50	50	1.0	.25	24 x 255	16	1
3002-100	100	1.0	.50	29 x 295	16	1
3002-250	250	2.0	1.0	39 x 385	22	1
3002-500	500	5.0	2.0	50 x 445	27	1
3002-1L	1000	10.0	3.0	64 x 520	32	1
3002-2L	2000	20.0	6.0	83 x 550	38	1
~ .		-				

For stopper only, see Cat. No. 7650.

3012 PYREX Brand, Single Metric Scale, Outer § Joint, Graduated, TC

Calibrated "to contain." Equipped with a **\$** 24/40 outer joint, these cylinders are particularly useful as distilling receivers. Graduation markings are in durable white enamel. Supplied without stoppers.

Cat. No.	Capacity (mL)	Grad. Interval (mL)	ASTM Tol. (± mL)	Approx. O.D. x Height (mm)	Qty/Cs
3012-50	50	1.0	0.5	24 x 255	1
3012-100	100	1.0	1.0	29 x 295	1
3012-250	250	2.0	2.0	39 x 380	1







3022 PYREX® Brand, Single Metric Scale, Graduated, TC

Calibrated "to contain," with white enamel graduations. The 100 mL capacity is in accordance with ASTM E-133 and E-1272 and is used in ASTM tests D-86, D-216 and D-447. The 10 mL size has a funnel top. Bumper guards are supplied with 25mL thru 2000 mL sizes inclusive.

Cat. No.	Capacity (mL)	Grad. Interval (mL)	ASTM Tol. (± mL)	Approx. O.D. x Height (mm)	Qty/Pk	Qty/Cs
3022-10	10	0.1	0.2	13 x 178	2	24
3022-25	25	0.2	0.3	18 x 192	1	18
3022-50	50	1.0	0.5	24 x 225	1	18
3022-100	100	1.0	1.0	29 x 254	1	12
3022-250	250	2.0	2.0	39 x 340	1	12
3022-500	500	5.0	4.0	50 x 392	1	8
3022-1L	1000	10.0	6.0	64 x 465	1	1
3022-2L	2000	20.0	12.0	83 x 520	1	1

3023 PYREX Brand, Cylinder, Double Metric Scale, Class A, Graduated, TD

Cylinders are calibrated "to deliver" in accordance with ASTM E-1272 and ASTM E-542. The double scale, numbered up and down, is in durable white enamel. Supplied with shock absorbing polyethylene bumper guards.

Cat. No.	Capacity (mL)	Grad. Interval (mL)	ASTM Tol. (± mL)	Approx. O.D. x Height (mm)	Qty/Pk	Qty/Cs
3023-25	25	.2	.17	18 x 192	1	18
3023-50	50	1.0	.25	24 x 225	1	18
3023-100	100	1.0	.50	29 x 254	1	12
3023-250	250	2.0	1.0	39 x 340	1	12
3023-500	500	5.0	2.0	50 x 390	1	8
3023-1L	1000	10.0	3.0	64 x 465	_	1
3023-2L	2000	20.0	6.0	83 x 520	_	1

3024 PYREX Brand, Single Metric Scale, Graduated, TD

Calibrated "to deliver," with white enamel graduations. Bumper guards are supplied on 25 mL through 4000 mL sizes.

Cat. No.	Capacity (mL)	Grad. Interval (mL)	ASTM Tol. ± (mL)	Approx. O.D. x Height (mm)	Qty/Pk	Qty/Cs
3024-5*	5	0.1	0.1	12 x 117	2	12
3024-10*	10	0.1	0.2	13 x 177	2	24
3024-25	25	0.2	0.3	18 x 192	1	18
3024-50	50	1.0	0.5	24 x 225	1	18
3024-100	100	1.0	1.0	29 x 254	1	12
3024-250	250	2.0	2.0	39 x 340	1	12
3024-500	500	5.0	4.0	50 x 390	1	8
3024-1L	1000	10.0	6.0	64 x 465	1	1
3024-2L	2000	20.0	12.0	83 x 520	1	1
3024-4L	4000	50.0	29.0	110 x 585	_	1
3024-PACK**					Assortm	ent Pack

*Funnel top.

**The assortment pack includes one each of the 10mL, 25mL, 50mL, 100mL and 250mL sizes.







63024 PYREXPLUS® Brand, Single Metric Scale, Protective Coating, Graduated, TD

Cylinder features a protective polymer coating for longer product life and safety. Autoclavable (121°C) and resistant to thermal shock. The cylinder is calibrated "to deliver." Bumper guards not supplied. Covered by U.S. Patent #4940613.

Cat. No.	Capacity (mL)	Grad. Interval (mL)	ASTM Tol. (± mL)	Approx. O.D. x Height (mm)	Qty/Pk	Qty/Cs
63024-100	100	1.0	1.0	29 x 254	1	4
63024-250	250	2.0	2.0	39 x 340	1	4
63024-500	500	5.0	4.0	50 x 390	1	4
63024-1L	1000	10.0	6.0	64 x 460	1	4
63024-2L	2000	20.0	12.0	83 x 520	1	2

3025 PYREX® Brand, Double Metric Scale, Economy, Graduated, TC

Calibrated "to contain." A less costly cylinder, designed for those institutions performing many general laboratory procedures. No bumper guards supplied.

Cat. No.	Capacity (mL)	Gradutation Interval (mL)	Approx. O.D. x Height (mm)	Qty/Pk	Qty/Cs
3025-10	10	0.1	17 x 140	2	24
3025-25	25	0.2	20 x 144	1	18
3025-50	50	1.0	28 x 166	1	18
3025-100	100	1.0	29 x 254	1	12
3025-250	250	2.0	39 x 340	1	12
3025-500	500	5.0	50 x 390	1	8
3025-1L	1000	10.0	64 x 465	1	1
3025-2L	2000	20.0	83 x 520	1	1

3026 PYREX Brand, Cylinder, Double Metric Scale, Class A, Graduated, TD

Cylinders are calibrated "to deliver" in accordance with ASTM E-1272 and ASTM E-542. The double scale, numbered up and down, is in a durable blue enamel. Supplied with shock absorbing polyethylene bumper guards.

Cat. No.	Capacity (mL)	Grad. Interval (mL)	ASTM Tol. (± mL)	Approx. O.D. x Height (mm)	Qty/Pk	Qty/Cs
3026-25	25	.2	.17	18 x 192	1	18
3026-50	50	1.0	.25	24 x 225	1	18
3026-100	100	1.0	.50	28 x 254	1	12
3026-250	250	2.0	1.0	39 x 340	1	12
3026-500	500	5.0	2.0	50 x 390	1	8
3026-1L	1000	10.0	3.0	64 x 465	_	1
3026-2L	2000	20.0	6.0	83 x 520	_	1

3042 PYREX Brand, Lifetime Red[™], Single Metric Scale, Graduated, TC

Calibrated "to contain." The scale and figures are durable white enamel, which stand out clearly against the red color-band on these Lifetime Red cylinders. The 10 mL size has a funnel top. Bumper guards are supplied with 100 mL through 2000 mL inclusive. The 100 mL size is made in accordance with ASTM E-133 and E-1272 and is used in ASTM tests D-86 and D-216.

Cat. No.	Capacity (mL)	Grad. Interval (mL)	ASTM Tol. (± mL)	Approx. O.D. x Height (mm)	Qty/Pk	Qty/Cs
3042-10	10	0.1	0.2	13 x 178	1	24
3042-100	100	1.0	1.0	29 x 254	1	12
3042-500	500	5.0	4.0	50 x 390	1	8
3042-1L	1000	10.0	6.0	64 x 465	1	1
3042-2L	2000	20.0	12.0	83 x 520	1	1

For the same cylinder, but with a built-in glass bumper guard, see Cat. No. 3046.











3044 PYREX® Brand, Lifetime Red, Single Metric Scale, Double Pourout, Graduated, TC

Calibrated "to contain." The scale and figures are durable white enamel which stand out clearly against the red color-band on these Lifetime Red cylinders. The cylinder is a Tuttle type of low form for stability and features a double pourout for convenience.

Cat. No.	Capacity (mL)	Grad. Interval (mL)	Tol. (± mL)	Approx. O.D. x Height (mm)	Qty/Pk	Qty/Cs
3044-50	50	1.0	0.5	29 x 148	1	12
3044-100	100	2.0	1.0	39 x 157	1	12

3046 PYREX Brand, Lifetime Red[™], Single Metric Scale, Graduated, TC

Calibrated "to contain." A reinforced bead of glass near the top helps to reduce breakage, if the cylinder upsets. The 100 mL cylinder is in accordance with ASTM E-133 and E-1272 and is used in ASTM D-86, D-216, and D-447.

Cat. No.	Capacity (mL)	Grad. Interval (mL)	ASTM Tol. (± mL)	Approx. O.D. x Height (mm)	Qty/Pk	Qty/Cs
3046-10	10	0.1	0.2	13 x 179	1	24
3046-25	25	0.2	0.3	18 x 205	1	18
3046-50	50	1.0	0.5	24 x 238	1	18
3046-100	100	1.0	1.0	29 x 267	1	12
3046-250	250	2.0	2.0	39 x 353	1	12

3062 PYREX Brand, Serialized/Certified, Class A, Single Metric Scale, Graduated, TD

Calibrated "to deliver" in accordance with ASTM E-1272 and ASTM E-542. Each cylinder is individually serialized and supplied with a Certificate of Identification and Capacity, traceable to NIST standards. Permanent white graduations are easy to read. Bumper guards are supplied with 25 mL through 2000 mL inclusive. The 10 mL size has a funnel top.

Cat. No.	Capacity (mL)	Grad. Interval (mL)	ASTM Tol. (± mL)	Approx. O.D. x Height (mm)	Pk/Cs	Qty/Cs
3062-10	10	0.1	0.10	13 x 178	1	1
3062-25	25	0.2	0.17	18 x 192	1	1
3062-50	50	1.0	0.25	24 x 225	1	1
3062-100	100	1.0	0.50	29 x 254	1	1
3062-250	250	2.0	1.0	39 x 340	1	1
3062-500	500	5.0	2.0	50 x 390	1	1
3062-1L	1000	10.0	3.0	64 x 465	1	1
3062-2L	2000	20.0	6.0	83 x 520	1	1

3066 PYREX Brand, Bumper Guard

A polyethylene shock absorbing ring designed to reduce breakage of cylinders. For best results, slide the ring toward the top to absorb shock should the cylinder be accidentally upset.

Cat. No. Fits Cylinder Capacity (mL)		Qty/Cs
3066-25	25	1
3066-50	50	1
3066-100	100	1
3066-250	200, 250	1
3066-500	500	1
3066-1L	1000	1
3066-2L	2000	1





CLONING CYLINDERS

3166 PYREX® Brand, Cloning Cylinder

Clone a single cell or group of cells by surrounding them with this glass cylinder. Dip the end of the cylinder into a sterile silicone grease before pressing to the bottom of a culture flask to create an isolated well.

Cat. No.	Description	Dimensions O.D. x Height (mm)	Qty/Cs
3166-6	Cloning Cylinder	6 x 8	125
3166-8	Cloning Cylinder	8 x 8	125
3166-10	Cloning Cylinder	10 x 10	125

3167 PYREX Brand, Disinfectant Testing Cylinder

These cylinders are designed for use in the Disinfectant Testing Procedure as described in the 1992 J.A.O.A.C. Hard Surface Carrier Test for Efficacy Testing of Disinfectants: Collaborative Study. Tubes are glazed on both ends.

Cat. No.	Description	Dimensions O.D. x Height (mm)	Qty/Cs
3167-8	Disinfectant Testing Cylinder	8 x 8	125
3167-10	Disinfectant Testing Cylinder	8 x 10	125

DESICCATORS

3078 PYREX Brand, Small Size, Knob Top

Designed for general analytical work. The large sturdy knob makes the cover easy to handle. Approximate bowl volume is 2200 mL. Not for vacuum applications.

Cat. No.	Description	Approx. I.D. of Ground Flange (mm)	Approx. Total Height (mm)	Approx. Chamber Depth (mm)	Recom. Plate Diam. (mm)	Qty/Cs
3078-160	Complete	160	255	100	140	1
3078-160CO	Cover Only	160	95	-	_	1
3078-160LO	Lower Only	160	160	100	140	1

Warning: Do not heat or subject to pressure.

3080 PYREX Brand, Large Size, Knob Top

Approximate bowl volume is 3800 mL on the 200 mm size and 7500 mL on the 250 mm size. Not for vacuum applications.

Cat. No.	Description	Approx. I.D. of Ground Flange (mm)	Approx. Total Height (mm)	Approx. Chamber Depth (mm)	Recom. Plate Diam. (mm)	Qty/Cs
3080-200	Complete	200	315	125	190	1
3080-250	Complete	250	325	130	230	1
3080-200CO	Cover Only	200	112	_	_	1
3080-250CO	Cover Only	250	117	_	_	1
3080-200LO	Lower Only	200	202	125	190	1
3080-250LO	Lower Only	250	210	130	230	1

Warning: Do not heat or subject to pressure.

3100 PYREX Brand, Large Size, Opening for a No. 8 Rubber Stopper

Approximate bowl volumes 3800 mL and 7500 mL respectively. Rated 1-atmosphere vacuum.

Cat. No.	Description	Approx. I.D. of Ground Flange (mm)	Approx. Total Height (mm)	Approx. Chamber Depth (mm)	Recom. Plate Dia. (mm)	Qty/Cs
3100-200	Complete	200	295	125	190	1
3100-250	Complete	250	310	130	230	1
3100-200CO	Cover Only	200	95	_	_	1
3100-250CO	Cover Only	250	100	_	_	1









3118 PYREX[®] Brand, Small Size, Sleeve

The rugged 40/35 external sleeve with tooled hose connection serves as the stopcock and is designed so that its manipulation is not affected by the vacuum. The open position is indicated by the molded arrow on the cap. A quarter turn from this position closes the desiccator. For ease in use and improved performance, it is recommended that the sleeve be lubricated with a siliconebased vacuum grease. The tubulation O.D. is approximately 10 mm. Approximate bowl volume capacity is 2200 mL. Rated 1-atmosphere vacuum.

Cat. No.	Description	Approx. I.D. of Ground Flange (mm)	Approx. Total Height (mm)	Approx. Chamber Depth (mm)	Recom. Plate Diam. (mm)	Qty/Cs
3118-160	Complete	160	255	100	140	1
3118-160CO	Cover Only	160	95	_	_	1
3118-SO	Sleeve Only	_	35	_	_	1
3118-RO	Ring Only	_	_	_	_	1
For lower part only	, see Cat. No. 3078.					

Warning: Do not heat or subject to pressure.

3120 PYREX Brand, Large Size, § Sleeve

The rugged 55/38 external sleeve with tooled hose connection serves as the stopcock and is designed so that its manipulation is not affected by the vacuum. The open position is indicated by the molded arrow on the cap. A quarter turn from this position closes the desiccator. For ease in use and improved performance, it is recommended that the sleeve be lubricated with a siliconebased vacuum grease. The tubulation O.D. is approximately 10 mm. Bowl capacities 3800 mL and 7500 mL respectively. Rated 1-atmosphere vacuum.


Cat. No.	Description	Approx. I.D. of Ground Flange (mm)	Approx. Total Height (mm)	Approx. Chamber Depth (mm)	Recom. Plate Diam. (mm)	Qty/Cs
3120-200	Complete	200	315	125	190	1
3120-250	Complete	250	325	130	230	1
3120-200CO	Cover Only	200	112	_	_	1
3120-250CO	Cover Only	250	117	_	_	1
3120-SO	Sleeve Only	_	35	_	_	1
3120-RO	Ring Only	_	_	_	_	1

For lower part only, see Cat. No. 3080.

Warning: Do not heat or subject to pressure.

DISHES

3140 PYREX Brand, Crystallizing



The rims on these dishes are reinforced and fire polished to reduce chipping. Will withstand repeated sterilization (wet or dry). Ideal for storage and crystallization.

Cat. No.	Capacity (mL)	Fl. Oz.	Approx. Diam. x Height (mm)	Qty/Pk	Qty/Cs
3140-70	180	6	70 x 50	6	24
3140-80	180	6	80 x 40	6	24
3140-90	270	9	90 x 50	6	18
3140-100	325	11	100 x 50	6	18
3140-125	740	25	125 x 65	4	12
3140-150	1200	30	150 x 75	4	8
3140-170	1770	60	170 x 90	2	8
3140-190	2500	85	190 x 100	2	6



3160 PYREX® Brand, Culture, Petri



These flat, clear dishes will withstand repeated sterilization (wet or dry). The edges are beaded to provide greater mechanical strength. The bead also provides a means to equally space the side walls of the bottom and cover, thereby reducing the capillary action of condensed moisture on the sides. They are not affected chemically or thermally by any of the methods commonly employed in laboratories where sterilization is a major factor in routine or in specialized work. The covered dish is not airtight. The tops are marked in blue enamel and the bottoms in white enamel to make sorting easier. Bottoms also have a triangular, enamel reference point for serial dilutions.

6 N			Approx. Diam. x	0 71	A 1 A
Cat. No.	Description	Size (mm)	Height (mm)	Qty/Pk	Qty/Cs
3160-60	Complete	60 x 15	58 x 15	12	72
3160-100	Complete	100 x 10	98 x 10	12	72
3160-101	Complete	100 x 15	98 x 15	12	72
3160-102	Complete	100 x 20	98 x 20	12	72
3160-150	Complete	150 x 15	148 x 15	12	24
3160-152	Complete	150 x 20	148 x 20	12	24
3160-60CO	Cover Only	60 x 15	58 x 15	-	12
3160-100CO	Cover Only	100 x 10	98 x 10	_	12
3160-101CO	Cover Only	100 x 15	98 x 15	-	12
3160-102CO	Cover Only	100 x 20	98 x 20	_	12
3160-150CO	Cover Only	150 x 15	148 x 15	_	12
3160-152CO	Cover Only	150 x 20	148 x 20	-	12
3160-60BO	Bottom Only	60 x 15	58 x 15	-	12
3160-100BO	Bottom Only	100 x 10	98 x 10	_	12
3160-101BO	Bottom Only	100 x 15	98 x 15	-	12
3160-102BO	Bottom Only	100 x 20	98 x 20	-	12
3160-150BO	Bottom Only	150 x 15	148 x 15	_	12
3160-152BO	Bottom Only	150 x 20	148 x 20	_	12
3163-100	Quandrant Dish	100 x 20	95 x 22	6	72

3170 PYREX Brand, Drying, Heavy Wall

This tray will withstand hot air or steam sterilization. Useful for gel work or paper chromatography. Do not place over direct heat, for oven use only.

Cat. No.	Approx. Top Width (mm)	Approx. Top Length (mm)	Approx. Inside Depth (mm)	Qty/Cs
3170-12	305	457	72	4

3175 PYREX Brand, Drying

A range of trays designed for use as drying, staining or developing trays. They can be used with paper or gel electrophoresis or paper chromatography. Trays will withstand autoclaving. Do not place over direct heat, for oven use only.

Cat. No.	Approx. Size L x W x H (mm)	Approx. Capacity (mL)	Qty/Cs
3175-7	272 x 180 x 50	1750	4
3175-8	201 x 201 x 55	2000	4
3175-9	330 x 217 x 70	3000	4
3175-10	349 x 249 x 60	3500	4







3180 PYREX® Brand, Evaporating, Flat Bottom

These dishes have rugged beaded rims and are of standard medium depth.

Cat. No.	Approx. O.D. x Height (mm)	Approx. Volume (mL)	Qty/Pk	Qty/Cs
3180-80	80 x 45	140	_	6
3180-90	90 x 50	170	_	6
3180-105	105 x 55	290	1	6

13180 VYCOR® Brand, Evaporating, Flat Bottom

Useful for ashing material, particularly in electric furnaces. Ashing of alkaline materials and some metallic oxides can cause etching of VYCOR brand products. The degree of etching will depend on alkalinity and ashing temperature. Made of Code No. 7913 glass (96% silica), which has high thermal and chemical resistance and is stable with acids, water and steam.

Cat. No.	Capacity (mL)	Approx. O.D. x Height (mm)	Qty/Cs
13180-45	45	70 x 28	12
13180-100	100	90 x 42	8

DISTILLING APPARATUS

3340 PYREX Brand, Kjeldahl, Nitrogen, § Joints



Used for determining nitrogen in organic compounds. This assembly includes a Kjeldahl flask specifically developed for this process. Both the digestion and distillation stages can be performed in this flask. The assembly shown is the distillation stage, where the amount of ammonia, and hence, nitrogen, is established. The inlet tube allows the permanganate solution to be introduced after distillation. Supplied with an outer **\$** 29/42 joint on the flask and an outer **\$** 19/38 joint on the Graham condenser. Total height is 410 mm; total width is 300 mm; maximum O.D. is 97 mm.

Cat. No.	Description	Capacity (mL)	Qty/Cs
3340-500	Complete	500	1
3340-ТО	Tube Only	_	1
3340-FO	Flask Only	_	1
2540-200	Condenser Only	-	1

3350 PYREX Brand, Cyanide

Used in testing for soluble and insoluble cyanides in water. Cyanide as hydrocyanic acid (HCN) is released from cyanide complexes by means of a reflux-distillation and absorbed in a scrubber containing a sodium hydroxide solution. Tygon® tubing connects the reaction/distillation section to the absorption scrubber making set-up easier and less susceptible to glass breakage. Inlet tubes have funnel openings for easy addition of acid. Apparatus meets the requirements of E.P.A. SW-846 methods 9010 and 9012, and ASTM method D-2036. Designed for sample size of 500 mL.

Cat. No.	Description	Qty/Cs
3350-1L	Two-Neck Boiling Flask, 1L	1
3350-С	Cyanide Distillation Apparatus, Complete	1
3350-CFCO	Cold Finger Condenser Only	1
3350-CJO	Condenser Jacket Only	1
3350-DTO	Dispersion Tube Only	1
3350-ITO	Inlet Tube Only	1
3350-ТО	Trap Only	1





3360 PYREX® Brand, General Purpose, PYREX Stopper, § Joint

A general purpose batch distillation assembly with the facility for addition via the PYREX stoppered neck. Ideally suited for the batch production of high purity distilled water. The flask has a flat bottom with a side delivery tube, terminating in a joint. Graham condenser tubulations are 10 mm O.D.

Cat. No.	Description	Capacity (mL)	Cond. Jacket Length (mm)	Stopper No.	§ Joint Size	Qty/Cs
3360-500	Complete	500	200	27	19/38	1
3360-1L	Complete	1000	200	27	19/38	1
3360-500FO	SFO	500	_	27	_	1
3360-1LFO	SFO	1000	_	27	-	1

SFO: Stopper and Flask Only.

For stopper only, see Cat. No. 7650. For condenser, see Cat. No. 2540-200.

3400 PYREX Brand, Volatile Oil Distilling Apparatus, Lighter Than Water, **§** Ground Joint

Designed for use with oils lighter than water. Apparatus consists of a Clevenger-type volatile oil trap and cold finger condenser with \$ 24/40 joints and long necked 250 mL round bottom flask. The trap is graduated to 5 mL in 0.1 mL increments.

Cat. No.	Description	Overall Height (mm)	Flask \$ Ground Joint	Qty/Cs
3400-1L	Complete Apparatus	315	29/42	1
3400-250	Complete Apparatus	315	24/40	1

3405 PYREX Brand, Volatile Oil Distilling Apparatus, Lighter Than Water

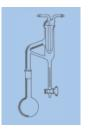
Designed for use with oils lighter than water. Apparatus consists of a plain Clevenger-type volatile oil trap graduated to 5.0 mL in 0.1 mL increments, cold finger condenser, and 250 mL round bottom flask with \$ 24/40 joint.

Cat. No.	Description	Overall Height (mm)	Qty/Cs
3405-250	Complete Apparatus	275	1

3410 PYREX Brand, Volatile Oil Distilling Apparatus, Heavier Than Water

Apparatus consists of a Clevenger-type volatile oil trap with a \$24/40 outer joint and a 29/42 inner joint on the sidearm, a long neck round bottom flask, and a cold finger condenser insert with a \$ 24/40 inner joint. Designed for use with oils heavier than water. Trap is graduated to 5 mL in 0.1 mL increments.

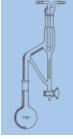
Cat. No.	Description	Approx. Overall Height (mm)	Capacity (mL)	Qty/Cs
3410-1L	Complete Apparatus	310	1000	1
3410-250	Complete Apparatus	300	250	1



3415 PYREX Brand, Volatile Oil Distilling Apparatus, Heavier Than Water

Apparatus designed for use with oils heavier than water. Consists of a Clevenger-type volatile oil trap graduated to 5 mL in 0.1 mL increments, cold finger condenser insert and long necked, round bottom flask with \$ 24/40 joint.

Cat. No.	Capacity (mL)	Approx. Overall Height (mm)	Qty/Cs	
3415-250	250	270	1	















3440 PYREX® Brand, Compact, § Joint

A compact distillation assembly, incorporating a specially designed Friedrichs condenser, with a vapor tube rising to the top. Supplied with a \$ joint between the Friedrichs condenser and the flask. The 1000 mL Erlenmeyer flask is supplied with an outer \$ 34/45 joint. Condenser tubulations are 10 mm O.D.

Cat. No.	Description	Approx. Height (mm)	Cond. Outlet O.D. x Length (mm)	Qty/Cs
3440	Complete	495	8 x 175	1
3440-CO	Condenser Only	_	_	1
3440-FO	Flask Only	234	129	1

3560 PYREX Brand, Claisen Connecting Tube, West Condenser, § Joints

Made in two parts. Consists of a special West condenser (500 mm jacket length) and a special Claisen connecting tube, both with \$ joints. The side neck on the connecting tube has an outer \$ 10/30 joint at the top for a thermometer. The tubulation size on the condenser is approximately 10 mm O.D.

Cat . No.	Description	\$ Joint Size	Approx. Height (mm)	Qty/Cs
3560	Complete	24/40	225	1
3560-CO	Condenser Only	24/40	_	1
3560-ТО	Tube Only	24/40	_	1

3575 PYREX Brand, Solvent Still Head

Apparatus for maintaining oxygen free solvents. Head has sufficient storage space to allow solvent removal by syringe or drainage through 2 mm T-bore Teflon stopcock. With \$ 24/40 outer joint at top, \$ 24/40 inner joint at bottom and \$ 14/20 inner joint on drainage arm.

Cat. No.	Capacity (mL)	Approx. Overall Height (mm)	Qty/Cs
3575-250	250	245	1
3575-500	500	275	1

3582 PYREX Brand, Oil Dilution, Receiver, 3 Joints

For determining the amount of dilution in crankcase oils when gasoline has been used as fuel. Designed to allow heat-sensitive materials to be kept away from the hot base of the flask. With an outer \$ 24/40 joint at the top and an inner \$ 24/40 joint on the sidearm. Reference: ASTM D-322.

Cat. No.	Capacity (mL)	Approx. Height (mm)	Grad. Interval (mL)	Qty/Cs
3582	5	380	0.1	1

3602 PYREX Brand, Dean Stark, Receiver, § Joints

The 10 mL receiver is graduated from 0 to 1 mL in 0.1 mL intervals, with a maximum scale error of 0.05 mL. The graduation intervals from 1.0 to 10.0 mL are 0.2 mL, with a maximum scale error of 0.1 mL.

Cat. No.	Capacity (mL)	§ Inner and Outer Joint Size	Approx. Height (mm)	Qty/Pk	Qty/Cs
3602-10	10	24/40	216	1	4

Reference: ASTM E-123.



3611 PYREX[®] Brand, Moisture Test, Receiver, § Joints

For determining water by distillation. Receivers have a **\$** 24/40 ground joint on the sidearm. The 10 mL receiver is graduated, from 0 to 1 mL, in 0.1 mL intervals, with a maximum scale error of 0.05 mL. Graduation intervals from 1.0 to 10.0 mL are 0.2 mL, with maximum scale error of 0.1 mL. The 25 mL receiver is graduated, from 0 to 1 mL, in 0.1 mL intervals, with a maximum scale error of 0.05 mL. Graduation intervals from 1.0 to 25.0 mL are 0.2 mL, with a maximum scale error of 0.1 mL.

Cat. No.	Capacity (mL)	Inner and Outer Joint Size	Approx. Height (mm)	Qty/Cs
3611-10	10	24/40	237	1
3611-25	25	24/40	317	1

Reference: ASTM E-123, which covers apparatus used in ASTM method D-95, Test for Water in Petroleum Products and Other Bituminous Products.

3622 PYREX Brand, Barrett, Receiver, Stopcock, § Joints

For determining water content in petroleum or bituminous products, graduated upwards from the stopcock to 3 mL in 0.2 mL divisions, and from 3 mL to 20 mL in 0.5 mL divisions. Reference: Barrett method B-2. Also can be used as Dean Stark distillation apparatus specified in British Standard 756, but utilizes a common U.S. ground joint. It is also an optional setup for ASTM D-95.

Cat. No.	Capacity (mL)	§ Inner and Outer Joint Size	Approx. Height (mm)	§ Stopcock Plug No.	Qty/Pk	Qty/Cs
3622-20	20	24/40	228	1	2	4

EXTRACTION APPARATUS

3740 PYREX Brand, Soxhlet, § Joints

Bulb in siphon tube near the top of tube facilitates cycling of the siphoning action. The siphon tube is protected from accidental damage by the vapor tube. \mathfrak{F} joints at the top and bottom.

Cat. No.	Capacity to Top of Siphon (mL)	§ Inner Joint Size	§ Outer Joint Size	Approx. Height (mm)	Approx. Siphon to Plate (mm)	Chamber I.D. x Height (mm)	Qty/ Pk	Qty/ Cs
3740-S	50	24/40	34/45	295	62	29 x 130	1	2
3740-M	85	24/40	45/50	303	80	38 x 130	1	12
3740-XL	500	29/42	71/60	430	130	64 x 220	1	2
F 1 .		C 1 1	1.6.0.	NT 22050				

For glass extraction thimble with fritted disc only, See Cat. No. 33950.

3840 PYREX Brand, Soxhlet, § Joints, Allihn Condenser

This apparatus consists of a Soxhlet extractor, an Allihn condenser and a flask, all equipped with \mathbf{s} joints. The tubulation O.D. on the condenser is 10 mm.

Cat. No.	Description	Capacity (mL)	I.D. Body Length (mm)	Extractor Joint Size Inner (Bottom)	Extractor Joint Size Outer (Top)	Approx Height (mm)	Qty/ Cs
3840-S	Complete	125	27 x 192	24/40	34/45	655	1
3840-M	Complete	250	37 x 250	24/40	45/50	711	1
3840-L	Complete	500	46 x 305	24/40	55/50	803	1
3840-XL	Complete	1000	64 x 319	29/42	71/60	880	1
3840-SCO	Condenser Only	_	_	_	_	_	1
3840-MCO	Condenser Only	_	_	_	_	_	1
3840-LCO	Condenser Only	_	_	_	_	_	1
3840-XLCO	Condenser Only	_	_	_	_	_	1
3840-1LFO	Flask Only	1000	_	_	_	185	1

For extractor only, see Cat. No. 3740.

For flask only on sizes 125 thru 500 mL, see Cat. No. 4100.


















3880 PYREX® Brand, Soxhlet, Friedrichs Condenser, § Joints

An efficient extraction apparatus for general purpose use. Consists of a Soxhlet extractor, a special Friedrichs condenser and a flask, all equipped with **\$** joints. The condenser tubulation O.D. is 10 mm.

Cat. No.	Description	Capacity (mL)	I.D. x Body Length (mm)	Inner Joint Size	Outer Joint Size	Approx. Height (mm)	Qty/Cs
3880-M	Complete	250	40 x 205	24/40	45/50	665	1
3880-MCO	Condenser Only						1
For extractor only	see Cat. No. 3740						

For flask only, see Cat. No. 4100.

3900 PYREX Brand, Arsine Generator

Designed for arsenic determination by the silver diethyldithiocarbramate photometric method. Meets A.P.H.A. Standard 104A, ACS/USP and EPA specifications. Fabricated from PYREX borosilicate glass. Joint on 125 mL flask is 24/40 and ball and socket joint between absorber and scrubber is \$ 12/2. Complete unit includes clamp.

Cat. No.	Description	Qty/Pk	Qty/Cs
3900	Arsine Generator, Complete	-	1
3900-AO	Absorber Only	1	4
3900-SO	Scrubber Only	1	4
7721-13	Clamp Polyacetyl	_	10

37723 PYREX Brand, Sulfur Determination, Fritted Disc, § Joints

For the determination of sulfur in gasoline, kerosene, petroleum naphtha and other petroleum oils that can be burned completely in a wick lamp. Reference: ASTM D-1266 except that fritted disc is 40-EC.

Cat. No.	Description	Qty/Pk	Qty/Cs
37723	Apparatus Complete	_	1
37723-AO	Absorber Only	_	1
37723-ВО	Burner Only	1	12
37723-СО	Chimney Only	_	1
37723-FO	Flask Only	_	1

38450 PYREX Brand, Chromatographic, Coarse Fritted Disc

These tubes are designed for general chromatographic analysis. The tops are tooled for rubber stopper fit and the tubes are fabricated with sealed-in coarse porosity fritted discs. The outflow tubes are large in diameter to eliminate the smearing of the definition bands of effluent caused by the tube being filled, and the solvent mixed before being expelled. The outflow tubes are long enough to protrude through a rubber stopper.

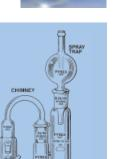
Cat. No.	Approx. I.D. x Length (mm)	Approx. Stopper No.	Qty/Pk	Qty/Cs
38450-10	10.5 x 300	00	1	8
38450-20	22.0 x 400	4	1	6
38450-40	44.0 x 600	10	_	1

38452 PYREX Brand, Chromatographic, Coarse Fritted Disc, § Teflon Stopcock

The column is designed for genreal chromatographic column separations. The top is tooled for a rubber stopper fit. A & Teflon[®] stopcock is provided for better column control. Sealed into the column in a coarse porosity fritted disc. The volume below the disc is minimized to prevent mixing and to allow clear, sharp, band definition.

Cat. No.	Approx. I.D. x Length (mm)	Approx. Stopper No.	Stopper Plug Size	Qty/Pk	Qty/Cs
38452-10	10 x 300	00	2	2	4





3915-C PYREX® Brand, Accelerated One-Step, Modular

This revolutionary modular PYREX Accelerated One-Step[™] extractor/concentrator performs extraction, concentration, and drying with the same apparatus and is designed for use with solvents of heavier specific gravity than sample being extracted. The required concentrator tube (2157-100T or 2157-100TJ) and the Allihn condenser (3840-MCO) must be purchased separately. Removable Snyder column sidearm allows easy cleaning. Meets the requirements of EPA SW-846 method 3520 and EPA Waste Water method 625 allowed in CLP statement of work OLMO2.0 for semi-volatiles and pesticides. Extraction and concentration steps can be performed outside the hood. However, as dictated by safe laboratory practices, we recommend that some type of ventilation system be used above or near the units in case of a drop in condenser water temperature or loss of condenser cold water supply. Covered by U.S. Patent Nos. 5268150 and 5,373,620.


Cat. No.	Description	Qty/Pk	Qty/Cs
3915-C	Accelerated One-Step [™] Extractor/Concentrator	_	1
2140-35	Ball Joint Clamp, \$ 35/25	_	1
2157-100T	Concentrator Tube, 100 mL, Threaded Tubulations, \$ 24/40	_	1
2157-100TJ	Concentrator Tube, Jacketed, 100 mL, Threaded Tubulations, \$\$ 24/40	_	1
2158-CO	Hose Connectors, Jacketed Concentrator Tube	2	6
3840-MCO	Condenser, Allihn, Medium, \$ 45/50	_	1
3915-35VO	O-Rings, Viton [®] \$ 35/25, 1" ID, 1 ³ /16" OD, ³ /32" Width, 75 Durometer	· 6	24
3915-CAO	Coupler Assembly Only, Top/Bottom	2	6
3915-CVO	O-Rings, Viton Coupler, 1 ¹ / ₂ " ID, 1 ¹¹ / ₁₆ " OD, ³ / ₃₂ " Width, 75 Durometer	6	24
3915-CW	Connectors/Washers Only, for Stopcock Assembly, Melamine Connectors, Teflon Liners, Silicon Washers	2	6
3915-ECO	Extractor Cup Only	_	1
3915-MBO	Extractor Body Only, \$45/50 Top, \$35/25 Side	_	1
3915-MSCO	Snyder Sidearm Only, Top \$ 35/25 with Viton® O-Ring, Lower \$ 24/40	-	1
3915-SCA	Stopcock Assembly Only	_	1
3918-47	Membrane Assembly, 47 mm	_	20
3918-47BP	Membrane Assembly, 47 mm Bulk Pack	_	200
3918-47MS	Photoceram [™] Membrane Support Only, for 47 mm Membrane	_	2

3920-M PYREX Brand, Continuous Liquid/Liquid Extractor, Complete, Heavier Than Water, One-Piece

PYREX brand continuous liquid/liquid extractor is designed to meet E.P.A. test method requirements outlined by SW-846, RCRA, and CLP. For use with solvents of heavier specific gravity than sample liquid being extracted. The sidearm is sealed to the extractor body just below the \$ 45/50 ground joint. The sidearm is sealed higher on the body to reduce the chance of water spilling over while draining remaining solvent from extractor body at the end of the extraction. Extraction can be performed outside the hood.[†] Comes complete with PYREX brand Allihn condenser and 500 mL PYREX brand round bottom boiling flask. [†]As dictated by safe laboratory practices, we recommend that some type of ventilation system be used above or near the units in case of a drop in condenser water temperature or loss of condenser cold water supply.

Cat. No.	Description	Capacity (mL)	Extractor Body Approx. Height (mm)	Extractor Body Approx. Width (mm)	Total Approx. Height (mm)	Qty/ Cs
3920-M		1000	355	214	710	1
3840-MCO	Allihn Condenser	_	_	_	_	1
3920-MBO	Extractor Body, \$ 45/50 Top, \$ 24/40 Bottom	_	_	_	_	1
4320-500	Round Bottom Flask 500 mL, \$ 24/40	_	_	_	_	12





3922 PYREX® Modular 1L Continuous Heavier than Water Liquid/Liquid Extractor or Liquid/Liquid Extractor/Concentrator Systems

These versatile modular 1L PYREX® continuous extractor systems are for use with solvents of heavier specific gravity than sample liquid being extracted. Using modular components make these components easier to clean and maintain and gives more flexibility. These systems are designed to meet EPA test method requirements outlined by SW-846, RCRA, and CLP. Extraction can be performed outside the hood. However, as dictated by safe laboratory practices, we recommend that some type of ventilation system be used above or near the units in case of a drop in condenser water temperature or loss of condenser cold water supply.

Because this system uses modular components it can be configured as two different systems:

- The Continuous Liquid/Liquid Extractor uses a plain Column Sidearm (Cat. No. 3928-MSAO) and 500 mL Round Bottom Flask (Cat. No. 4320-500). The crossover tube is fitted with a Teflon® stopcock to impede flow to the round bottom flask when changing over from base or neutral extractions to acidic extractions or at the end of the run.
- The Continuous Liquid/Liquid Extractor/Concentrator uses a Snyder Column Sidearm (Cat.No. 3928-MSCO) and a Kuderna-Danish Flask (Cat. No. 2158-500FO) with a Collection Tube (Cat. No. 2158-500FO). Allows the use of the same solvent for both basic and acidic extractions. This system does not require an apparatus change to switch from extracting to concentrating. As a result, it reduces sample handling and overall technician time required.

Assembling the complete system requires purchasing 8 separate components: the extractor body, a condenser, a crossover tube, a sidearm column and a receiver flask as well as small and large ball joint clamps and Viton O-rings.

0. / 0. /

Cat. No.	Description (Components required to assemble a complete system)	Qty/ Pk	Qty/ Cs
3922-MBO	Modular 1L Extractor Body with a \$ 45/50 outer Standard Taper top joint, \$ 35/25 middle inner Spherical Ball joint, and \$ 18/19 outer Spherical Ball joint. 520 mm x 254 mm (height x width)	_	1
3840-MCO	PYREX Allihn Condenser with a 45/50 inner Standard Taper joint and 10mm O.D. on the tubulations	-	1
3928-MCTO	Modular Crossover Tube with Stopcock Valve with two \$18/19 inner Spherical Ball joints with Viton O-Rings (Requires two \$18/19 Spherical Ball Joint Clamps for assembly – Cat. No. 2140-18)	_	1
3922-MSAO	Modular Sidearm Column with a \$35/25 top outer Spherical Ball joint, and \$18/19 outer Spherical Ball joint and \$24/40 inner Standard Taper bottom joint	_	1
3928-MSCO	Modular One-Step Snyder Column with a \$35/25 top outer Spherical Ball joint, and \$18/19 outer Spherical Ball joint and \$24/40 inner Standard Taper bottom joint	-	1
4320-500	500 mL Round Bottom Collection Flask with a \$24/40 outer Standard Taper joint	2	12
2158-500FO	500 mL Kuderna-Danish Flask with a \$ 24/40 outer Standard Taper top and a \$ 19/22 inner Standard Taper bottom joint. Includes springs and Keck Clamps for both joints	_	4
2157-10ТО	10mL tubes Kuderna Danish Collection Tubes with a \$ 19/22 outer Standard Taper joint and graduations from 0 to 2 mL in 0.1 mL increments and from 3 mL to 10 mL in 1.0 mL increments. Please note: there are other styles and sizes of K-D Collection Tubes that can be used the 500 mL K-D Flask.	1	6
2140-18	Clamps for \$18/19 Spherical Ball Joints	1	2
2140-35	Clamps for \$ 35/25 Spherical Ball Joints	_	1
7681-6	Replacement Stopcock Assembly with a 6 mm diameter bore for the Modular Crossover Tube	-	1
7705	Replacement Viton O-Rings, five ¹ / ₂ " O.D., and five ¹¹ / ₁₆ " O.D. rings each 3/32" in thickness, 70 Durometer	-	10

9601 PYREX® Brand, Reaction, Combination Vessel and Receiver

This tube may be used for simple semi-micro vacuum or atmospheric distillation, either as a reaction flask or a receiving tube.

Cat. No.	§ Joint Size	Approx. Length (mm)	Qty/Cs
9601-24	24/40	200	1
****	1 6 1	: 1: NT (040	

*This tube is also a replacement part for organic chemistry kit No. 6949.

EVAPORATOR TRAPS

4000 PYREX Brand, Evaporator

Used in rotary evaporators. Consists of a round body with upper and lower stems. The lower stem, with $\mathbf{\$}$ inner joint at bottom, extends upward inside the body. The closed top of this stem has two side openings. The upper stem has a $\mathbf{\$}$ 24/40 outer joint.

Cat. No.	Capacity (mL)	Lower § Joint	Approx. O.D. x Height (mm)	Qty/Cs
4000-10014	100	14/20	62 x 160	1
4000-10019	100	19/22	62 x 162	1
4000-10024	100	24/40	62 x 180	1
4000-25014	250	14/20	81 x 177	1
4000-25019	250	19/22	81 x 179	1
4000-25024	250	24/40	81 x 199	1
4000-50014	500	14/20	98 x 194	1
4000-50024	500	24/40	98 x 214	1
4000-1L24	1000	24/40	130 x 248	1

FIBER GLASS

3950 PYREX Brand, Code No. 9989 Glass

This fiber glass is made from fine glass fibers with diameters controlled to approximately 0.008 mm. This makes the glass pliable and easy to use. Manufactured from Code No. 9989 glass, this fiber glass contains minimal heavy metals and is suitable for use as a filtering medium. Supplied in the form of roving approximately 2 inches in diam. x 22 ft. long. Packaged in 0.23 kg. (0.5 lb.) bags. Not sold in quantities of less than 0.46 kg. (1 lb.).

Cat. No.	Pk/Cs	Qty/Cs
3950	1 lb./2 bags	12 lb./24 bags

FILLING BELL

3960 PYREX Brand, Filling Bell

For use with culture tubes and bottles. The smaller size will fit tubes up to 20 mm O.D. (without lip). The larger size can be used on bottles with maximum rim diameter of 44 mm.

Cat. No.	Approx. Height (mm)	Tubulation O.D. (mm)	Qty/Cs
3960-S	70	7	1
3960-L	85	11	1









3965 PYREX® Brand, Filling Bell, Aseptic

For aseptic filling of vessels. Rubber tubing is attached to the top of the tubulation while the receiving vessel is placed inside the bell.

Cat. No.	For Use with	Description	Tubulation O.D. (mm)	Dimensions O.D. x Height (mm)	Qty/Cs
3965-20	Tubes	Filling Bell	7.0	28 x 75	2
3965-40	Tubes	Filling Bell	10.0	41 x 95	2
3965-50	Bottles	Filling Bell	11.0	51 x 95	2
3965-70	Bottles	Filling Bell	11.0	73 x 130	2
3965-100	Bottles	Filling Bell	12.7	109 x 140	2

3970 PYREX Brand, Filling Bell, Aseptic, Luer Lock Style

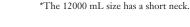
Luer lock style for filling very small necked flasks aseptically using syringe needles. Standard or plastic syringes (not included) attach to luer fitting to dispense uniform droplets into receiving vessel.

Cat. No.	Description	Tubulation O.D. (mm)	Dimensions O.D. x Height (mm)	Qty/Cs
3970-20	Filling Bell	11.0	20 x 80	2
3970-38	Filling Bell	11.0	41 x 95	2
3970-50	Filling Bell	11.0	51 x 95	2
3970-70	Filling Bell	11.0	70 x 130	2
3970-100	Filling Bell	12.7	109 x 140	2

FLASKS

4060 PYREX Brand, Florence, Boiling, Flat Bottom, Long Neck, Tooled Mouth

Cat. No.	Capacity (mL)	Rubber Stopper No.	Approx. O.D. x Height (mm)	Qty/Pk	Qty/Cs
4060-50	50	1	50 x 94	_	1
4060-125	125	2	68 x 120	6	24
4060-250	250	5	82 x 134	6	24
4060-500	500	6	103 x 174	6	24
4060-1L	1000	8	132 x 213	_	6
4060-2L	2000	8	168 x 293	_	1
4060-6L	6000	11	237 x 367	_	1
4060-12L	12000*	11	297 x 371	_	1



4080 PYREX Brand, Florence, Boiling, Flat Bottom, Long Neck, § Joint

With full length outer \$ joints.

Cat. No.	Capacity (mL)	₹ Joint Size	Approx. O.D. x Height (mm)	Qty/Pk	Qty/Cs
4080-250	250	24/40	82 x 154	6	12
4080-500	500	24/40	103 x 195	6	12

4100 PYREX Brand, Boiling, Flat Bottom, Short Neck, § Joint

With full length outer joints, but with shorter necks.

Cat. No.	Capacity (mL)	§ Joint Size	Approx. O.D. x Height (mm)	Qty/Pk	Qty/Cs
4100-50	50	24/40	50 x 98	_	1
4100-125	125	24/40	69 x 120	_	12
4100-250	250	24/40	82 x 135	6	12
4100-500	500	24/40	103 x 155	6	12
4100-1L	1000	24/40	132 x 185	1	12











Cat. No.	Capacity (mL)	Rubber Stopper No.	Approx. O.D. x Height (mm)	Qty/Pk	Qty/Cs
4260-250	250	5	83 x 120	_	1
4260-500	500	6	102 x 160	_	1
4260-1L	1000	8	130 x 185	6	12
4260-2L	2000	10	162 x 232	1	18
4260-3L	3000	10	184 x 260	_	1
4260-5L	5000	11	221 x 310	_	6
4260-12L	12000	11	295 x 378	_	1
4260-22L	22000	14	349 x 426	_	1

4260 PYREX® Brand, Boiling, Round Bottom, Short Ring Neck



4280 PYREX Brand, Boiling, Round Bottom, Long Neck, Tooled Mouth

Cat. No.	Capacity (mL)	Rubber Stopper No.	Approx. O.D. x Height (mm)	Qty/Pk	Qty/Cs
4280-100	100	2	65 x 120	12	84
4280-250	250	5	83 x 149	_	1
4280-500	500	6	102 x 203	6	12
4280-1L	1000	8	130 x 241	6	30
4280-2L	2000	8	161 x 308	1	18
4280-5L	5000	11	221 x 380	1	6

4315 PYREX Brand, Flask, Pear-Shaped

These flasks are equipped with \$ 14/20 outer joint.

Cat. No.	Capacity (mL)	 ↓ Joint Size	Approx. O.D. x Height (mm)	Qty/Pk	Qty/Cs
4315-5	5	14/20	25 x 50	_	1
4315-6	6	14/20	24 x 55	_	1
4315-10	10	14/20	31 x 58	2	12
4315-15	15	14/20	32 x 63	_	1
4315-20	20	14/20	38 x 66	_	1
4315-25	25	14/20	40 x 78	2	12
4315-35	35	14/20	46 x 80	_	1
4315-50	50	14/20	46 x 87	2	12
4315-65	65	14/20	53 x 86	_	1
4315-75	75	14/20	55 x 80	_	1
4315-100	100	14/20	60 x 115	_	1



4316 PYREX Brand, Flask, Pear-Shaped

These flasks are equipped with **\$** 19/22 joint.

Cat. No.	Capacity (mL)	Qty/Cs
4316-25	25	1
4316-100	100	1

4318 PYREX Brand, Flask, Pear-Shaped

These flasks are equipped with a \$ 24/40 joint.

Capacity (mL)	Qty/Cs
50	1
100	1
150	1
200	1
250	1
	50 100 150 200





4320 PYREX® Brand, Boiling, Round Bottom, Short Neck, § Joint

With full length joints, but with short necks.

A
Soo mi Pre Exe

Cat. No.	Capacity (mL)	 ↓ Joint Size	Approx. O.D. x Height (mm)	Qty/Pk	Qty/Cs
4320-50	50	19/38	49 x 98	2	12
4320-100	100	24/40	65 x 120	2	12
4320-250	250	24/40	83 x 140	2	12
4320-500	500	24/40	102 x 160	2	12
4320-1L	1000	24/40	127 x 189	1	12
4320-2L	2000	24/40	162 x 220	1	6
4320-5L	5000	45/50	221 x 300	1	4
4320-12L	12000	55/50	295 x 385	_	1
4320-300	300	24/40	87 x 145	2	12

The 100, 250, and 500 mL flasks are replacement parts for organic chemistry kits Cat. Nos. 6949-6949K.

4320A PYREX Brand, Boiling, Round Bottom, Short Neck, § Joint

Cat. No.	Capacity (mL)	Joint Size	Approx. O.D. x Height (mm)	Qty/Cs
4320A-50	50	24/40	49 x 98	12

4320B PYREX Brand, Boiling, Round Bottom, Short Neck, § Joint

		O.D. x Height (mm)	Qty/Pk	Qty/Cs
25	19/22	42 x 72	_	1
50	19/22	49 x 81	_	1
100	19/22	65 x 95	2	12
250	19/22	83 x 120	-	1
500	19/22	102 x 139	_	1
	50 100 250	50 19/22 100 19/22 250 19/22	50 19/22 49 x 81 100 19/22 65 x 95 250 19/22 83 x 120	50 19/22 49 x 81 - 100 19/22 65 x 95 2 250 19/22 83 x 120 -

These flasks are replacement parts for organic chemistry kits Cat. Nos. 6949-6949K.

4320C PYREX Brand, Boiling, Round Bottom, Short Neck, Heavy Wall, § Joint

PYREX heavy duty boiling flask provides increased mechanical strength. The flask features walls which are 25-30% thicker than the standard version. O.D. dimensions have not been changed.

Cat. No.	Capacity (mL)	\$ Joint Size	Approx. O.D. x Height (mm)	Qty/Cs
4320C-50	50	24/40	49 x 61	1
4320C-100	100	24/40	65 x 120	1
4320C-250	250	24/40	83 x 140	1
4320C-500	500	24/40	102 x 160	1
4320C-1L	1000	24/40	127 x 189	1
4320C-2L	2000	24/40	162 x 215	1
4320C-3L	3000	24/40	189 x 255	1
4320C-5L	5000	45/50	221 x 300	1
4320C-12L	12000	55/50	295 x 385	1







4321 PYREX® Brand, Boiling, Round Bottom, Short Neck, § Joint

Cat. No.	Capacity (mL)	T Joint Size	Approx. O.D. x Height (mm)	Qty/Cs
4321-50	50	29/42	49 x 98	1
4321-100	100	29/42	63 x 120	1
4321-250	250	29/42	83 x 140	1
4321-500	500	29/42	102 x 157	1
4321-1L	1000	29/42	130 x 185	1
4321-2L	2000	29/42	162 x 217	1

4321A PYREX Brand, Boiling, Round Bottom, Short Neck, § Joint

Cat. No. Qty/Cs	Capacity (mL)	 ↓ Joint Size	Approx. O.D. x Height (mm)	Qty/Pk
4321A-5	5	14/20	26 x 52	212
4321A-10	10	14/20	31 x 57	212
4321A-25	25	14/20	42 x 70	-1
4321A-50	50	14/20	49 x 84	-1
4321A-100	100	14/20	65 x 95	112
4321A-250	250	14/20	83 x 114	-1
4321A-500	500	14/20	102 x 137	-1

4323 PYREX Brand, Boiling, Round Bottom, Short Neck, § Joint with Thermometer Well with § 14/22 joint

Cat. No.	Capacity (mL)	§ Joint Size	Approx. O.D. x Height (mm)	Qty/Cs
4323-500	500	24/40	102 x 160	1
4323-1L	1000	24/40	130 x 185	1
4323-2L	2000	24/40	162 x 215	1

4323A PYREX Brand, Boiling, Round Bottom, Short Neck, Side Tubulation

Cat. No.	Capacity (mL)	§ Joint Size	Approx. O.D. x Height (mm)	Qty/Cs
4323A-250	250	19/22	83 x 128	1

4420 PYREX Brand, Fernbach, Culture

This wide mouth flask is designed for culturing organisms requiring a large surface area to volume ratio. It can also be used in serum production.

Cat. No.	Capacity (mL)	Approx. Rubber Stopper No.	Approx. O.D. x Height (mm)	Qty/Cs
4420-2XL	2800	13-14	205 x 230	6

Reference: Industrial and Engineering Chemistry, Vol. 21, No. 12, P. 1198. Note: Do not use this flask on a heat source smaller than the base of the flask. Uneven heating of the flask could cause breakage.

4422 PYREX Brand, Culture, Low Form

This narrow mouth flask is designed for culturing organisms requiring a large surface area to volume ratio. The neck O.D. is 38 mm.

Cat. No.	Capacity (mL)	Approx. Rubber Stopper No.	Approx. O.D. x Height (mm)	Qty/Cs
4422-2XL	2500	6.5	254 x 197	1

Do not use this flask on a heat source smaller than the base of the flask. Uneven heating of the flask could cause breakage.













4423 PYREX[®] Brand, Fernbach Culture Flask, Baffled, Beaded Neck

This wide-mouth flask is designed for culturing organisms requiring a large surface area to volume ratio. Triple baffled on the bottom outside edges to achieve maximal oxygen transfer to culture medium. Beaded neck is 63mm I.D. and accepts cotton plugs or rubber stoppers.

Cat. No.	Capacity (mL)	Description	Rubber Stopper No.	Dimensions O.D. x Height (mm)	Qty/Cs
4423-2XL	2800	Culture Flask	13	200 x 230	3
Do not place on	direct boot course				

Do not place on a direct heat source.

4424 PYREX Brand, Fernbach Culture Flask, Baffled, Plain Neck

This triple baffled flask has a Delong style 38 mm neck for plastic or stainless steel closures. Triple baffles are located at the center of the flask bottom to achieve maximal oxygen transfer to culture medium. Closures are sold separately.

		Capacity	Neck O.D.	Dimensions O.D. x	
Cat. No.	Description	(mL)	(mm)	Height (mm)	Qty/Cs
4424-2XL	Culture Flask with 38 mm O.D. Neck	2800	38	200 x 260	3
Caution: Do n	ot place on a direct heat source.				

4425 PYREX Brand, Fernback Culture Flask, Baffled, with Screw Cap

This wide mouth flask is designed for culturing organisms requiring a large surface area to volume ratio. Triple baffled on the bottom outside edges to achieve maximal oxygen transfer to culture medium. Supplied with GL45 orange polypropylene cap.

Cat. No.Description4425-2XLCulture		Capacity (mL)	Dimensions O.D. x Height (mm)	Qty/Cs	
		2800	200 x 230	3	

Note: For replacement caps, see Cat. No. 1395-45LTC. **Caution:** Do not place on a direct heat source.

4442 PYREX Brand, Culture, Long Neck

The long neck culture flask is basically an Erlenmeyer flask to which a long straight, rimless neck of heavy tubing has been added. The longer necks reduce the amount of splashed solution reaching the closure. It is ideal for shaker cultures.

Cat. No.	Description	Approx. O.D. x Height (mm)	Approx. Neck O.D. (mm)	Qty/Pk	Qty/Cs
4442-50	Flask 50 mL	50 x 105	18	6	24
4442-125	Flask 125 mL	66 x 122	25	6	24
4442-250	Flask 250 mL	81 x 138	38	6	24
44442-500	Flask 500 mL	101 x 181	38	_	1
4442-1L	Flask 1000 mL	129 x 216	38	_	1
4442-2L	Flask 2000 mL	160 x 285	38	_	1
26794-25*	Closure, Orange	_	25	50	100
26795-25*	Closure, Natural	_	25	50	100
26796-38**	Closure, Orange	_	38	50	100
26797-38**	Closure, Natural	_	38	50	100

*Closure fits 125 mL size. **Closure fits 250, 500, 1L, 2L.







4443 PYREX® Brand, Biometer, Flask, PYREX #2 Stopcock

Used to measure production of carbon dioxide produced by microorganisms grown on a variety of culture medium over longer periods of time. Minimizes the need for commonly used gas trains. Also useful in Bioremediation studies.Supplied complete with #6 rubber stopper in flask neck #7 rubber stopper in the side tube and 16 ga. needle.

Cat. No.	Description	Approx. Overall Height (mm)	Qty/Cs
4443-250	Flask Complete, 250 mL	_	1
4443-250FO	Flask Only, 250 mL	140	1
4443-ТО	Delivery Funnel with stopcock and cap	144	1
4443-NO	Needle Only, 16 ga.	_	1

4444 PYREX Brand, Baffled Shaker

Delong style, with three baffle indents designed to provide greater agitation of solutions to improve oxygen or gas transfer when used with rotary or reciprocating shakers. Long neck reduces splashing and is designed for two-position polypropylene closures.

Cat. No.	Description	Neck O.D. (mm)	Approx. O.D. x Height (mm)	Qty/Pk	Qty/Cs
4444-125	Flask, 125 mL	25	70 x 140	_	6
4444-250	Flask, 250 mL	38	85 x 155	_	6
4444-500	Flask, 500 mL	38	100 x 200	_	6
4444-1L	Flask, 1000 mL	38	130 x 240	_	6
4444-2L	Flask, 2000 mL	38	160 x 282	_	1
4444-4L	Flask, 4000 mL	38	210 x 350	_	1
26794-25	Closure, Orange	25	_	50	100
26795-25	Closure, Natural	25	_	50	100
26796-38	Closure, Orange	38	_	50	100
26797-38	Closure, Natural	38	_	50	100

4446 PYREX Brand, Shaker Flask, Extra-Deep Baffles

Delong style neck, with three extra-deep baffles, to enhance gas transfer when used with rotary or reciprocating shakers. Long neck reduces splashing and is designed for two-position polypropylene closures. Closures are sold separately.

0 D

Cat. No.	Description	Approx. O.D. x Height (mm)	Approx. Neck O.D. (mm)	Qty/Cs
4446-50	Flask 50 mL	51 x 106	18	12
4446-125	Flask 125 mL	67 x 140	25	12
4446-250	Flask 250 mL	82 x 147	38	12
4446-300	Flask 300 mL	89 x 155	38	12
4446-500	Flask 500 mL	101 x 200	38	12
4446-1L	Flask 1000 mL	129 x 240	38	6
4446-2L	Flask 2000 mL	160 x 282	38	3
4446-3L	Flask 3000 mL	185 x 327	38	2
4446-4L	Flask 4000 mL	206 x 350	38	2



4450 PYREX Brand, Shaker Flask, Baffled

Heavy tooled rim for maximum durability. The same baffle design as found on our Delong flasks promotes optimal and consistent solution agitation when used with flask shakers.

Cat. No.	Capacity (mL)	Approx. O.D. x Height. (mm)	Rubber Stopper No.	Qty/Cs
4450-125	125	70 x 115	5	6
4450-250	250	85 x 155	6	6
4450-500	500	100 x 180	7	6
4450-1L	1000	130 x 220	8.5	1





4460 PYREX® Brand, Trypsinizing Flask, Beaded Neck, Baffled

Flasks are used for converting homogenous tissue samples into cell suspensions by digestion of connective proteins. Heavy beaded neck accepts cotton plugs. Four extra-deep baffles enhance vigorous agitation.

Cat. No.	Description	Approx O.D. x Height (mm)	Height of Baffles (mm)	Qty/Cs
4460-50	Flask, 35 mL	51 x 77	30	3
4460-125	Flask, 75 mL	67 x 102	50	3
4460-250	Flask, 50 mL	82 x 130	70	3
4460-500	Flask, 300 mL	101 x 167	95	3
4460-1L	Flask, 700 mL	129 x 204	105	2
4460-2L	Flask, 1500 mL	160 x 290	125	2

4462 PYREX Brand, Trypsinizing Flask, with Sidearm, Plain Neck, Baffled

Delong style neck on flask and sidearm to accommodate plastic closures. Designed with a well below the sidearm to prevent unseparated tissues from being poured out of the flask. Four extra long, extra deep baffles promote vigorous agitation. Flasks are used for converting homogenous tissue samples into cell suspensions by digestion of connective tissues.

Cat. No.	Description	Approx. O.D. x Height (mm)	Height of Baffles (mm)	Ctr. Neck O.D. (mm)	Qty/Cs
4462-50	Flask, 35 mL	51 x 105	30	18	3
4462-125	Flask, 75 mL	67 x 135	45	25	3
4462-250	Flask, 150 mL	82 x 155	70	38	3
4462-500	Flask, 300 mL	101 x 200	95	38	3
4462-1L	Flask, 700 mL	129 x 255	105	38	2
4462-2L	Flask, 1500 mL	160 x 290	125	38	2

4465 PYREX Brand, Trypsinizing Flask, with Sidearm, Screw Caps, Baffled

Flasks are used for converting homogenous tissue samples into cell suspensions by digestion of connective proteins. Phenolic screw cap with rubber liner on neck and sidearm. Designed with well below sidearm to prevent unseparated tissues from being poured out of flask. Four extra long, extra deep baffles promote vigorous agitation.

Cat. No.	Description	Height of Baffles (mm)	Ctr. Neck G.P.I.	Sidearm G.P.I.	Qty/Cs
4465-125	Flask, 75 mL	50	33-430M	20-415	3
4465-250	Flask, 150 mL	45	38-430M	20-415	3
4465-500	Flask, 300 mL	95	38-430M	20-415	3

Note: For replacement caps, see Corning Cat. No. 9999-381M.

4500 PYREX Brand, Glass Spinner Flask Complete, Baffled, Angled Sidearms

Baffled to enhance agitation of the contents of the flask. Dynamic Vortex impellers ensure high performance stirring. Wide, angled sidearms permit easier entry of 25 mL and 50 mL pipets for feeding and harvesting.

Cat. No.	Description	Capacity	Center Neck (mm)	Sidearm Neck (mm)	Qty/Cs
4500-125	Spinner	125 mL	70	32	1
4500-250	Spinner	250 mL	70	32	1
4500-500	Spinner	500 mL	100	45	1
4500-1L	Spinner	1L	100	45	1
4500-3L	Spinner	3L	100	45	1
4500-6L	Spinner	6L	100	45	1
4500-8L	Spinner	8L	100	45	1
4500-15L	Spinner	15L	100	45	1
4500-36L	Spinner	36L	100	45	1









4502 PYREX[®] Brand, Glass Spinner Flask Complete, Baffled, Wide Mouth, Angled Sidearms

Baffled to enhance agitation of the contents of the flask. Dynamic Vortex impellers ensure high performance stirring. Center neck is 120 mm for ease in setup and cleaning. The wide 45 mm angled sidearms permit easier entry of 25 mL and 50 mL pipets for feeding and harvesting.

Cat. No.	Description	Capacity	Center Neck (mm)	Sidearm Neck (mm)	Qty/Cs
4502-3L	Spinner	3L	120	45	1
4502-6L	Spinner	6L	120	45	1
4502-8L	Spinner	8L	120	45	1
4502-15L	Spinner	15L	120	45	1
4502-36L	Spinner	36L	120	45	1

4504 PYREX Brand, Glass Spinner Flask Complete, Baffled, Wide Mouth, Angled Sidearms

Baffled to enhance agitation of the contents of the flask. Dynamic Vortex impellers ensure high performance stirring. Extra-wide center neck is 140 mm for ease in setup and cleaning. The wide 45 mm angled sidearms permit easier entry of 25 mL and 50 mL pipets for feeding and harvesting. Unique Shur-Lok® cap design on center neck has a compression gasket to ensure a tight seal of the flask that can be visually confirmed after autoclaving.

Cat. No.	Description	Capacity	Center Neck (mm)	Sidearm Neck (mm)	Qty/Cs
4504-3L	Spinner	3L	140	45	1
4504-6L	Spinner	6L	140	45	1
4504-8L	Spinner	8L	140	45	1
4504-15L	Spinner	15L	140	45	1
4504-36L	Spinner	36L	140	45	1

4510/4512/4514 PYREX Brand, Glass Spinner Flask Only, Baffled, Vertical Sidearms

Baffled to enhance agitation of the contents of the flask. Extra wide center neck for ease in setup and cleaning. Center neck accepts a Shur-Loc® cap with compression gasket to ensure a tight seal that can be visually confirmed after autoclaving. Vertical sidearms with 45 mm openings can be used with sideport fitting and Direct Drive Stirring Mechanisms.

Cat. No.	Description	Capacity	Center Neck (mm)	Number of Sidearms	Qty/Cs
4510-8L	Spinner Flask Only	8L	100	4	1
4510-15L	Spinner Flask Only	15L	100	4	1
4510-36L	Spinner Flask Only	36L	100	6	1
4512-8L	Spinner Flask Only	8L	120	4	1
4512-15L	Spinner Flask Only	15L	120	4	1
4512-36L	Spinner Flask Only	36L	120	6	1
4514-15L	Spinner Flask Only	15L	140	4	1
4514-36L	Spinner Flask Only	36L	140	6	1

Note: For appropriate direct drive cap adapter and high performance paddle assemblies, see Cat. No. 4515.

4515 Paddle and Cap Assemblies for PYREX Brand Baffled Flasks

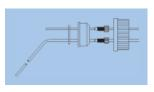
For use with Corning Cat. Nos. 4510, 4512, and 4514 series flasks coupled to a direct drive mechanism. Paddle assemblies will couple to 100, 120 or 140 mm cap assemblies. The 4515-CAO cap has been modified to mate with a Bellco 7764-10100 overhead drive shaft.

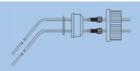
Cat. No.	Description	For Use w/Flask	Qty/Cs
4515-8L	Paddle Assembly	8000	1
4515-15L	Paddle Assembly	15000	1
4515-36L	Paddle Assembly	36000	1
4515-CAO	Center Neck	Bellco ODS Cap Adapter	1

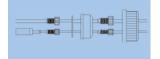












4519 Accessories for PYREX® Brand Spinner Flasks

All fittings made of rugged PET with compression fittings and ferrules made of Noryl® and are designed to fit standard 45 mm (GL-45) screw threads on ProCulture™ vessels. Securing caps are made of native polypropylene. Vent cap (Cat. No. 4519-108) screw threads will accept most standard 50 mm 0.2 micron PTFE disposable filters. Media handling and gas delivery tubes are made of 316L stainless steel. Sensor fittings will accept most 12 mm insertion probes. O-ring are made of Viton.®

Cat. No.	Description	Qty/Cs
4519-100	Gas Delivery Fitting 1/8" inlet	1
4519-102	Gas Delivery Fitting ¹ /4" inlet	1
4519-104	Combo Dely/Vent Fitting 1/8" inlet, 1/4" vent	1
4519-106	Vent Cap Fitting with 50 mm PTFE Filter	1
4519-108	Sensor Fitting for 12 mm O ₂ Insertion Probes	1
4519-110	Sensor Fitting for 12 mm pH Insertion Probes	1
4519-112	Dual ¹ /8" Media Handling Fittings for 8 and 15L Flasks	1
4519-114	Dual ¹ /8" Media Handling Fitting for 36L Flasks	1
4519-116	Dual 1/4" Media Handling Fitting for 8 and 15L Flasks	1
4519-118	Dual 1/4" Media Handling Fitting for 36L Flasks	1
4519-120	Combo ¹ /8" and ¹ /4" Media Handling Fitting for 8 and 15L Flasks	1
4519-122	Combo 1/8" and 1/4" Media Handling Fitting for 36L Flasks	1
4519-124	Media Handling Fitting 1/2" for 8 and 15L Flasks	1
4519-126	Media Handling Fitting 1/2" for 36L Flasks	1
4519-128	Sensor Fitting for 12 mm Temp Insertion Probes	1
4519-130	Center Neck Cap Compression Fitting Assembly 1/8" for 8 and 15L Flasks	1
4519-134	Center Neck Cap Compression Fitting Assembly ¹ /4" for 8 and 15L Flasks	1
Note: For oth	er accessories, visit Corning at www.corning.com/lifesciences.	

Note: For other accessories, visit Corning at www.corning.com/lifesciences

4620 PYREX Brand, Distilling

The sidearm on all sizes, except 125 mL, is approximately 77 mm below the top of the neck at an angle of 75°. Adaptable for use with thermometers calibrated for 76 mm immersion. The sidearm of the 125 mL flask is located approximately 137 mm from the bottom of the flask to meet the requirements of ASTM E-1405 and can be used in ASTM tests D-86, D-233 and D-447. Suitable for microchemical applications.

Cat. No.	Capacity (mL)	Rubber Stopper No.	Approx. O.D. x Height (mm)	Sidearm O.D. x Length (mm)	Qty/Pk	Qty/Cs
4620-25	25	0	42 x 157	7 x 100	_	1
4620-50	50	0	49 x 163	7 x 100	_	1
4620-125*	125	2	69 x 214	7 x 100	6	24
4620-250	250	3	86 x 250	9 x 130	4	24
4620-500	500	4	102 x 268	9 x 130	_	1
4620-1L	1000	5	130 x 321	11 x 180	_	1

*Heavy duty.

4680 PYREX Brand, Barrett, Distilling

For use in grading benzol, distilled from coal tar by the Koppers process. The side arm is approximately 120 ±3 mm from the bottom of the flask, as required in ASTM E-1405. Can be used in ASTM tests D-850, D-1078 and D-455.

Cat. No.	Capacity (mL)	Stopper Rubber No.	Approx. O.D. x Height (mm)	Sidearm O.D. x Length (mm)	Qty/Pk	Qty/Cs
4680-200	200	3	76 x 179	7 x 100	4	24
Reference: 70	urnal of Industri	al and Engineering Ch	emistry Vol X 1918 P 10	06: and Barrett tests E4 an	d E 5	

Reference: Journal of Industrial and Engineering Chemistry, Vol. X, 1918, P. 1006; and Barrett tests E4 and E5.











4720 PYREX® Brand, Church, Distilling

For the distillation of bituminous materials suitable for road treatment. Also used in the *Standard Method of Test of the Distillation of Creosote Oil*, American Wood Preservers Association, method 11e, Barrett method C 9, American Association of State Highway Officials, methods T 52 and T 62.

Cat. No.	Capacity (mL)	Rubber Stopper No.	Approx. O.D. x Height (mm)	Sidearm O.D. x Length (mm)	Qty/Cs
4720-500	500	5	102 x 135	13 x 220	1

4900 PYREX Brand, Saybolt, Distilling

For use according to standard methods in the distillation of gas oils.

Cat. No.	Capacity (mL)	Rubber Stopper No.	Approx. O.D. x Height (mm)	Sidearm O.D. x Length (mm)	Qty/Pk	Qty/Cs
4900-250	250	1	86 x 215	6 x 100	6	24

4935 PYREX Brand, Distilling, Four Necks, Vertical Type, Outer \$ Joints

The three side necks are placed 90° apart.

Cat. No.	Capacity (mL)	Center Neck § Joint	Side Neck § Joint	Approx. O.D. x Height (mm)	Qty/Cs
4935-1L	1000	34/45	24/40	130 x 190	1
4935-2L	2000	45/50	24/40	162 x 235	1
4935-5L	5000	45/50	24/40	221 x 300	1

4950 PYREX Brand, Distilling, Three Necks, Vertical Type, \$ 24/40 Joints

The three necks are the same height. Each neck has a \$24/40 joint.

Cat. No.	Capacity (mL)	₹ Joint Size	Approx. O.D. x Height (mm)	Qty/Pk	Qty/Cs
4950-500	500	24/40	102 x 160	1	4
4950-1L	1000	24/40	130 x 185	1	4
4950-2L	2000	24/40	162 x 215	1	4
4950-3L	3000	24/40	184 x 240	1	3
4950-5L	5000	24/40	221 x 275	1	3

4960 PYREX Brand, Distilling, Three Necks, Vertical Type, § Joints



With full length **\$** joints.

Cat. No.	Capacity (mL)	Center Neck § Joint	Side Neck § Joint	Approx. O.D. x Height (mm)	Qty/Pk	Qty/Cs
4960-250	250	24/40	24/40	83 x 140	1	4
4960-500	500	34/45	24/40	102 x 165	1	4
4960-1L	1000	34/45	24/40	130 x 190	1	4
4960-2L	2000	45/50	24/40	162 x 228	1	4
4960-3L	3000	45/50	24/40	185 x 250	1	3
4960-5L	5000	45/50	24/40	221 x 300	1	3
4960-12L	12000	55/50	29/42	295 x 385	_	1













4960A PYREX® Brand, Distilling, Three Necks, Vertical Type, § Joints

With full length joints.

Cat. No.	Capacity (mL)	Center Neck § Joint	Side Neck § Joint	Approx. O.D. x Height (mm)	Qty/Cs
4960A-500	500	29/42	24/40	102 x 160	1
4960A-1L	1000	29/42	24/40	130 x 185	1
4960A-2L	2000	29/42	24/40	162 x 217	1

4963A PYREX Brand, Distilling, Micro, Three Necks, Angle Type, § Joints

Cat. No.	Capacity (mL)	Center Neck § Joint	Side Neck § Joint	Approx. O.D. x Height (mm)	Qty/Cs
4963A-25	25	14/20	14/20	43 x 71	1
4963A-50	50	14/20	14/20	49 x 75	1

4965 PYREX Brand, Distilling, Three Necks, Angle Type, § Joints

Cat. No.	Capacity (mL)	Center Neck § Joint	Side Neck § Joint	Approx. O.D. x Height (mm)	Qty/Pk	Qty/Cs
4965-100	100	24/40	19/38	65 x 120	1	4
4965-250*	250	24/40	24/40	83 x 140	1	4
4965-500	500	34/45	24/40	102 x 160	1	4
4965-1L	1000	34/45	24/40	130 x 190	1	4
-		<i>c</i>	1			

*The 250 mL flask is also a replacement part for organic chemistry kits Cat. Nos. 6949-6949K.

4965A PYREX Brand, Distilling, Three Necks, Angle Type, § Joints

Cat. No.	Capacity (mL)	\$ Joint	Approx. O.D. x Height (mm)	Qty/Cs
4965A-500	500	24/40	87 x 156	1
4965A-1L	1000	24/40	130 x 185	1

4965B PYREX Brand, Distilling, Three Necks, Angle Type, § Joints

Cat. No.	Capacity (mL)	\$ Joint	Approx. O.D. x Height (mm)	Qty/Cs
4965B-500*	500	19/22	102 x 138	1
4965B-250	250	19/22	83 x 128	1
			C	

*This 500 mL flask is also a replacement part for organic chemistry kits Cat. Nos. 6949-6949K.

4980 PYREX Brand, Erlenmeyer, Narrow Mouth, Heavy Duty Rim, Graduated

Approximate graduations are in durable white enamel. An extra large marking space is also provided. Heavy, durable top tooling.

Cat. No.	Capacity (mL)	Rubber Stopper No.	Grad. Range (mL)	Grad. Interval (mL)	Approx. O.D. x Height (mm)	Qty/ Pk	Qty/ Cs
4980-10	10	00	5-10	5	31 x 50	_	12
4980-25	25	0	10-25	5	41 x 65	12	48
4980-50	50	1	20-50	10	51 x 78	12	48
4980-125	125	5	50-125	25	67 x 114	12	48
4980-250	250	6	50-200	25	82 x 132	12	48
4980-300	300	6	100-300	25	89 x 144	12	48
4980-500	500	7	100-500	50	101 x 176	6	36
4980-1L	1000	9	250-1000	50	129 x 216	6	24
4980-1XL	1500	9	400-1500	100	149 x 244	_	1
4980-2L	2000	10	600-1800	200	160 x 268	1	8
4980-4L	4000	10	1000-4000	500	206 x 360	1	4
4980-6L	6000	10	1500-6000	500	241 x 410	1	4
4980-PACI	KAssortmen	t Pack				5	1

*A convenience pack containing one each of the most popular sizes of Cat. No. 4980 flask. Designed for the low volume user, a case contains one each of five sizes; 50 mL, 125 mL, 250 mL, 500 mL, and 1L. Packaged in a partitioned carton for safe transit and storage.



4985 PYREX® Brand, Erlenmeyer, Screw Cap, Graduated

These Erlenmeyer flasks with phenolic screw caps are ideal for culturing, mixing and storing media. Impact resistant caps are equipped with cemented-in, inert white rubber liners which are resistant to steam sterilization. Flasks are graduated and include marking space.

Cat. No.	Capacity (mL)	G.P.I. Thread Finish	Grad. Range (mL)	Grad. Interval (mL)	Approx. O.D. x Height (mm)	Qty/ Pk	Qty/ Cs
4985-50	50	24-410	20-50	10	50 x 78	12	24
4985-125	125	24-410	50-125	25	68 x 105	12	24
4985-250	250	38-430M	50-200	25	81 x 135	6	24
4985-500	500	38-430M	100-500	50	102 x 186	6	24
4985-1L	1000	38-430M	250-1000	50	128 x 218	6	12

For cap only, see Cat. No. 9999.

4995 PYREX Brand, Erlenmeyer, Wide-Mouth, Screw Cap, Graduated

Features a convenient single size plug-seal cap. Wide, 29mm neck opening makes it easy to use larger volume serological pipets. Ideal product for all media prep and storage needs. Can be used as vented culture flask when optional membrane cap is used.

Cat. No.	Description	Approx. O.D. x Height (mm)	Qty/Cs
4995-250	Flask	81 x 140	6
4995-500	Flask	102 x 185	6
4995-1L	Flask, 1000 mL	128 x 225	6
4995-2L	Flask, 2000 mL	160 x 268	1
4995-4L	Flask, 4000 mL	206 x 335	1
4995-6L	Flask, 6000 mL	235 x 395	1

For replacement caps, O-Rings or Vented Membrane Cap, see Cat. No. 1395.

5000 PYREX Brand, Erlenmeyer, Narrow Mouth, § Joint, Graduated

A range of Erlenmeyer flasks with joints. For convenience, these flasks are graduated to show approximate capacity.

Cat. No.	Capacity (mL)	Joint	Approx. O.D. x Height (mm)	Qty/Pk	Qty/Cs
5000-50	50	19/38	48x98	_	1
5000-125	125	24/40	67 x 120	6	12
5000-250	250	24/40	81 x 161	6	12
5000-500*	500	24/40	101 x 198	6	12
5000-1L	1000	24/40	129 x 233	1	12

*Reference ASTM E-123.

5020 PYREX Brand, Erlenmeyer, Narrow Mouth, PYREX \$ Stopper, Graduated

For convenience, these flasks are graduated to show approximate capacity. The 25, 50 and 125 mL flasks are satisfactory for use as a weighing bottle.

Cat. No.	Description	Capacity (mL)	Approx. O.D. x Height (mm)	Stopper No.	Qty/Pk	Qty/Cs
5020-25	Complete	25	40 x 92	16	6	12
5020-50	Complete	50	48 x 101	19	_	12
5020-125	Complete	125	68 x 136	22	6	12
5020-250	Complete	250	81 x 171	27	6	12
5020-500	Complete	500	101 x 215	32	1	8
5020-1L	Complete	1000	129 x 241	32	1	6

For stopper only, see Cat. No. 7650.













55020 PYREX® Brand, Low Actinic, Erlenmeyer, Narrow Mouth, PYREX \$ Stopper

Low actinic stained glass provides protection for materials sensitive to light. The protective color is an integral part of the flask, which retains the mechanical strength, chemical stability and thermal resistance of PYREX Brand labware.

Cat. No.	Description	Capacity (mL)	\$ Stopper No.	Qty/Cs
55020-250	Complete	250	27	1

5100 PYREX Brand, Erlenmeyer, Heavy Duty Rim, Wide Mouth, Graduated

A wide mouth flask especially recommended for use as a titration flask. For convenience, these flasks are graduated to show the approximate capacity and have an extra large marking spot.

Cat. No.	Capacity (mL)	Rubber Stopper No.	Grad. Range (mL)	Grad. Interval (mL)	Qty/Pk	Qty/Cs
5100-125	125	6	50-125	25	12	48
5100-250	250	8	50-200	25	12	48
5100-500	500	10	100-500	50	6	36
5100-1L	1000	11	250-1000	50	6	24
5100-2L	2000	13	400-1800	100	1	8

5320 PYREX Brand, Filtering, Heavy Wall, Graduated

These flasks, without tubulation, are blown in special molds, in shapes designed to give maximum mechanical strength. These flasks are graduated to show their approximate capacity. Marked "Filter Flask" to avoid confusion with similar sizes of Erlenmeyer flasks. All flasks have permanent white enamel graduations and marking spots.

Cat. No.	Capacity (mL)	Grad. Range (mL)	Grad. Interval (mL)	Rubber Stopper No.	Approx. O.D. x Height (mm)	Qty/ Pk	Qty/ Cs
5320-250	250	75-250	25	6	84 x 146	6	18
5320-500	500	150-500	50	7	106 x 184	6	18
5320-1L	1000	300-1000	50	8	137 x 238	6	12
5320-2L	2000	600-1800	200	9	168 x 292	1	12
5320-4L	4000	1500-3500	500	12	198 x 372	1	6

5340 PYREX Brand, Filtering, Heavy Wall, Tubulation, Graduated

These flasks, with tubulation, are blown in special molds, in shapes designed to give maximum mechanical strength. For convenience, the flasks are graduated to show approximate capacity. The neck finish affords an excellent fit for rubber stoppers. Tubulation O.D. on sizes up to 1000 mL is 10mm. Tubulation O.D. for 2000 mL and 4000 mL is 12.5 mm.

Cat. No.	Capacity (mL)	Grad. Range (mL)	Grad. Interval (mL)	Rubber Stopper No.	Approx. O.D. x Height (mm)	Qty/Pk	Qty/Cs
5340-250	250	75-250	25	6	84 x 146	6	18
5340-500	500	150-500	50	7	106 x 184	6	18
5340-1L	1000	300-1000	50	8	137 x 238	6	12
5340-2L	2000	600-1800	200	9	168 x 292	1	12
5340-4L	4000	1500-3500	500	12	198 x 356	1	6



65340 PYREXPLUS® Brand, Filtering, Heavy Wall, Protective Coating,* Tubulation, Graduated

Flask features a protective PVC coating for longer product life and safety. Protective coating helps prevent glass from shattering and reduces spills. Autoclavable (121°C) and resistant to thermal shock. For convenience, the flasks are graduated to show approximate capacity. Tubulation O.D. is 10mm on sizes up thru 1000 mL. Tubulation O.D. is 12.5 mm on 2000 and 4000 mL sizes. The tubulation is not coated to allow easy connection of standard size tubing.

Cat. No.	Capacity (mL)	Grad. Range (mL)	Grad. Interval (mL)	Rubber Stopper No.	Approx. O.D. x Height (mm)	Qty/Pk	Qty/Cs
65340-250	250	75-250	25	6	84 x 146	_	6
65340-500	500	150-500	50	7	106 x 184	_	6
65340-1L	1000	300-1000	50	8	137 x 238	_	6
65340-2L	2000	600-1800	200	9	168 x 292	1	4
65340-4L	4000	1500-3500	500	12	198 x 356	1	2

Do not place over direct heat or flame. Do not heat above 121°C moist heat or 110°C dry heat. *Covered by U.S. Patent #4940613.

5341 PYREX® Brand, Filtering, Heavy Wall, Replaceable Tubulations

This filtering flask is a standard PYREX Brand heavy wall filtering flask into which is seated a bent, poly tubulation in a grommet. Should the flask be upset, the grommet acts as a shock absorber.All flasks have permanent white enamel graduations and marking spots. The tubulation O.D. is 12.5 mm.

Cat. No.	Description	Capacity (mL)	Rubber Stopper No.	Approx. O.D. x Height (mm)	Qty/ Pk	Qty/ Cs
5341-250	Complete	250	6	84 x 146	_	1
5341-500	Complete	500	7	106 x 184	_	1
5341-1L	Complete	1000	8	137 x 238	6	12
5341-2L	Complete	2000	9	168 x 292	1	6
5341-4L	Complete	4000	12	198 x 356	1	4
5341-PTO	Poly Tubulation with Grommet	_	_	_	_	6

5342 PYREX Brand, Filtering, Heavy Wall, Graduated, Quick-Release Hose Connector

This filtering flask is a standard PYREX brand heavy wall filtering flask with a quick-release connector designed to accommodate ¹/₄" ID tubing, not included. For convenience, the flasks are graduated to show approximate capacity.

Cat. No.	Capacity (mL)	Grad. Range (mL)	Grad. (mL) Interval	Approx. O.D. x Height (mm)	Stopper No.	Qty/Pk	Qty/Cs
5342-250	250	75-250	25	84 x 146	6	6	18
5342-500	500	150-500	50	106 x 184	7	6	18
5342-1L	1000	300-1000	50	137 x 238	8	6	12
5342-2L	2000	600-1800	200	168 x 292	9	1	6
5342-4L	4000	1500-3500	500	198 x 356	12	1	6

5360 PYREX Brand, Filtering, Micro, Tubulation

These small filtering flasks are recommended for microchemical use. All flasks have permanent white enamel marking spots.

Cat. No.	Capacity (mL)	Tubl. O.D. (mm)	Rubber Stopper No.	Approx. O.D. x Height (mm)	Qty/Pk	Qty/Cs
5360-25	25	8	3	40 x 75	6	18
5360-50	50	8	4	51 x 85	6	18
5360-125	125	10	5	70 x 110	6	18









5370 PYREX® Brand, Flask Body, Reaction, Cylindrical

Flask has an inside diameter of 4 inches (approx. 100 mm) and round bottom. Upper end is tooled to obtain a thickened portion and flat top. Top is finely ground to provide for a leak-resistant fit with cover Cat. No. 5390. Flange O.D. is 135 mm.

Cat. No.	Capacity (mL)	Approx. O.D. x Height (mm)	Qty/Cs
5370-500	500	114 x 118	1
5370-1L	1000	114 x 175	1
5370-1XL	1500	114 x 205	1
5370-2L	2000	114 x 285	1
5370-3L	3000	114 x 400	1

5380 PYREX Brand, Flask Body, Reaction, Spherical

Flask has a spherical body and a neck portion that has an inside diameter of 4 inches. Upper end of neck is tooled to obtain a thickened portion and flat top. Top is finely ground to provide for a leak-resistant fit with cover Cat. No. 5390

Cat. No.	Capacity (mL)	Approx. O.D. x Height (mm)	Qty/Cs
5380-2L	2000	160 x 230	1
5380-3L	3000	185 x 255	1
5380-5L	5000	220 x 290	1
5380-12L	12000	295 x 365	1
5380-22L	22000	350 x 420	1
5380-50L	50000	460 x 530	1

5390 PYREX Brand, Cover, Reaction Flask, Three Neck, § Joints

Cover for flask Cat. Nos. 5370 and 5380. Center neck and two side necks are 180° apart. All necks have full length **\$** outer joint. The inside diameter at bottom cover is 4 inches, and this end is tooled to obtain a thickened outwardly tapered portion with flat bottom. Bottom is finely ground for a leak-resistant fit with a flask.

Cat. No.	Center Neck \$ Joint	Side Neck \$ Joint	Approx. O.D. x Height (mm)	Qty/Cs
5390-2424	24/40	24/40	135 x 115	1
5390-2924	29/42	24/40	135 x 125	1
5390-2929	29/42	29/42	135 x 125	1

5392 PYREX Brand, Cover, Reaction Flask, Four Neck, § Joints

Visit www.corning.com/lifesciences for a complete listing of worldwide distributors.



Cover for flask Cat. Nos. 5370 and 5380. Center neck and three side necks are 120° apart. All four necks have full length **\$** outer joints. The bottom of cover is similar to Cat. No. 5390 with inside diameter of 4 inches (approx. 100 mm), and finished for strong leak-resistant fit with a flask.

Cat. No.	Center Neck \$ Joint	Side Neck \$ Joint	Approx. O.D. x Height (mm)	Qty/Cs
5392-2424	24/40	24/40	135 x 125	1
5392-2924	29/42	24/40	135 x 130	1
5392-2929	29/42	29/42	135 x 120	1





5394 PYREX[®] Brand, Cover, Reaction Flask, Four Neck, § Joints

Cover for flask Nos. 5370 and 5380. Center neck and three side necks, all with full length \$ outer joint. Two of the side necks are 180° apart, while the third one, with a \$ 10/30 joint, is equidistant from the other two. The bottom cover has inside diameter of 4 inches (approx. 100 mm), and has a tooled portion at the end to obtain a thickened outwardly tapered finish with finely ground flat bottom.

Cat. No.	Center Neck \$ Joint	Two Side Neck \$ Joint	Approx. O.D. x Height (mm)	Qty/Cs
5394-2424	24/40	24/40	135 x 125	1
5394-2924	29/42	24/40	135 x 125	1
5394-2929	29/42	29/42	135 x 125	1



5398 PYREX Brand, Clamp, Reaction Flask

For use with any combination of flask body and cover, Cat. Nos. 5370 and 5380. Clamp is made of aluminum, designed to allow the clamp to be removed without disturbing either cover or body of reaction flask. Lower half has an extension bar for clamping to a suitable supporting stand or lattice framework.

Cat. No.	Qty/Cs
5398-C	1

5400 PYREX Brand, Iodine Determination, Pyrex \$ Stopper

PYREX brand iodine determination flasks are blown in specially designed molds, thereby insuring uniformity and proper contour. The stopper projects above the liquid seal trough to facilitate removal.

Cat. No.	Capacity (mL)	Stopper No.	Approx. O.D. x Height (mm)	Qty/Pk	Qty/Cs
5400-125	125	22	66 x 146	6	12
5400-250	250	22	81 x 184	1	8
5400-500	500	22	101 x 220	_	6

Reference: ASTM D-29 and D-555. See Cat. No. 7640N for stopper only.

5420 PYREX Brand, Kjeldahl, Round Bottom, Long Neck



Of all the common laboratory test methods, the Kjeldahl method for determining nitrogen subjects the boiling flask to the most severe thermal and chemical abuse. These Kjeldahl flasks, specially styled, have tooled finished necks for extra strength and uniform stopper fit. Wall thickness is controlled to offer the optimum balance between thermal shock and chemical resistance. Can be used in ASTM E-258 procedure. Care must be taken to ensure the bottoms of the flasks do not come in contact with the heating elements. Most Kjeldahl equipment manufacturers have ring supports for this purpose.

Cat. No.	Capacity (mL)	Rubber Stopper No.	Approx. O.D. x Height (mm)	Qty/Pk	Qty/Cs
5420-100	100	2	55 x 210	6	24
5420-300	300	5	79 x 298	6	24
5420-500	500	6	101 x 324	6	24
5420-800	800	7	117 x 365	6	18

Reference: ASTM E-1377.

5440 PYREX Brand, Kjeldahl, Micro, Round Bottom, Long Neck

Flask, without tooled neck, is suitable for multiple micro digestions. Care must be taken to ensure the bottoms of the flasks do not come in contact with the heating elements. Most Kjeldahl equipment manufacturers have ring supports for this purpose.

Cat. No.	Capacity (mL)	Rubber Stopper No.	Approx. O.D. x Height (mm)	Qty/Pk	Qty/Cs
5440-30	30	0	40 x 180	6	18
Reference: ASTN	I E-147.				







5580 PYREX® Brand, Volumetric, Class A, Snap-Cap

The strength of these flasks has been increased appreciably through machine-blown bodies to which are sealed heavy-beaded, heavy-tubing necks, tooled for snap-cap fit. The graduation line is sharp and permanent and large white block letters make the inscription easy to read. The 1mL and 2mL sizes are test tube shaped. The 10 mL through 2000 mL sizes are supplied with snap-caps.

5580-1* 1 5580-2* 2 5580-10 10 5580-25 23 5580-50 50 5580-100 10	0.01			Qty/Pk	Qty/Cs
5580-10 10 5580-25 25 5580-50 50	0.01	10 x 55	_	6	12
5580-25 25 5580-50 50	0.01	9 x 85	_	6	12
5580-50 50	0.02	28 x 78	10	_	12
	5 0.03	40 x 100	25	6	12
5580-100 10	0.05	51 x 130	50	6	12
	0.08	60 x 160	100	6	12
5580-200 20	0 0.10	74 x 198	200	6	12
5580-250 25	0 0.12	78 x 225	250	6	12
5580-500 50	0 0.20	100 x 259	500	6	12
5580-1L 100	0.30	125 x 310	1000	1	6
5580-2L 200	0.50	158 x 357	2000	1	4

*No snap-caps for 1mL and 2mL sizes.

For snap-caps only, see Cat. No. 7666.

5600 PYREX Brand, Lifetime Red[™], Volumetric, Class A, Snap-Cap, Graduated, Calibrated "To Contain"

The capacity mark is a fine line etched through a narrow red band into clear glass, making a filler unnecessary and giving high legibility, accuracy, and permanence. Snap-caps supplied with all sizes.

Cat. No.	Capacity (mL)	Tol. (± mL)	Approx. O.D. x Height (mm)	Snap-Cap No.	Qty/Pk	Qty/Cs
5600-25	25	0.03	40 x 100	25	6	12
5600-50	50	0.05	51 x 130	50	6	12
5600-100	100	0.08	60 x 160	100	6	12
5600-200	200	0.10	74 x 198	200	6	12
5600-250	250	0.12	78 x 225	250	6	12
5600-500	500	0.20	100 x 259	500	6	12
5600-1L	1000	0.30	125 x 310	1000	1	6
5600-2L	2000	0.50	158 x 357	2000	1	4



See Cat. No. 7666 for snap cap.

5630 PYREX Brand, Volumetric, Class A, Micro, Hexagonal Base, PYREX \$ Stopper



Volumetric flasks for microchemical work, sizes 1 through 5 mL, are designed in accordance with the recommendations of the Committee of Microchemical Apparatus, Analytical Division of the A.C.S. To improve the stability of this small flask, a hexagonal base, similar to those on all cylinders, has been added. The graduation line is shart and permanent. The white markings are easy to read.

Cat. No.	Capacity (mL)	Tol. (± mL)	Approx. O.D x Height (mm)	Stopper No.	Qty/Pk	Qty/Cs
5630-1	1	0.01	8 x 68	8	_	12
5630-2	2	0.015	12 x 71	8	_	12
5630-5	5	0.02	17 x 80	8	_	12
5630-10	10	0.02	20 x 105	9	_	12
5630-25	25	0.03	29 x 132	9	6	12

For stoppers only, see Cat. No. 7650. Reference: ASTM E-237.



5631 PYREX® Brand, Volumetric, Class A, Corning Certified and Serialized, Micro, PYREX Stopper

Calibrated to Class A Tolerance and individually serialized and supplied with a Certificate of Identification and Capacity. To improve the stability of this flask, a hexagonal base has been added. The graduation line is sharp and permanent and the white markings are easy to read. Each flask features a PYREX stopper.

Cat. No.	Capacity (mL)	Tol. (± mL)	Approx. O.D x Height (mm)	Stopper No.	Qty/Cs
5631-1	1	0.01	8 x 68	8	6
5631-2	2	.015	12 x 71	8	6
5631-5	5	0.02	17 x 80	8	6
5631-10	10	0.02	20 x 105	9	6
5631-25	25	0.03	29 x 132	9	6

For stoppers only, see Cat. No. 7650.

5635 PYREX Brand, Flask, Volumetric, Class A, Wide Mouth, Heavy Duty, PYREX \$ Stopper

Designed for microchemical work. The heavy duty, wide mouth facilitates filling and mixing. Easy to read graduation line is sharp and permanent. Supplied with interchangeable standard taper ground glass stoppers.

Cat. No.	Capacity) (mL	Tol. (± mL)	Approx. O.D. x Height (mm)	₹ Stopper No.	Qty/Cs
5635-10	10	0.02	48 x 135	13	6
5635-25	25	0.03	40 x 100	13	6
5635-50	50	0.05	51 x 130	13	6
5635-100	100	0.08	66 x 160	16	6
5635-200	200	0.10	72 x 170	19	6
5635-250	250	0.12	87 x 180	19	6

For replacement stopper only, see Cat. No. 7650-13.

55635 PYREX Brand, Low Actinic, Volumetric, Class A, Wide Mouth, Heavy Duty, PYREX Stopper

Low actinic stained glass provides protection for materials sensitive to light. The protective color is an integral part of the flask, which retains the mechanical strength, chemical stability and thermal resistance of the PYREX brand labware. The heavy duty, wide mouth accommodates pipet filling and mixing. Easy to read graduation line is sharp and permanent. Designed for microchemical work and calibrated to Class A Tolerance. Each flask features a PYREX stopper.

Cat. No.	Capacity (mL)	Approx. O.D. x Height (mm)	Stopper No.	Qty/Cs
55635-25	25	40 x 100	13	6
55635-50	50	51 x 130	13	6
55635-100	100	65 x 160	16	6
55635-250	250	85 x 180	19	6
55635-25FO	25	40 x 100	13	6
55635-50FO	50	51 x 130	13	6

For stoppers only, see Cat. No. 7650.





5640 PYREX® Brand, Volumetric, Class A, PYREX § Stopper

The strength of these flasks has been increased appreciably through machine-blown bodies to which are sealed heavy-tubing necks tooled for **\$** glass stoppers. The graduation line is sharp and permanent and large white block letters make the inscription easy to read. The 1 mL and 2 mL sizes are test tube shaped. Sizes 3L thru 6L have pennyhead **\$** stoppers.

Cat. No.	Description	Capacity (± mL)	Tol. (mL)	Approx. O.D. x Height (mm)	§ Stopper No.	Qty/ Pk	Qty/ Cs
5640-1	Complete	1	0.01	9 x 79	8	_	12
5640-2	Complete	2	0.015	9 x 114	8	_	12
5640-5	Complete	5	0.02	26 x 91	8	_	12
5640-10	Complete	10	0.02	28 x 99	9	_	12
5640-25	Complete	25	0.03	40 x 121	9	6	12
5640-50	Complete	50	0.05	51 x 151	9	6	12
5640-100	Complete	100	0.08	60 x 181	13	6	12
5640-200	Complete	200	0.10	74 x 214	13	6	12
5640-250	Complete	250	0.12	78 x 252	16	6	12
5640-500	Complete	500	0.20	100 x 287	19	6	12
5640-1L	Complete	1000	0.30	125 x 342	22	1	6
5640-2L	Complete	2000	0.50	158 x 388	27	1	4
5640-3L	Complete	3000	1.0	180 x 440	32	_	1
5640-4L	Complete	4000	1.0	205 x 480	38	_	1
5640-5L	Complete	5000	1.5	225 x 510	38	_	1
5640-6L	Complete	6000	2.0	230 x 550	38	_	1
5640-10FO	Flask only	10	_	_	_	_	12
5640-25FO	Flask only	25	_	_	_	_	1
5640-50FO	Flask only	50	_	_	_	_	1
5640-100FO	Flask only	100	_	_	_	_	12
5640-200FO	Flask only	200	_	_	_	_	1
5640-250FO	Flask only	250	_	_	_	_	1
5640-500FO	Flask only	500	_	_	_	_	1
5640-1LFO	Flask only	1000	_	_	_	_	1

For stopper only on sizes 1 mL thru 2L, see Cat. No. 7650; for sizes 3L thru 6L, see Cat. No. 7660.

55640 PYREX Brand, Low Actinic, Volumetric, Class A, PYREX \$ Stopper



Low actinic stained glass provides protection for materials sensitive to light. The protective color is an integral part of the flask, which retains the mechanical strength, chemical stability and thermal resistance of PYREX Brand labware.

Cat. No.	Capacity (mL)	Tol. ± (mL)	Approx. O.D. x Height (mm)	§ Stopper No.	Qty/Pk	Qty/Cs
55640-10	10	0.02	28 x 99	9	_	12
55640-25	25	0.03	40 x 121	9	6	12
55640-50	50	0.05	51 x 151	9	6	12
55640-100	100	0.08	60 x 181	13	6	12
55640-200	200	0.1	74 x 214	13	6	12
55640-200FO	200	0.1	74 x 214	13	6	12
55640-250	250	0.12	78 x 252	16	6	12
55640-250FO	250	0.12	78 x 252	16	6	12
55640-500	500	0.20	100 x 287	19	_	1
55640-1L	1000	0.30	125 x 342	22	_	1
55640-2L	2000	0.15	158 x 388	27	_	1

65640 PYREXPLUS[®] Brand, Volumetric, Class A, Protective Coating*, PYREX[®] \$ Stopper

Flask features a protective PVC coating for longer product life and safety. Protective coating helps prevent glass from shattering and reduces spills. Autoclavable (121°C) and resistant to thermal shock. The graduation mark is easy to read. Supplied with **\$** PYREX stopper.

Cat. No.	Description	Capacity (mL)	Tol. (± mL)	Approx. O.D. x Height (mm)	Stopper No.	Qty/Pk	Qty/Cs
65640-100	Complete	100	0.08	60 x 181	13	6	12
65640-200	Complete	200	0.10	74 x 214	13	6	12
65640-250	Complete	250	0.12	78 x 252	16	6	12
65640-500	Complete	500	0.20	100 x 287	19	6	12
65640-1L	Complete	1000	0.30	125 x 342	22	1	4
65640-2L	Complete	2000	0.50	158 x 388	27	1	2

For stopper only, see Cat. No. 7650. Do not place over direct heat or flame. Do not heat above 121°C moist heat or 110°C dry heat. *Covered by U.S. Patent #4940613.

5641 PYREX[®] Brand, Volumetric, PYREX § Stopper

Economy flasks designed for those that do not require the precision accuracy of our Class A capacity flasks. Capacity tolerances are twice those specified for Class A volumetric ware. The graduation line is sharp and permanent; large white block letters make inscriptions easy to read. Supplied with interchangeable **\$** ground glass stoppers.

Cat. No.	Capacity (mL)	Tol. (± mL)	Approx. O.D. x Height (mm)		Qty/Pk	Qty/Cs
5641-10	10	0.04	28 x 99	9	_	12
5641-25	25	0.06	40 x 121	9	6	12
5641-50	50	0.10	51 x 151	9	6	12
5641-100	100	0.16	60 x 181	13	6	12
5641-200	200	0.20	74 x 214	13	6	12
5641-250	250	0.24	78 x 252	16	6	12
5641-500	500	0.40	100 x 287	19	6	12
5641-1L	1000	0.60	125 x 342	22	1	6
5641-2L	2000	1.0	158 x 388	27	1	4
P . 1	C . N. 7(50					

For stopper only, see Cat. No. 7650.

5642 PYREX Brand, Volumetric, Class A, Polyethylene Stopper

The strength of these flasks has been increased appreciably through machine-blown bodies to which are sealed heavy-beaded, heavy-tubing necks, tooled for polyethylene stopper. The stopper is made with a closed bottom and is of linear high density polyethylene to conform to \$ stopper dimensions. The graduation line is sharp and permanent and large white block letters make the inscription easy to read. The 2 mL size is test tube shaped.

Cat. No.	Capacity (mL)	Tol. (± mL)	Approx. O.D. x Height (mm)	Stopper No.	Qty/Pk	Qty/Cs
5642-5	5	0.02	26 x 91	8	_	1
5642-10	10	0.02	28 x 99	9	_	12
5642-25	25	0.03	40 x 121	9	6	12
5642-50	50	0.05	51 x 151	9	6	12
5642-100	100	0.08	60 x 181	13	6	12
5642-200	200	0.10	74 x 214	13	6	12
5642-250	250	0.12	78 x 252	16	6	12
5642-500	500	0.20	100 x 287	19	6	12
5642-1L	1000	0.30	125 x 342	22	1	6
5642-2L	2000	0.50	158 x 388	27	1	4

For stopper only, see Cat. No. 7624.









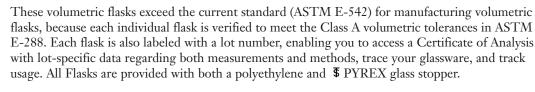
5644 PYREX[®] Brand, Volumetric, Class A, PTFE Stopper

The strength of the flasks have been significantly increased through machine-blown bodies, which are sealed to heavy-tubing necks. The graduation line is sharp and permanent. Large white block letters make the inscription easy to read. Supplied with PTFE color-coded, keyhole stoppers.

$\begin{array}{c ccccccccccccccccccccccccccccccccccc$	Cat. No.	Capacity (mL)	Tol. (± mL)	Approx. O.D. x Height (mm)	Stopper No.	Qty/Pk	Qty/Cs
$\begin{array}{c ccccccccccccccccccccccccccccccccccc$	5644-2	2	0.015	9 x 114	8	_	12
5644-25 25 0.03 40 x 121 9 6 12 5644-50 50 0.05 51 x 151 9 6 12 5644-100 100 0.08 59 x 181 13 6 12 5644-200 200 0.10 74 x 219 13 6 12 5644-200 200 0.10 74 x 219 13 6 12 5644-250 250 0.12 78 x 252 16 6 12 5644-500 500 0.20 100 x 287 19 6 12 5644-1L 1000 0.30 125 x 342 22 1 6	5644-5	5	0.02	26 x 91	8	_	12
$\begin{array}{c ccccccccccccccccccccccccccccccccccc$	5644-10	10	0.02	28 x 99	9	_	12
5644-100 100 0.08 59 x 181 13 6 12 5644-200 200 0.10 74 x 219 13 6 12 5644-250 250 0.12 78 x 252 16 6 12 5644-500 500 0.20 100 x 287 19 6 12 5644-1L 1000 0.30 125 x 342 22 1 6	5644-25	25	0.03	40 x 121	9	6	12
5644-200 200 0.10 74 x 219 13 6 12 5644-250 250 0.12 78 x 252 16 6 12 5644-500 500 0.20 100 x 287 19 6 12 5644-1L 1000 0.30 125 x 342 22 1 6	5644-50	50	0.05	51 x 151	9	6	12
5644-250 250 0.12 78 x 252 16 6 12 5644-500 500 0.20 100 x 287 19 6 12 5644-1L 1000 0.30 125 x 342 22 1 6	5644-100	100	0.08	59 x 181	13	6	12
5644-500 500 0.20 100 x 287 19 6 12 5644-1L 1000 0.30 125 x 342 22 1 6	5644-200	200	0.10	74 x 219	13	6	12
5644-1L 1000 0.30 125 x 342 22 1 6	5644-250	250	0.12	78 x 252	16	6	12
	5644-500	500	0.20	100 x 287	19	6	12
5644-2L 2000 0.50 158 x 388 27 1 4	5644-1L	1000	0.30	125 x 342	22	1	6
	5644-2L	2000	0.50	158 x 388	27	1	4

For stoppers only, see Cat. No. 7630.

5646 PYREX Brand, Volumetric, VERIFIED Class A, Polyethylene and § Glass Stoppers



Cat. No.	Capacity (mL)	Tol. (± mL)	Approx. O.D. x Height (mm)	Stopper No.	Qty/Pk	Qty/Cs
5646-5	5	0.02	26 x 91	8	1	12
5646-10	10	0.02	28 x 99	9	1	12
5646-25	25	0.03	40 x 121	9	2	12
5646-50	50	0.05	51 x 151	9	2	12
5646-100	100	0.08	60 x 181	13	2	12
5646-200	200	0.10	74 x 214	13	2	12
5646-250	250	0.12	78 x 252	16	2	12
5646-500	500	0.20	100 x 287	19	2	12
5646-1L	1000	0.30	125 x 342	22	6	6
5646-2L	2000	0.50	158 x 388	27	4	4



5650 PYREX Brand, Volumetric, Class A, Screw Cap

These PYREX volumetric flasks conform to Class A capacity tolerances prescribed by ASTM. To facilitate transfer of crystals, salts, and powders, the open end has been expanded on the 25 mL and 50 mL sizes. The standard 18-410 G.P.I. thread screw caps have a durable cone-shaped polyethylene liner.

Cat. No.	Description	Capacity (mL)	Tol. (± mL)	Approx. O.D. x Height (mm)	G.P.I. Thread Finish	Qty/Pk	Qty/Cs
5650-25	Complete	25	0.03	40 x 100	18-410	2	12
5650-50	Complete	50	0.05	50 x 130	18-410	2	12
5650-100	Complete	100	0.08	60 x 160	18-410	2	12
5650-18CO	Cap only	_	_	_	18-410	1	12





5655 PYREX® EZ Access™ Volumetric Screw Cap Flasks - 5655 Series

These heavy walled volumetric flasks are designed for extra durability and ease of use. The wide funnel-like screw top plus the wide neck design allows for easy filling and mixing of various materials into solution. This extra wide neck also allows access to larger capacity pipets. For added convenience, one size of the GL-32 chemical resistant, high temperature screw cap fits all flasks. This threaded cap with PTFE liner provides for a secure closure for leak proof storage of solutions. An additional extra large volume size is permanently screened onto the flask body for easy volume identification.

These flasks are calibrated "to contain" and designed to meet Class A, ASTM tolerances for volumetrics. They are Lot Traceable* with certificates of compliance available in print: click on left navigational bar - contact us, then click on certificate of compliance.

Accessories include replacement GL-32 caps and GL-32HTSC caps for use with Septa.

*Lot traceable information includes the date that the flask was fabricated, decorated, calibrated, and packed. Note: Other available caps are Cat. No.s 1395-32HTC, 1395-32HTSC, 1395-32SS and 1395-32TS.

Cat. No.	Description	Capacity (mL)	y Tol. (± mL)	Approx. Thread Size	O.D. x Height (mm)	Qty/ Cs
5655-50	Class A, Heavy Duty, Screw Cap, Funnel Top	50	0.05	GL-32	48 x 135	1
5655-100	Class A, Heavy Duty, Screw Cap, Funnel Top	100	0.08	GL-32	64 x 180	1
5655-200	Class A, Heavy Duty, Screw Cap, Funnel Top	200	0.10	GL-32	76 x 225	1
5655-250	Class A, Heavy Duty, Screw Cap, Funnel Top	250	0.12	GL-32	86 x 225	1
5655-500	Class A, Heavy Duty, Screw Cap, Funnel Top	500	0.20	GL-32	102 x 260	1
5655-1L	Class A, Heavy Duty, Screw Cap, Funnel Top	1000	0.30	GL-32	132 x 315	1

5660 PYREX Brand, Lifetime Red[™], Volumetric, Class A, PYREX § Stopper

The capacity mark is a fine line etched through a narrow red band into clear glass, making a filler unnecessary and giving high legibility, accuracy and permanence. With \$ stopper. Calibrated "to contain."

Cat. No.	Description	Capacity (mL)	Tol. (± mL)	Approx. O.D. x Height (mm)	\$ Stopper No.	Qty/Pk	Qty/Cs
5660-25	Complete	25	0.03	40 x 122	9	6	12
5660-50	Complete	50	0.05	51 x 152	9	6	12
5660-100	Complete	100	0.08	60 x 182	13	6	12
5660-200	Complete	200	0.10	74 x 214	13	6	12
5660-250	Complete	250	0.12	78 x 253	16	6	12
5660-500	Complete	500	0.20	100 x 289	19	6	12
5660-1L	Complete	1000	0.30	125 x 344	22	1	6
5660-2L	Complete	2000	0.50	158 x 309	27	1	4



For stopper only, see Cat. No. 7650.

5671 PYREX Brand, Volumetric, Class A, TC/TD, Square, PTFE Stopper

Like the 5670 flask but Calibrated "To Contain" and "To Deliver." The graduation lines are sharp and permanent with large white block letters make the inscription easy to read. Flask is supplied with a PTFE stopper.

Cat. No.	Capacity (mL)	Tol. (± mL)	Approx. O.D. x Height (mm)	Stopper No.	Qty/Cs
5671-900	900	0.30	86 x 330	22	1

For stopper only, see Cat. No. 7630.





5680 PYREX® Brand, Volumetric, Class A, Corning Certified and Serialized, PYREX § Stopper

Calibrated to Class A tolerances in accordance with ASTM E-542 and E-288. Each flask is individually serialized and supplied with a Certificate of Identification and Capacity, traceable to NIST standards. The graduation line is sharp and permanent and large white block letters make the inscription easy to read. Supplied with a **\$** stopper.

Description	Capacity (mL)	Tolerance (± mL)	Approx. O.D. x Height (mm)	Stopper No.	Qty/Cs
Complete	10	0.02	28 x 99	9	1
Complete	25	0.03	40 x 122	9	1
Complete	50	0.05	51 x 152	9	1
Complete	100	0.08	60 x 182	13	1
Complete	200	0.10	74 x 214	13	1
Complete	250	0.12	78 x 253	16	1
Complete	500	0.20	100 x 288	19	1
Complete	1000	0.30	125 x 344	22	1
Complete	2000	0.50	158 x 390	27	1
-	Complete Complete Complete Complete Complete Complete Complete Complete	Description(mL)Complete10Complete25Complete50Complete100Complete200Complete250Complete500Complete500Complete1000	Description (mL) (± mL) Complete 10 0.02 Complete 25 0.03 Complete 50 0.05 Complete 100 0.08 Complete 200 0.10 Complete 250 0.12 Complete 500 0.20 Complete 1000 0.30	Description (mL) $(\pm mL)$ Height (mm)Complete100.0228 x 99Complete250.0340 x 122Complete500.0551 x 152Complete1000.0860 x 182Complete2000.1074 x 214Complete2500.1278 x 253Complete5000.20100 x 288Complete10000.30125 x 344	Description(mL)(\pm mL)Height (mm)No.Complete100.02 28×99 9Complete250.03 40×122 9Complete500.05 51×152 9Complete1000.08 60×182 13Complete2000.10 74×214 13Complete2500.12 78×253 16Complete5000.20100 $\times 288$ 19Complete10000.30125 $\times 344$ 22

For stopper only, see Cat. No. 7650.

55680 PYREX Brand, Low Actinic, Volumetric, Class A, Corning Certified and Serialized, PYREX § Stopper

Calibrated to Class A tolerances in accordance with ASTM E-542 and E-288. Each flask is individually serialized and supplied with a Certificate of Identification and Capacity, traceable to NIST standards. The graduation line is sharp and permanent and large white block letters make the inscription easy to read. Supplied with a **\$** stopper. Low actinic stained glass provides protection for materials sensitive to light. The protective color is an integral part of the flask, which retains the mechanical strength, chemical stability, and the thermal resistance of PYREX brand labware.

Cat. No.	Description	Capacity (mL)	Tolerance (± mL)	Approx. O.D. x Height (mm)	§ Stopper No.	Qty/Cs
55680-10	Complete	10	0.02	28 x 99	9	1
55680-25	Complete	25	0.03	40 x 122	9	1
55680-50	Complete	50	0.05	51 x 152	9	1
55680-100	Complete	100	0.08	60 x 182	13	1
55680-200	Complete	200	0.10	74 x 214	13	1
55680-250	Complete	250	0.12	78 x 253	16	1
55680-500	Complete	500	0.20	100 x 288	19	1
55680-1L	Complete	1000	0.30	125 x 344	22	1
55680-2L	Complete	2000	0.50	158 x 390	27	1



5780 PYREX Brand, Kohlrausch, Volumetric, Class A

With an enlarged neck, 200-mL size conforms to ASTM D-1665 requirements.

Cat. No.	Capacity (mL)	Tol. (± mL)	Approx. O.D. x Height (mm)	Qty/Cs
5780-100	100	0.08	59 x 160	1
5780-200	200	0.10	74 x 200	1





5820 PYREX® Brand, Class A, Mixing Volumetric Flask

The upper bulb, located between the stopper and the capacity graduation is approximately onetenth the flask rated capacity. The 2L size upper bulb is only one-twentieth capacity. The additional bulb assists in the mixing of liquids or powders when shaken.

Cat. No.	Capacity (mL)	Tol. ± (mL)	Approx. O.D. x Height (mm)	Stopper No.	Qty/Pk	Qty/Cs
5820-50	50	0.05	48 x 155	9	_	1
5820-100	100	0.08	60 x 185	13	6	12
5820-250	250	0.12	78 x 256	16	-	1
5820-500	500	0.20	100 x 322	19	_	1
5820-1L	1000	0.30	125 x 323	22	1	6
5820-2L	2000	0.50	158 x 397	27	_	1

For stopper only, see Cat. No. 7650.

5840 PYREX Brand, Volumetric, Phosphoric Acid, Wide Neck

For use in determining phosphoric acid in mixed fertilizer. Of heavy construction throughout and with a wide neck.

Cat. No.	Capacity (mL)	Tol. (± mL)	Approx. O.D. x Height (mm)	Qty/Pk	Qty/Cs
5840-200	200	0.18	74 x 152	6	12
5840-250	250	0.18	78 x 170	6	12



5860 PYREX Brand, Volumetric, Class A, Viscosimeter

Of rugged mold blown construction, the flask is calibrated in accordance with ASTM specifications. U.S. Bureau of Mines Technical Paper 323B, No. 30.41; A.A.S.H.O. No. T 72; and Gas Chemists Handbook, third edition, page 538. Reference: ASTM D-88 and E-102.

Cat. No.	Capacity (mL)	Tol. (± mL)	Approx. O.D. x Height (mm)	Qty/Cs
5860-60	60	0.05	53 x 91	12

FUNNELS

6060 PYREX Brand, Buchner, Perforated Plate

These funnels are suitable for vacuum filtration; however, the translucent plate should not be subjected to a pressure differential in excess of 1 atmosphere. The clear glass bodies afford visual examination during use and cleaning. The size number indicates filter paper diameters in millimeters.

Cat. No.	Approx. Size (mm)	Approx. Height Above Plate (mm)	Approx. Total Height (mm)	Stem O.D. x Height (mm)	Qty/Pk	Qty/Cs
6060-42X	42.5	50	150	10 x 75	1	6
6060-55	55.0	50	154	15 x 75	1	6
6060-90	90.0	90	240	20 x 100	_	1





36060 PYREX® Brand, Buchner, with Fritted Disc

These funnels are especially useful where filter paper would be attacked by the material being filtered. The disc should not be subjected to pressure differential in excess of 1 atmosphere. The top edge is beaded.

Cat. No.	Capacity (mL) and Porosity	Diam. of Disc (mm)	Approx. Height Above Disc (mm)	Approx. Stem Length x O.D. mm	Approx. Total Height (mm)	Qty/Pk	Qty/Cs
36060-2C	2C	10	30	31 x 7	70	1	9
36060-2F	2F	10	30	31 x 7	70	_	1
36060-2M	2M	10	30	31 x 7	70	1	9
36060-15C	15C	20	47	75 x 8	136	_	6
36060-15F	15F	20	47	75 x 8	136	3	6
36060-15M	15M	20	47	75 x 8	136	_	6
36060-30C	30C	30	47	75 x 8	139	_	6
36060-30F	30F	30	47	75 x 8	139	_	6
36060-30M	30M	30	47	75 x 8	139	_	6
36060-60C	60C	40	58	75 x 10	160	_	6
36060-60F	60F	40	58	75 x 10	160	_	6
36060-60M	60M	40	58	75 x 10	160	_	6
36060-150C	150C	60	50	75 x 15	154	_	4
36060-150F	150F	60	50	75 x 15	154	_	4
36060-150M	150M	60	50	75 x 15	154	_	4
36060-350C	350C	80	75	75 x 20	180	_	3
36060-350F	350F	80	75	75 x 20	180	_	3
36060-350M	350M	80	75	75 x 20	180	_	3
36060-600C	600C	90	90	100 x 20	229	_	3
36060-600F	600F	90	90	100 x 20	229	_	1
36060-600M	600M	90	90	100 x 20	229	_	3
36060-2LC	2000C	127	165	110 x 25	330	_	2
36060-2LF	2000F	127	165	110 x 25	330	_	1
36060-2LM	2000M	127	165	110 x 25	330	_	2
36060-3LC	3000C	152	175	110 x 25	355	_	1
36060-3LF	3000F	152	175	110 x 25	355	_	1
36060-3LM	3000M	152	175	110 x 25	355	-	1

6100 PYREX Brand, Plain 60° Angle, Long Stem, Large Size

Stems are approximately 15 mm O.D. by 150 mm (6") long.

Cat. No.	Approx. Top Inside Dia. (mm)	Approx. Length (mm)	Qty/Pk	Qty/Cs
6100-5	122	250	6	12
6100-6	147	272	6	12

6120 PYREX Brand, Plain 60° Angle, Short Stem, Large Size

Stems are approximately 15 mm O.D. by 100 mm (4") long.

Cat. No.	Approx. Top Inside Diam. (mm)	Approx. Length (mm)	Qty/Pk	Qty/Cs
6120-5	122	199	6	12
6120-6	147	228	6	12







6140 PYREX® Brand, Plain 60° Angle, Long Stem

These funnels have a beaded edge for strength. They are fabricated from blanks formed to a 60° angle, which permits accurate fitting of the filter paper, thus reducing filtering time. The stems are made of heavy wall tubing approximately 150 mm (6") long.

Cat. No.	Approx. Top Inside Diam. (mm)	Approx. Stem O.D. (mm)	Approx. Overall Length (mm)	Qty/Cs
6140-50	50	8	193	12
6140-65	65	8	206	12
6140-75	75	8	214	12
6140-100	100	9	236	6

6160 PYREX Brand, Fluted, 60° Angle, Long Stem

Have a strong beaded edge. These funnels are fabricated from blanks formed to a 60° angle. In addition, they have depressed inside flutings which further decrease filtering time.

Cat. No.	Approx. Top Inside Diam. (mm)	Approx. Stem Length x O.D. (mm)	Approx. Overall Length (mm)	Qty/Pk	Qty/Cs
6160-65	65	150 x 8	206	6	12
6160-75	75	150 x 8	214	_	12

6180 PYREX Brand, Fluted, 60° Angle, Short Stem

Supplied with short stems. Depressed inside flutings further decreases filtering time.

Cat. No.	Approx. Top Inside Diam. (mm)	Approx. Stem Length x O.D. (mm)	Approx. Overall Length (mm)	Qty/Pk	Qty/Cs
6180-50	50	65 x 8	108	12	48
6180-65	65	65 x 8	121	12	48
6180-75	75	75 x 8	139	12	48
6180-100	100	100 x 9	190	6	24

36210 PYREX Brand, Hirsch Type, Fritted Disc

This type is very useful in preparation work, or in making separations where it is necessary to wash the precipitate and redissolve with chemicals which would attack filter paper. The angle of the funnel body facilitates the removal of precipitates.

Cat. No.	Approx. Top Dia. (mm)	Porosity	Approx. Dia of Disc (mm)	Approx. Stem O.D. x Length (mm)	Approx. Length (mm)	Qty/Cs
36210-50C	50C	50C	20	8 x 75	118	1
36210-50M	50M	50M	20	8 x 75	118	1
36210-50F	50F	50F	20	8 x 75	118	1
36210-75C	75C	75C	30	8 x 70	139	1
36210-75M	75M	75M	30	8 x 70	139	1
36210-75F	75F	75F	30	8 x 70	139	1

6220 PYREX Brand, Plain Filling, Powder

With a short stem. For use in transferring powders or filling bottles.

Cat. No.	Approx. I.D. (mm)	Approx. Stem Length x O.D. (mm)	Total Length (mm)	Qty/Pk	Qty/Cs
6220-65	65	25 x 15	83	12	24
6220-75	75	30 x 17	94	12	24
6220-100	100	30 x 20	120	6	24
6220-125	125	35 x 25	132	6	12
6220-150	150	35 x 30	157	6	12















Of molded construction with bottom ground flat; for use in the sugar industries. All have 6 mm opening.

Cat. No.	Approx. I.D. (mm)	Approx. Length (mm)	Qty/Pk	Qty/Cs
6240-75	75	60	12	48
6240-100	100	82	_	1

6302 PYREX Brand, Squibb, Separatory, PYREX Stopper, Rotaflo® Stopcock

Features the Rotaflo stopcock and the strong, PYREX hollow stopper. A poly stopper is also included for your convenience. Stem O.D. is 10 mm.

Cat. No.	Size (mL)	Body Diam. (mm)	Total Length (mm)	₹ Stopper No.	Rotaflo Plug	Qty/Cs
6302-125	125	60	301	22	GP-3	1
6302-250	250	77	338	22	GP-3	1
6302-500	500	98	385	27	GP-6	1
6302-1L	1000	119	415	27	GP-6	1
6302-2L	2000	152	492	38	GP-6	1

For glass stopper only, see Cat. No. 7650. For poly stopper only, see Cat. No. 7624.

6305 PYREX Brand Funnel, Separatory, Squibb, PTFE Valve and Threaded Top

Improved Squibb type separatory funnel provides an unbreakable, all PTFE, valve and drip tip and has a screw thread closure at the top. Supplied complete with PTFE valve assembly and screw cap with PTFE faced silicone liner.

Cat. No.	Description (mL)	Capacity (mL)	Cap Size (mm)	Value Size (mm)	Qty/Cs
6305-60	Complete	60	32	2	1
6305-250	Complete	250	45	4	1
6305-500	Complete	500	45	4	1
6305-1L	Complete	1000	45	4	1
6305-2L	Complete	2000	45	6	1
6305-4L	Complete	4000	45	8	1
6305-60FO	Funnel Only	60	_	_	1
6305-500FO	Funnel Only	500	_	_	1
6305-2LFO	Funnel Only	2000	_	_	1
6305-6LFO	Funnel Only	6000	_	_	1
6305-6VO	Valve Bottom PTFE 6 mm	_	_	_	1
6305-8VO	Valve Bottom PTFE 8 mm	-	_	-	1

6340 PYREX Brand, Separatory, Globe Shape, PYREX § Stopper, § Stopcock

These funnels are made from specially molded blanks which are tapered toward the stopcock to facilitate the separation of liquids. Their sturdy design makes them excellent for rack work.

Cat. No.	Capacity (mL)	₹ Stopper No.	₹ Stopcock Plug Size	Approx. O.D. x Length of Stem Below Stopcock (mm)	Approx. Total Length (mm)	Qty/Cs
6340-125	125	22	2	10 x 175	328	1
6340-250	250	22	2	10 x 175	357	1
6340-500	500	27	4	10 x 175	381	1
6340-1L	1000	27	4	10 x 170	414	1
6340-4L	4000	38	8	14 x 130	521	1

For stopper only, see Cat. No. 7650.





6383 PYREX[®] Brand, Separatory, Cylindrical, PYREX ^{\$} Stopper, ^{\$} Teflon[®] Stopcock, Graduated from Teflon Stopcock

This funnel is graduated to show approximate capacity, has a micro-finish Teflon stopcock and the strong, lightweight PYREX stopper.

Cat. No.	Capacity (mL)	Grad. Interval (mL)	₹ Stopper No.	₿ Stopcock Plug Size	Approx. O.D. x Length of Stem Below Stopcock (mm)	Approx. Total Length (mm)	Qty/ Pk	Qty/ Cs
6383-125	125	1	22	2	10 x 65	315	1	4
6383-250	250	2	22	2	10 x 65	340	1	4
6383-500	500	5	27	4	10 x 65	390	1	4
6383-1L	1000	10	27	4	10 x 65	493	1	2

For stopper only, see Cat. No. 7650.

6383A PYREX Brand, Separatory, Cylindrical, § Joints, Graduated from § Teflon Stopcock

This funnel is graduated to show the approximate capacity.

Cat. No.	Description	Capacity (mL)				Approx. Length (mm)	
6383A-100*	Complete	100	5	4	24/40	294	1

This funnel is also a replacement part for organic chemistry kits Cat. Nos. 6949-6949K.

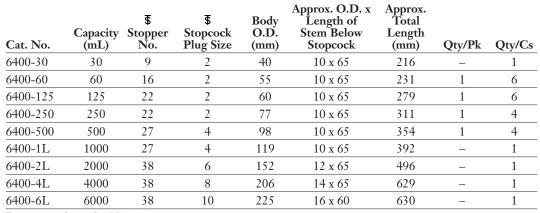
6389 PYREX Brand, Addition, Pressure Equalizing, PYREX \$ Stopper, & Teflon Stopcock, § Joint

For addition of material to a reactive mixture in a closed system where air must be excluded. The dropping tube below the stopcock permits delivery of solutions by drops. The lower end of the dropping tube extends 15 mm below the lower end of the inner \$ joint. Supplied with Teflon stopcock designed to reduce freezing problems and eliminate contaminating greases.

Cat. No.	Capacity (mL)	§ Stopper No.	§ Stopcock Plug Size	 ↓ Joint Size	Approx. Length with Stopper	Tube O.D. (mm)	Qty/ Pk	Qty/ Cs
6389-125	125	22	2	24/40	345	8	1	4
6389-250	250	22	2	24/40	370	10	1	4
6389-500	500	27	4	24/40	420	10	1	2

For stopper only, see Cat. No. 7650.

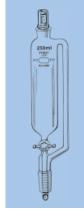
6400 PYREX Brand, Squibb, Separatory, Pear-Shaped, PYREX \$ Stopper, \$ Stopcock



For stopper only, see Cat. No. 7650.

For returning clip only, see Cat. No. 7280.









6402 PYREX[®] Brand, Squibb, Separatory, Pear-Shaped, PYREX § Stopper, § Teflon[®] Stopcock

The Teflon plug fits into the micro-finish barrel. The plug also reduces freezing problems and grease contamination.

Cat. No.	Description	Capacity (mL)	₹ Stopper No.	§ Stopcock Plug Size	O.D. x Length of Stem Below Stopcock (mm)	Approx. Total Length (mm)	Qty/ Pk	Qty/ Cs
6402-60	Complete	60	16	2	10 x 65	225	1	4
6402-125	Complete	125	22	2	10 x 65	280	1	4
6402-250	Complete	250	22	4	10 x 65	311	1	4
6402-500	Complete	500	27	4	10 x 65	355	1	4
6402-1L	Complete	1000	27	4	10 x 65	392	_	1
6402-2L	Complete	2000	38	6	12 x 65	496	_	1
6402-4L	Complete	4000	38	8	14 x 90	_	_	1
6402-6L	Complete	6000	38	10	16 x 90	_	_	1
6402-60FO	Funnel Only	60	_	_	_	_	_	1
6402-125FO	Funnel Only	125	_	-	_	_	_	1
6402-250FO	Funnel Only	250	_	_	_	_	_	1
6402-500FO	Funnel Only	500	_	_	_	_	_	1
6402-1LFO	Funnel Only	1000	_	_	_	_	_	1
6402-2LFO	Funnel Only	2000	_	_	_	_	_	1
East at an an an la an	a Cat. No. 7650							

For stopper only, see Cat. No. 7650.

66402 PYREXPLUS® Brand, Squibb, Separatory, Pear-Shaped, Protective Coating,* PYREX § Stopper, § Teflon Stopcock

Features a PVC coating for longer product life and safety. Protective coating helps prevent glass from shattering and reduces spills. Autoclavable (121°C) and resistant to thermal shock. It features a Teflon stopcock which reduces freezing problems and grease contamination.*

Cat. No.	Description	Capacity (mL)	₹ Stopper No.	چ Stopcock Plug Size	Approx O.D. x Length of Stem Below Stopcock (mm)	Approx. Total Length (mm)	Qty/ Pk	Qty/ Cs
66402-125	Complete	125	22	2	10 x 65	280	1	4
66402-250	Complete	250	22	4	10 x 65	311	1	4
66402-500	Complete	500	27	4	10 x 65	355	1	4
66402-1L	Complete	1000	27	4	10 x 65	392	_	1
66402-2L	Complete	2000	38	6	12 x 65	496	_	1

For stopper only, see Cat. No. 7650. Do not place over direct heat or flame. Do not heat above 121°C moist heat or 110°C dry heat. Covered by U.S. Patent #4940613.

6404 PYREX Brand, Squibb, Separatory, Pear-Shaped, Polyethylene Stopper, § Teflon® Stopcock

The stopper is made with a closed bottom and is of linear high density polyethylene to conform to $\mathbf{\$}$ stopper dimensions.

Cat. No.	Description	Capacity (mL)	₹ Stopper No.	Stopcock	Approx O.D. x Length of Stem Below Stopcock (mm)	Approx. Total Length (mm)	Qty/ Pk	Qty/ Cs
6404-60	Complete	60	16	2	10 x 65	244	1	4
6404-125	Complete	125	22	2	10 x 65	289	1	4
6404-250	Complete	250	22	4	10 x 65	311	1	4
6404-500	Complete	500	27	4	10 x 65	354	1	4
6404-1L	Complete	1000	27	4	10 x 65	392	_	1
6404-2L	Complete	2000	38	6	12 x 65	486	_	1

For stopper only, see Cat. No. 7624.



6406 PYREX® Brand, Squibb, Separatory, Economy, with Replaceable Teflon Stopcock, **Tip, and High Density Polyethylene Stopper**



An economical separatory funnel designed to reduce replacement costs by providing replaceable components. These sturdy, durable funnels are designed for long life and maximum safety. The replaceable Teflon stopcock assembly features a simple screw thread locking nut and collar which ensure that the stopcock cannot fall out in use. The tip is also replaceable. Its ground end provides a better grip and helps prevent the tip from falling out. The funnel comes complete with a standard taper high density polyethylene stopper. 7 mm O.D. stem.

	Description	Capacity		§ Stopcock Plug	Approx. Total Length (mm) (Exclusive of	Qty/	Qty/
Cat. No.	Description	(mL)	No.	Size	Stopper)	Pk	Cs
6406-60	Complete	60	16	4	255	1	4
6406-125	Complete	125	22	4	293	1	4
6406-250	Complete	250	22	4	303	1	4
6406-500	Complete	500	27	4	319	1	4
6406-1L	Complete	1000	27	4	395	_	1
6406-2L	Complete	2000	38	4	492	_	1
6406-2LFO	Complete	2000	38	_	_	_	1
6406-60FO	Funnel Only	60	_	_	_	1	4
6406-125FO	Funnel Only	125	_	_	_	1	4
6406-250FO	Funnel Only	250	_	_	_	1	4
6406-500FO	Funnel Only	500	_	_	_	1	4
6406-1LFO	Funnel Only	1000	_	_	_	_	1
2116-LSO	Locking Stopcock Only	_	_	_	_	_	1
6406-GTO	Tip Only	_	_	_	_	12	36



§ Joint

6410 PYREX Brand, Squibb, Separatory, Pear-Shaped, PYREX \$ Stopper, \$ Stopcock,

Separatory funnel drip-tip and § ground joint. Convenient as an addition funnel.

Capacity (mL)	Stopper No.	Stopcock Plug Size	 ↓ Joint Size	Approx. Length (mm)	Qty/Cs
125	22	2	24/40	289	1
250	22	2	24/40	311	1
500	27	4	24/40	315	1
	(mL) 125 250	(mL) No. 125 22 250 22	(mL) No. Plug Size 125 22 2 250 22 2	(mL) No. Plug Size Size 125 22 2 24/40 250 22 2 24/40	(mL) No. Plug Size Size Length (mm) 125 22 2 24/40 289 250 22 2 24/40 311





For stopper only, see Cat. No. 7650.

For \$ stopcock plug only, see Cat. No. 7680.

For retaining clip only, see Cat. No. 7280.

6412A PYREX Brand, Squibb, Separatory, & Teflon® \$ Stopcock

Cat. No.	Description	Capacity (mL)		▼ Joint Size Inner/Outer		Qty/ Cs
6412A-125*	Complete	125	2	14/20	237	1

*This funnel is also a replacement for organic chemistry kits Cat. Nos. 6949-6949K.

6413 PYREX Brand, Squibb, Separatory, & Teflon Stopcock

Cat. No.	Description			§ Joint Size Inner/Outer		Qty/ Pk	Qty/ Cs
6413-125	Complete	125	2	19/22	238	1	4



9480 PYREX[®] Brand, Filter Tube Funnel

The constricted lower end is 8 mm O.D. by 75 mm. long on all sizes. For use with PYREX brand crucibles with fritted discs listed under Cat. Nos. 32940 and 32960. Also for use with Gooch crucibles or directly with porcelain plates.

Cat. No.	Approx. I.D. x Length (mm)	Qty/Cs
9480-24	24 x 150	1
9480-27	27 x 150	1
9480-32	32 x 160	1
9480-36	36 x 160	1
9480-42	44 x 160	1

JOINTS

6710 PYREX Brand, Full Length, Sealed Tube, Inner Part Only, § Interchangeable

Cat. No.	₹ Joint Size	Approx. Stem O.D. x Length (mm)	Approx. Stem O.D. x Length (mm)	Qty/Pk	Qty/Cs
6710-19	19/38	17 x 150	10 x 115	_	1
6710-24	24/40	22 x 170	12 x 115	1	12

JARS

6885 PYREX Brand, Bell, with Knob

PYREX brand bell jars are made from specially selected mold-blown blanks. The bottom flange has a finely ground finish to assure tight sealing with ground glass plates.Rated 1-Atmosphere Vacuum. Do not use with heat or pressure applications.

Cat. No.	Approx. O.D. x Height (mm)	Approx. I.D. (mm)	Qty/Pk	Qty/Cs
6885-140	140 x 265	130	1	2
6885-165	165 x 315	156	1	2
6885-222	222 x 425	213	_	2

6886 PYREX Brand, Bell

These specially blown, sturdy, round bottom jars have a fine ground finish at the open end. The jar is supplied without a rim flange. The flat, ground, bearing surface has a contact area equal to the wall thickness at the open end of the jar. Do not use with heat, pressure or vacuum applications.

Cat. No.	Approx. O.D. x Length (mm)	Min. I.D. (mm)	Approx. Capacity (Liters)	Approx. O.D. x Length (Inches)	Qty/Cs
6886-12L	318 x 305	292	12.3	12 ¹ / ₂ x 12	1
6886-22L	318 x 457	292	22.7	12 ¹ / ₂ x 18	1
6886-49L	457 x 457	429	49.2	18 x 18	1
6886-66L	390 x 762	362	66.2	15 ³ /8 x 30	1
6886-87L	457 x 762	429	87.0	18 x 30	1

Not intended for vacuum applications.

6902 PYREX Brand, Cloud and Pour Point, Graduated

Single line encircles the jar at a point approximately 51 mm above the bottom to assist in measuring the sample.Reference: ASTM D-97, D-1500, D-2500.

Cat. No.	Approx. O.D. x Height (mm)	Qty/Pk	Qty/Cs
6902	35 x 121	12	36



-





6941 PYREX® Brand, Animal

Recommended for use as animal jars or for other purposes where resistance to hot air and steam sterilization is of importance. These jars are blown with walls approximately 4.5 mm (³/₁₆") thick. The open ends are finished with a fire-polished bead to increase mechanical strength. Jars listed under Cat. No. 6942 can also be used as animal jars. Do not use with heat, pressure or vacuum applications.

Cat. No.	Approx. O.D. x Height (mm)	Approx. O.D. x Height (Inches)	Approx. Capacity (Liters)	Qty/Cs
6941-3L	152 x 203	6 x 8	2.8	1
6941-5L	210 x 203	8 1/4 x 8	4.7	6

Not intended for vacuum applications.

6942 PYREX Brand, Cylindrical, Plain

These jars are mold-blown with substantial walls for mechanical strength. The open end of the jars is ground flat. These jars can also be used as animal jars. Do not use with heat, pressure, or vacuum applications.

Cat. No.	Approx. O.D. x Height (mm)	Approx. O.D. x Height (Inches)	Capacity (Liters)	Qty/Pk	Qty/Cs
6942-7L	222 x 254	8 ³ / ₄ x 10	7.5	1	4
6942-9L	257 x 254	10	9.5	_	1
6942-17L	305 x 305	12 x 12	17.0	_	1
6942-27L	305 x 457	12 x 18	26.5	_	1
6942-32L	406 x 305	16 x 12	32.0	_	1

6943 PYREX Brand, Cylindrical, Handles

These jars are made with recessed finger grips for convenience in handling. They are identical in size and shape to corresponding sizes of Cat. No. 6942 jars. Open ends are finely ground. Do not use with heat, pressure or vacuum applications.

Cat. No.	Approx. O.D. x Height (mm)	Approx. O.D. x Height (Inches)	Capacity (Liters)	Qty/Cs
6943-17L	305 x 305	12 x 12	17.0	1
6943-27L	305 x 457	12 x 18	26.5	1
6943-36L	305 x 610	12 x 24	36.0	1

6944 PYREX Brand, Rectangular, Chromatography

Ground to the close tolerances needed for tight cover fit. Jar edges are ground flat within 0.25 mm. Covers are not supplied. Do not use with heat, pressure or vacuum applications.

Cat. No.	Approx. L x W x D (mm)	Approx. L x W x D (Inches)	Capacity (Liters)	Qty/Cs
6944-4L	137 x 162 x 267	5 ³ /8 x 6 ³ /8 x 10 ¹ /2	3.8	6
6944-11L	181 x 238 x 324	7 ¹ / ₈ x 9 ³ / ₈ x 12 ³ / ₄	11.4	1
6944-23L	308 x 308 x 305	12 ¹ /8 x 12 ¹ /8 x 12	22.7	1
6944-45L	311 x 311 x 610	12 ¹ / ₄ x 12 ¹ / ₄ x 24	45.4	1









6945 PYREX® Brand, Cylindrical, Chromatography

A general-purpose jar with tops ground to close tolerances to insure a tight cover fit. The 152 mm jar edge is flat within 0.1 mm; all others are flat within 0.25 mm. Covers are not supplied. Do not use with heat, pressure, or vacuum applications.

Cat. No.	Approx. O.D. x Height (mm)	Approx. O.D. x Height (Inches)	Capacity (Liters)	Qty/Cs
6945-6L	152 x 457	6 x 18	6.6	1
6945-13L	222 x 457	8 ³ /4 x 18	13.2	4
6945-36L	305 x 610	12 x 24	36.0	1

KETTLES

6946A PYREX Brand, Cover, Reaction Kettle, Four-Neck, O-Ring Seal

Cover has sturdy wall and a tooled flat flange at bottom which has a groove in the face to take an O-ring for a greaseless tight seal. Center neck and three side necks are 120° apart. All four necks have full length \$ outer joints. Viton® O-ring must be ordered separately.

Cat. No.	Center Neck § Joint	Side Neck \$ Joints	O.D. of Flange (Inches)	Qty/Cs
6946A-2929	29/42	29/42	5-3/8	1
6946A-2929L	29/42	29/42	6-5/8	1

6947 PYREX Brand, Resin Reaction

The 500 and 1000 mL kettles have interchangeable covers with four openings to accommodate 24/40 \$ joints. Kettles of 2000, 3000, and 4000 mL capacity have interchangeable covers and have openings to accommodate three \$ 24/40 joints and one \$ 34/45 joint. Interchangeable \$ joints allow quick assembly with condensers, stirrers and funnels. Flanges of covers and bottoms are finely ground for a tight seal. For use with heating mantle only.

Cat. No.	Description	Capacity (mL)	Approx. O.D. x Height (mm)	Qty/Pk	Qty/Cs
6947-500	Complete	500	133 x 207	_	1
6947-1L	Complete	1000	133 x 220	_	1
6947-2L	Complete	2000	140 x 239	_	1
6947-3L	Complete	3000	140 x 315	_	1
6947-4L	Complete	4000	140 x 395	_	1
6947-500BO	Bottom only	500	95 x 152	1	4
6947-1LBO	Bottom only	1000	108 x 165	_	4
6947-2LBO	Bottom only	2000	140 x 184	1	4
6947-3LBO	Bottom only	3000	140 x 260	1	4
6947-4LBO	Bottom only	4000	140 x 340	_	4
6947-2LCO*	Cover only	_	168 x 55	_	2
6947-500CO**	Cover only	_	137 x 55	1	2
*Fits 2L, 3L, and 4L.	•				

**Fits 500 and 1000 mL.







CHEMISTRY KITS

6949 CORNING® Brand, \$24/40 Components

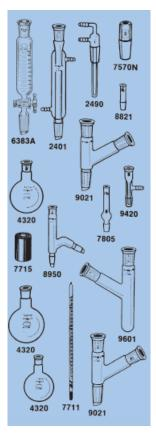
This basic kit is supplied complete with drawer-size polyethylene case in which components are mounted in foam. The kit's versatility enables many standard laboratory operations to be performed, such as: distillation, reaction with gas evolution, preparation or recovery, simple reflux, reflux with addition, fractional distillation and vacuum distillation. The case is approximately 130 mm x 256 mm x 343 mm. For more detail on individual components of the kit and available parts, refer to the specific catalog numbers.

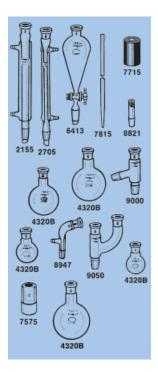
Cat. No.	Description	Qty/Pk	Qty/Cs
6949	Complete Kit	_	1
2401-24	Condenser Column, Liebig	_	1
2490-24	Condenser, Cold Finger	_	1
4320-100	Round Bottom Boiling Flask, 100 mL	2	12
4320-250	Round Bottom Boiling Flask, 250 mL	2	12
4320-500	Round Bottom Boiling Flask, 500 mL	2	12
6383A-100	Funnel, Graduated, 100 mL, Cylindrical, PTFE Stopcock	_	1
6949N-IO	Foam Insert Only	_	1
6949N-BO	Polyethylene Box Only	_	1
7570N-24	PYREX [®] Stopper	_	6
7711	Thermometer	_	1
7715	Thermometer Holder, Rubber	_	1
7805-24	Tube, Drying	_	1
8821-24	Tube, Adapter Outlet	_	1
8950-24	Tube, Adapter, Distilling	_	1
9021-24	Tube, Adapter, Connecting (2 per kit)	_	1
9420-24	Tube, Adapter, Vacuum Distilling	1	6
9601-24	Tube, Reaction Vessel	_	1

6949E CORNING Brand, \$ 19/22 Components

Similar to Cat. No. 6949, as many of the same standard laboratory experiments can be performed with this kit. It includes a distillation column and bleed tube for steam distillation or gas flow reactions. The components of the kit are held in foam within a polyethylene case. The overall case size is approximately 130 mm x 256 mm x 343 mm. For more detail on individual components of the kit and available parts, refer to the specific catalog numbers.

Cat. No.	Description	Qty/Pk	Qty/Cs
6949E	Complete Kit	_	1
2155-19	Distilling Column, 190 mm	_	1
2705-19	Condenser, West, 190 mm	2	4
4320B-25	Round Bottom Boiling Flask, 25 mL	_	1
4320B-50	Round Bottom Boiling Flask, 50 mL	_	1
4320B-100	Round Bottom Boiling Flask, 100 mL	2	12
4320B-250	Round Bottom Boiling Flask, 250 mL	_	1
4320B-500	Round Bottom Boiling Flask, 500 mL	_	1
6413-125	Funnel, Separatory, Addition, Pear-Shaped, 125 mL, Teflon® Stopcock	1	4
6949E-BO	Polyethylene Kit Box Only	_	1
6949E-IO	Foam Insert Only	_	1
7575-19	PYREX [®] Stopper	_	6
7715	Thermometer Holder, Rubber	_	1
7815-19	Tube, Bleed	_	1
8821-19	Tube, Adapter, Straight, with Thermometer Opening	_	1
8947-19	Tube, Connecting, Vacuum	1	6
9000-19	Tube, Connecting, 3-Way	_	1
9050-19	Tube, Connecting, Claisen	_	1





6949G-2 CORNING[®] Brand, \$ 19/22 Components, Two PYREX[®] Stoppers

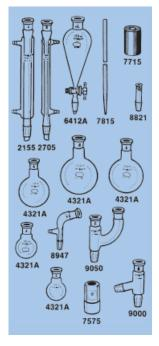
Provides equipment for most common organic laboratory experiments described under 6949A. Note in particular the inclusion of a 250 mL flask with side tubulation, which is useful when performing steam distillations or experiments requiring an air bleed. This kit contains a three neck boiling flask to enable distillation while stirring and adding other compounds. The components of the kit are held in foam within a polyethylene case. The overall size of the case is approximately 130 mm x 256 mm x 343 mm. For more detail on individual components of the kit and available parts, refer to the specific Cat. Nos.

Cat. No.	Description	Qty/Pk	Qty/Cs
6949G-2	Complete Kit	_	1
7715	Thermometer Holder, Rubber	_	1
2155-19	Distilling Column, 190 mm	_	1
2705-19	Condenser, West, 190 mm	2	4
4320B-25	Round Bottom Boiling Flask, 25 mL	_	1
4320B-50	Round Bottom Boiling Flask, 50 mL	_	1
4320B-100	Round Bottom Boiling Flask, 100 mL	2	12
4323A-250	Round Bottom Boiling Flask, 250 mL, Side Tubulation	-	1
4965B-500	Round Bottom, 3-Neck Boiling Flask, 500 mL	_	1
6413-125	Funnel, Separatory, Addition, Pear-Shaped, 125 mL, Teflon® Stopcock	1	4
6949E-BO	Polyethylene Kit Box Only	-	1
6949E-IO	Foam Insert Only	_	1
7575-19	PYREX [®] Stopper	_	6
7815-19	Tube, Bleed	_	1
8821-19	Tube, Adapter, Straight, with Thermometer Opening	-	1
8947-19	Tube, Connecting, Vacuum	1	6
9000-19	Tube, Connecting, 3-Way	_	1
9050-19	Tube, Connecting, Claisen	-	1

6949K CORNING Brand, § 14/20 Components

Similar to Cat. No. 6949E, except the component parts have a \$ 14/20 joint. The components are held in foam within a polyethylene case. The case is approximately 130 mm x 256 mm x 343 mm. For more detail on individual components of the kit and available parts, refer to the specific product catalog numbers.

Cat. No.	Description	Qty/Pk	Qty/Cs
6949K	Complete Kit	_	1
2155-14	Distilling Column, 190 mm	_	1
2705-14	Condenser, West, 190 mm	_	1
4321A-25	Round Bottom Boiling Flask, 25 mL	_	1
4321A-50	Round Bottom Boiling Flask, 50 mL	_	1
4321A-100	Round Bottom Boiling Flask, 100 mL	1	12
4321A-250	Round Bottom Boiling Flask, 250 mL	-	1
4321A-500	Round Bottom Boiling Flask, 500 mL	_	1
6412A-125	Funnel, Separatory, Addition, Pear-shaped, 125 mL, Teflon Stopcock	_	1
6949E-BO	Polyethylene Kit Box Only	-	1
6949E-IO	Foam Insert Only	_	1
7575-14	PYREX Stopper	_	6
7715	Thermometer Holder, Rubber	-	1
7815-19	Tube, Bleed	_	1
8821-14	Tube, Adapter, Straight, with Thermometer Opening	_	1
8947-14	Tube, Connecting, Vacuum	_	1
9000-14	Tube, Connecting, 3-Way	_	1
9050-14	Tube, Connecting, Claisen	_	1





6949M-1 PYREX® Brand, Deluxe Version, Micro-Organic, \$ 7/10-14/10 Components

The deluxe micro-organic kit is supplied with all the necessary components needed to perform experiments covered in the Mayo, Pike, Butcher text, *Microscale Organic Laboratory*.* Components come in \$ 7/10 and 14/10 joint sizes. A selection of conical reaction vials from 0.1 mL to 5.0 mL capacity is included. All components are mounted in foam within a polyethylene case for easy storage.

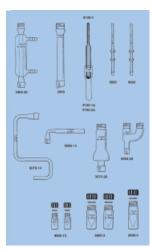
Cat. No.	Description	Qty/Pk	Qty/Cs
6949M-1	Kit Deluxe	-	1
2405-7	Jacketed Condenser, 7/10M-7/10F	1	2
2405-14	Jacketed Condenser, 14/10M-7/10F	1	2
2850-7	Air Reflux Condenser, 7/10M-7/10F	2	6
2850-14	Air Reflux Condenser, 14/10M-7/10F	2	6
3570-14	Hickman Still Head, 14/10M-14/20F	1	2
4980-10	Flask, 10 mL	_	12
9055-14	Claisen Head, 14/10M-7/10F	1	6
9070-7	Capillary Gas Delivery Tube, 7/10M	1	4
9080	Gas Chromatograph Collection Tube, 5/5M	1	6
9090-7	Drying Tube, 7/10M	1	6
9100-1	Craig Recrystallization Tube, 1 mL	2	6
9100-2	Craig Recrystallization Tube, 2 mL	2	6
9900-1X	Conical Reaction Vial, 0.1 mL, 5/5F	6	12
9900-1	Conical Reaction Vial, 1.0 mL, 7/10F	6	12
9900-3X	Conical Reaction Vial, 0.3 mL, 7/10F	6	12
9900-3	Conical Reaction Vial, 3.0 mL, 14/10F	6	12
9900-5	Conical Reaction Vial, 5.0 mL, 14/10F	6	12
*Published by John	, ,		

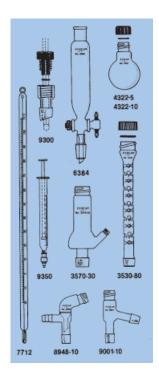
6949M-4 PYREX Brand, Deluxe Version, Micro-Organic, \$14/10

Threaded Components The deluxe micro-organic kit is supplied with all the necessary components needed to perform experiments covered in the Mayo, Pike, Butcher text, *Microscale Organic Laboratory*.* Components come in \$ 14/10 threaded joint sizes. A selection of conical reaction vials from 0.1 mL to 5.0 mL capacity is included. The Craig Recrystallization tube has a Teflon[®] plug which eliminates breakage normally associated with glass plugs. All components are mounted in foam within a polyethylene case for easy storage.

Cat. No.	Description	Qty/Pk	Qty/Cs
6949M-4	Kit Deluxe Threaded	_	1
2405-20	Jacketed Condenser, 14/10 Threaded	1	2
2850-20	Air Reflux Condenser, 14/10 Threaded	2	6
3570-20	Hickman Still Head, 14/10 Threaded	1	2
9055-20	Claisen Head, 14/10 Threaded	2	6
9070-14	Capillary Gas Delivery Tube, 14/10	2	4
9080	Gas Chromatograph Collection Tube, 5/5M	1	6
9090-14	Drying Tube, 14/10	2	6
9100-1A	Craig Receiver Only, 1 mL	2	6
9100-2A	Craig Receiver Only, 2 mL	2	6
9100-3	Teflon Plug Only for Craig Tube	1	6
9900-1X	Conical Reaction Vial, 0.1 mL, 5/5F	6	12
9900-3	Conical Reaction Vial, 3.0 mL, 14/10F	6	12
9900-5	Conical Reaction Vial, 5.0 mL, 14/10F	6	12

*Published by John F. Wiley.





6949M PYREX® Brand, Accessories for Microscale Chemistry Kits

Listed are additional items most often used in conjunction with the 6949M series Microscale Organic Chemistry Kits. Items include round bottom flasks, sep. funnels, distillation columns, Hickman still heads, thermometers, vacuum adaptors, connecting tubes, syringes, crystallizing dishes, GC adaptors, spin vanes, replacement vial caps, O-rings and septa.

Cat. No.	Description	Qty/ Pk	Qty/ Cs
2690-40	Mineral Oil Bubbler	_	1
3140-70	3140 Dish 70 x 50	6	24
3140-80	3140 Dish 80 x 40	6	24
3140-90	3140 Dish 90 x 50	6	18
3140-100	3140 Dish 100 x 50	6	18
3140-125	3140 Dish 125 x 65	4	12
3140-150	3140 Dish 150 x 75	4	8
3530-80	3530 Distillation Column Vigreux with Cap 75 mm 14/10 Threaded	1	2
3570-30	3570 Hickman Still Head with Sidearm Port/Cap 14/10	1	2
3570-50	Spinning Hickman with Sideport	1	2
4321A-5	4321A Flask 5 mL	2	12
4321A-10	4321A Flask 10 mL	2	12
4322-5	4322 Flask RB 5 mL 14/10 with Cap	2	12
4322-10	4322 Flask RB 10 mL 14/10 with Cap	2	12
4322S-10	Flask Round Bottom 10 mL	_	2
36062-18C	Buchner Filter Funnel	_	1
36210-14C	Hirsch Filter Funnel	_	1
6384-25	6384 Sep. Funnel Cylindrical 25 mL, 2 mm TFE Stopcock, 14/10	1	2
6949M-CB	Clear Compartment Box	_	1
7095B-5X	Pipet, Pasteur 5 ³ /4"	50	1000
7095B-9	Pipet, Pasteur 9"	50	1000
7711	7711 Thermometer	_	1
7712	7712 Thermometer Bulb Immersion Micro	1	2
8830	8830 Gas Chromatograph Connection Adaptor 6-32 NPT - 5/5F	6	12
8948-10	8948 Vacuum Adaptor with Hose Connection 14/10 Threaded	_	2
9001-10	9001 Connecting Tube 14/10 Threaded Top	1	2
9300-14	9300 Thermometer Adaptor Assy. 14/10 (Bushing, O-Ring, Adaptor)	_	2
9300-24	Vacuum Adaptor with Sideport	_	1
9300-34	Sublimation Condenser Tube Only	_	1
9350-1	9350 Syringe 1 mL with TFE Tip Plunger, without Needle	1	2
9900-1C	9900-1C Cap for 0.1 mL Vial	_	12
9900-3C	9900-3C Cap for 0.3/1.0 mL Vial	_	12
9900-5C	9900-5C Cap for 3.0/5.0 mL Vial	_	12
9900-1R	9900-1R O-Ring for 0.1 mL Vial	_	12
9900-2R	9900-2R O-Ring for 0.3/1.0 mL Vial and Claisen Adaptor	_	12
9900-3R	9900-3R O-Ring for 3.0/5.0 mL Vial	_	12
9900-1S	9900-1S Teflon Silicone Septa for 0.1 mL Vial	_	12
9900-2S	9900-2S Teflon Silicone Septa for 0.3/1.0 mL Vial	_	12
9900-3S	9900-3S Teflon Silicone Septa for 3.0/5.0 mL Vial	_	12
9900-1V	9900-1V Spin Vane for 1.0 mL Vial	_	6
9900-3V	9900-3V Spin Vane for 3.0/5.0 mL Vial	_	6

MANOMETERS

6950 PYREX® Brand, Vacuum, Mercury, \$ Stopper

The manometer tube is enclosed in a round bottom, graduated jacket and is sealed to a stopcock plug. In use, mercury is placed in the inner tube and in the jacket bottom to measure the pressure differential. Not recommended for positive pressure. The legible, red scale ranges from 0 to 160 mm. Mercury filling instructions are supplied with each instrument. Uses 5 to 6 mL mercury. Mercury not supplied.

Cat. No.	Description	Approx. O.D. x Height (mm)	Approx. Tubulation O.D. (mm)	Qty/Pk	Qty/Cs
6950-235	Complete	25 x 235	10	1	4

6952 PYREX Brand, Vacuum, Mercury, T Connection, \$ Stopper

The manometer tube is enclosed in a round bottom, graduated jacket and is sealed to a stopcock plug. T-sidearm permits drawing and venting the vacuum. In use, mercury is placed in the inner tube and in the jacket bottom to measure the pressure differential. The legible red scale ranges from 0 to 160 mm. Not recommended for positive pressure. Mercury filling instructions are supplied with each instrument.Uses 5 to 6 mL mercury. Mercury not supplied.

Cat. No.	Description	Approx. O.D. x Height (mm)	Approx. Tubulation O.D. (mm)	Qty/Cs
6952-235	Complete	25 x 235	10	1

PIPETS

7065 PYREX Brand, Reusable Glass, Measuring, Color-Coded, with Colored Markings

These pipets are color-coded by size for easy identification and sorting. Colored graduations are enameled onto the glass. The top end of 5 to 25 mL sizes is constricted (Mohr type). They are calibrated "to deliver" their total capacity without blow-out.

Cat. No.	Capacity (mL)	Tol. (± mL)	Grad. Interval (mL)	Approx. O.D. x Length (mm)	Qty/Pk	Qty/Cs
7065-1X	0.1	.005	.01	7 x 300	6	12
7065-2X	0.2	.008	.01	7 x 300	6	12
7065-1	1.0	.02	.1	7 x 325	6	12
7065-1C	1.0	.02	.01	7 x 350	6	12
7065-2	2.0	.02	.1	7 x 350	6	12
7065-5	5.0	.04	.1	8 x 350	6	12
7065-10	10.0	.06	.1	10 x 380	6	12
7065-25	25.0	.1	.1	14 x 440	_	12

Do not pipet by mouth. We suggest using a mechanical pipetting device. Reference: ASTM E-1293.

7070 PYREX Brand, Reusable Glass, Serialized/Certified, Class A, Colored Markings, Measuring, Color-Coded

Calibrated to Class A tolerances in accordance with ASTM E-542, and ASTM E-1293. Each pipet is individually serialized and supplied with a Certificate of Identification and Capacity, traceable to NIST standards. Calibrated "to deliver" their total capacity without blow-out. Color-coded by size for easy identification. Colored graduations are enameled onto the glass. The top end of 5 to 25 mL sizes is constricted (Mohr type).

Cat. No.	Capacity (mL)	Grad. Interval (mL)	Tol. (± mL)	Approx. O.D. x Length (mm)	Qty/Pk	Qty/Cs
7070-1	1.0	.1	.01	7 x 325	2	6
7070-2	2.0	.1	.01	7 x 350	2	6
7070-5	5.0	.1	.02	8 x 350	2	6
7070-10	10.0	.1	.03	10 x 380	2	6
7070-25	25.0	.1	.05	14 x 440	2	6









7085 PYREX® Brand, Reusable Glass Serological, Color-Coded, Colored Markings

These pipets are color coded by size for easy identification and sorting. Colored graduations are enameled onto the glass. These "to deliver" pipets must be blown out to obtain total rated capacity.

Cat. No.	Capacity (mL)	Tolerance (± mL)	Grad. Interval (mL)	Approx. O.D. x Length (mm)	Qty/Pk	Qty/Cs
7085-1X	0.1	.005	.01	7 x 300	6	12
7085-2X	0.2	.008	.01	7 x 300	6	12
7085-1	1.0	.02	.1	7 x 350	6	12
7085-1C	1.0	.02	.01	7 x 350	6	12
7085-2	2.0	.02	.1	7 x 350	6	12
7085-2C	2.0	.02	.01	7 x 350	6	12
7085-5	5.0	.04	.1	8 x 350	6	12
7085-10	10.0	.06	.1	10 x 350	_	12

Do not pipet by mouth. We suggest using a mechanical pipetting device. Reference: ASTM E-1044.

7086 PYREX Brand, Reusable Glass Serological, Color-Coded, Color Markings

These pipets are designed for cotton plugging. The uniform top-end openings permit performing of plugs and allow precise control of liquid column. Color-coded by size for easy identification and sorting. Colored graduations are enameled onto the glass. The two rings indicate the pipet is calibrated "To Deliver" its total capacity when the last drop is blown out. Reference: ASTM[®] E-1044.

Cat. No.	Capacity (mL)	Tol. (± mL)	Grad. Interval (mL)	Approx. O.D. x Height mm	Qty/Pk	Qty/Cs
7086-1	1	0.02	0.1	7 x 350	6	12
7086-5	5	0.04	0.1	8 x 350	6	12
7086-10	10	0.06	0.1	10 x 350	6	12

Do not pipet by mouth. We suggest using a mechanical pipetting device.

7087 PYREX Brand, Reusable Glass Serological, Large Tip Opening, Color-Coded, Colored Markings

Made with a large tip opening to allow more rapid intake and delivery of suspensions and viscous materials. Color coded by size for easy identification and sorting. Colored graduations are enameled onto the glass. The two narrow bands or one wide band at the top indicate the pipet is calibrated "to deliver" its total capacity when the last drop is blown out.

Cat. No.	Capacity (mL)	Grad. Range (mL)	Tolerance (± mL)	Grad. Interval (mL)	Approx. O.D. x Length (mm)	Qty/ Pk	Qty/ Cs
7087-1	1.0	0-0.9	.05	.1	7 x 350	6	12
7087-2	2.0	0-1.9	.05	.1	7 x 350	6	12
7087-5	5.0	0-4.9	.1	.1	8 x 350	6	12
7087-10	10.0	0-9.5	.1	.1	10 x 350	_	12
7087-25	25.0	0-24	.2	.1	14 x 440	_	12





7100 PYREX® Brand, Reusable Glass Volumetric, Class A, Color-Coded, Colored Markings

These pipets are manufactured to Class A capacity tolerances as indicated by ASTM E-969. The rugged construction, Colored enamel graduations and markings provide a pipet which will give good life and service. Sizes 1 mL through 25 mL are color-coded.

Cat. No.	Color Code	Capacity (mL)	Tolerance (± mL)	Approx. Length (mm)	Qty/Cs
7100-1	Blue	1.0	.006	313	12
7100-2	Orange	2.0	.006	333	12
7100-3	Black	3.0	.01	356	12
7100-4	Red	4.0	.01	370	12
7100-5	White	5.0	.01	392	12
7100-10	Red	10.0	.02	429	12
7100-15	Green	15.0	.03	400	12
7100-20	Yellow	20.0	.03	460	12
7100-25	Blue	25.0	.03	460	12
7100-50*	_	50.0	.05	516	12
7100-100	_	100.0	.08	565	12

*New design allows more complete and efficient drainage. Do not pipet by mouth. We suggest using a mechanical pipetting device.

7101 PYREX Brand, Serialized/Certified, Class A, Volumetric, Color-Coded, Colored Graduations

Calibrated to Class A tolerances in accordance with ASTM E-542, and ASTM E-969. Each pipet is individually serialized and supplied with a Certificate of Identification and Capacity, traceable to NIST standards. Sizes 1mL through 25mL are color-coded with colored graduations enameled onto the glass.

Cat. No.	Color Code	Capacity (mL)	Tol. ± (mL)	Approx. Length (mm)	Qty/Pk	Qty/Cs
7101-1	Blue	1.0	.006	313	2	6
7101-2	Orange	2.0	.006	333	2	6
7101-3	Black	3.0	.01	356	2	6
7101-4	Red	4.0	.01	370	2	6
7101-5	White	5.0	.01	392	2	6
7101-10	Red	10.0	.02	429	2	6
7101-15	Green	15.0	.03	445	2	6
7101-20	Yellow	20.0	.03	516	2	6
7101-25	Blue	25.0	.03	521	2	6
7101-50	_	50.0	.05	516	2	6
7101-100	_	100.0	.08	565	2	6







7102 PYREX® Brand, Reusable Glass Volumetric, Color-Coded

These pipets were designed primarily for schools and laboratories where the Class A tolerance of Cat. No. 7100 is not required. They are constructed to the same wall thickness and length as our Cat. No. 7100, but have larger tip openings for faster delivery. It is primarily due to this faster delivery that accuracy tolerances are twice those specified for Class A volumetric ware. Sizes 0.5 mL through 25mL are color-coded.

Cat. No.	Color Code	Capacity (mL)	Tol. ± (mL)	Approx. Length (mm)	Qty/Pk	Qty/Cs
7102-1X	Black (2)	.5	.012	318	6	12
7102-1	Blue	1.0	.012	313	6	12
7102-2	Orange	2.0	.012	333	6	12
7102-3	Black	3.0	.02	356	6	12
7102-4	Red	4.0	.02	370	6	12
7102-5	White	5.0	.02	392	6	12
7102-10	Red	10.0	.04	429	6	12
7102-15	Green	15.0	.06	400	6	12
7102-20	Yellow	20.0	.06	460	6	12
7102-25	Blue	25.0	.06	460	6	12
7102-50*	_	50.0	.10	516	6	12
7102-100	_	100.0	.16	565	6	12

Do not pipet by mouth. We suggest using a mechanical pipetting device. *New design allows more complete and efficient drainage.

Reference: ASTM E-969.

7103 PYREX Brand, Reusable Glass, Volumetric, To Contain, To Deliver, Class A

These precision pipets are manufactured and calibrated "To Contain" (bottom line) and "To Deliver" (top line) to specifications for Class A volumetric ware.

Capacity (mL)	Tol. (± mL)	Approx. Length (mm)	Color Code	Qty/Cs
1	0.006	313	Blue	6
2	0.006	333	Orange	6
3	0.01	356	Black	6
4	0.01	370	Red	6
5	0.01	392	White	6
6	0.01	420	Orange	6
7	0.01	420	Green	6
8	0.02	425	Blue	6
9	0.02	425	Black	6
10	0.02	429	Red	6
15	0.03	445	Green	6
20	0.03	516	Yellow	6
25	0.03	521	Blue	6
	(mL) ² 1 2 3 4 5 6 7 8 9 10 15 20	(mL) (\pm mL) 1 0.006 2 0.006 3 0.01 4 0.01 5 0.01 6 0.01 7 0.01 8 0.02 9 0.02 10 0.02 15 0.03 20 0.03	(mL)(\pm mL)Length (mm)10.00631320.00633330.0135640.0137050.0139260.0142070.0142080.0242590.02425100.02429150.03445200.03516	$\begin{array}{c c c c c c c c c c c c c c c c c c c $



7105 PYREX[®] Brand, Reusable Glass Blood Chemistry (Ostwald-Folin), Class A, Color-Coded, Colored Markings

These precision pipets meet or exceed specifications for Class A volumetric ware as indicated by ASTM E-969. Shorter, and more compact than our Class A No. 7100 types, these pipets originally were suggested by Folin for use in determining total nitrogen, urea and ammonia in urine, and they are generally used for blood serum tests. They are calibrated "to deliver" by blowing out the last drop. Colored graduations are enameled onto the glass.

Cat. No.	Color Code	Capacity (mL)	Tol. (± mL)	Approx. Length (mm)	Qty/Pk	Qty/Cs
7105-1	Blue	1.0	.006	275	6	12
7105-2	Orange	2.0	.006	275	6	12
7105-3	Black	3.0	.01	300	6	12
7105-5	White	5.0	.01	325	6	12

PLATES

7220 PYREX Brand, Nine Depression Spot Plates

These pressed plates have concave depressions which are useful for soil chemistry, color reactions, microchemical applications and microscopic observations. Nine concave depressions 22 mm O.D. x 7 mm deep.

Cat. No.	Approx. Size (mm)	Qty/Pk	Qty/Cs
7220-85	85 x 100	6	18

SETTLOMETER

7250 PYREX Brand, Mallory Direct Reading Settlometer

Used with oxidized sludge process for treatment of sewage and other wastes. 2000 mL heavy wall cylinder measures 5 $\frac{1}{8}$ " I.D. x 7 $\frac{1}{2}$ " high and is graduated in cc per liter, and in hundredths of a foot.


Cat. No.	Description	Qty/Cs
7250-2L	Direct Reading Settlometer	1

STOPCOCKS

7280 PYREX Brand, Straight Bore, Solid \$ Stopper Plug

Closely controlled grinding techniques allow this general use stopcock to be used at pressures down to 10-4 torr (mm Hg) when correctly greased. For additional strength, sidearm seals are heavy and uniform.

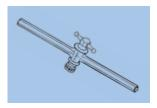
Cat. No.	Description	Approx. Plug Bore (mm)	\$ Stopcock Plug No.	Approx. O.D. x Length (mm)	Sidearms Retaining Clip No.	Qty/ Pk	Qty/ Cs
7280-1	Complete	1	1	8 x 250	1	_	1
7280-2	Complete	2	2	8 x 250	1	2	8
7280-3	Complete	3	3	10 x 220	4	-	1
7280-4	Complete	4	4	10 x 255	4	2	8
7280-1CO	Retaining Clip	_	_	_	1	_	6
7280-4CO	Retaining Clip	-	_	_	4	-	6



=		
	_	
	_	
	_	
=		
	_	

PYREX







The *s* taper Teflon plug fits into a micro-finish barrel. Freezing problems are reduced and greasing is eliminated. The very fine threads on the plug and nut let you "feel" the position of the plug. Sidearm seals are heavy and strong for greater durability and easier handling.

Cat. No.	Description	Approx. Plug Bore (mm)	Approx. O.D. x Length of Sidearms (mm)	Qty/Pk	Qty/Cs
7282-1	Complete	1	8 x 300	_	1
7282-2	Complete	2	8 x 300	2	6
7282-3	Complete	3	10 x 300	_	1
7282-4	Complete	4	10 x 300	2	6
7282-6	Complete	6	12 x 325	_	1

7420 PYREX Brand Three-way, T Shaped, Solid \$ Stopper Plug

This stopcock is T-shaped and has T bores, ideal for gas analysis manifolds.

Cat. No.	Approx. Plug Bore (mm)		Approx. O.D. x Length of Sidearms (mm)	Retaining Clip No.	Qty/Pk	Qty/Cs
7420-2	2	2	8 x 300	4	2	8

7470 PYREX Brand Body, Rotaflo® PTFE High Performance Plug, Two-Way, In-Line, Plain Bore

Cat. No.	Bore (mm)	Approx. Length (mm)	Approx. O.D. of Sidearms (mm)	Qty/Cs
7470-3	0-3	210	8	1
7470-6	0-6	210	10	1
7470-10	0-10	224	13	1

7473 PYREX Brand Body, Rotaflo PTFE High Performance Plug, Two-Way, 90° Angle, Plain Bore

Cat. No.	Bore (mm)	Approx. Height (mm)	Approx. Sidearm Length (mm)	Approx. O.D. of Sidearms (mm)	Qty/Cs
7473-3	0-3	155	102	8	1
7473-6	0-6	160	102	10	1
7473-10	0-10	175	102	13	1

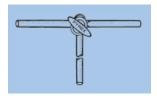
7475 PYREX Brand Body, Rotaflo PTFE High Performance Plugs, Three-Way, Plain Bore

Cat. No.	Bore (mm)	Approx. Overall Length (mm)	Approx. O.D. of Sidearms (mm)	Qty/Cs
7475-3	0-3	215	8	1
7475-6	0-6	220	10	1

7680 PYREX Brand, Stopcock Plug, Solid, Straight Bore

Since several different bored sizes may be drilled through any given size of plug, the approved method of designating the size of a \$ stopcock is by bore diameter only. Interchangeable ground glass stopcocks are not intended for high vacuum apparatus or for use with light liquids. When, by constant abrasion, a stopcock has become so worn that the shell is enlarged, or the plug is diminished in size, oit is recommended that you replace the plug.

Cat. No.	₹ Plug No.	Approx. Length of Ground Zone (mm)	Stopper Bore (mm)	Retaining Clip No.	Qty/Cs
7680-1	1	30	1	1	1
7680-2	2	30	2	1	1
7680-3	3	40	3	4	1
7680-4	4	40	4	4	1
7680-6	6	44	6	5	1













7681 PYREX® Brand, Plug Assembly, Straight Bore, & Teflon®

Cat. No.	Approx. Plug Bore (mm)	O-Ring Size	Qty/Cs
7681-1	1	А	1
7681-2	2	А	1
7681-3	3	В	1
7681-4	4	В	1
7681-8	8	С	1
7681-6	6	В	1

STOPPERS, CAPS, AND CLOSURES

7570N PYREX Brand, Ground Joint

Hollow, full length stopper closed at the bottom. Interchangeable with standard taper joints.

Cat. No.	§ Ground Joint Size	Height Above Ground Joint (mm)	Qty/Pk	Qty/Cs
7570N-24	24/40	40	_	6
7570N-10	10/30	31	1	6
7570N-19	19/38	33	_	6

7575 PYREX Brand, Combination Reagent Bottle/Ground Joint, Hollow

\$ Bottle Size	Ground Joint	Height Above Ground Joint (mm)	Qty/Cs
14	14/20	28	6
19	19/22	32	6
24	24/30	41	6
29	29/35	41	6
	14 19 24	Bottle Size Joint 14 14/20 19 19/22 24 24/30	Bottle Size Joint Ground Joint (mm) 14 14/20 28 19 19/22 32 24 24/30 41

*The 7575-14 is a replacement part for organic chemistry kit no. 6949K.

**The 7575-19 is a replacement part for organic chemistry kits nos. 6949E, 6949F, and 6949G-2.

7620 PYREX Brand, Solid, Improved Form

Cat. No.	\$ Stopper No.	Approx. Length of Ground Zone (mm)	Qty/Pk	Qty/Cs
7620-19	19	22	_	1
7620-24	24	30	36	6

7624 PYREX Brand, HDPE Polyethylene, Improved Form

These blue and white stoppers are made with closed bottoms, of linear high-density polyethylene to conform to \$ stopper dimensions. The three unit rings on the base provide an efficient seal. The improved design fully protects the neck in the event of accidental tipping. These stoppers may be used in place of the conventional \$ flask stoppers.

\$ Stopper No.	Qty/Cs
8	6
9	6
13	6
16	6
19	6
22	6
27	6
32	6
38	6
	8 9 13 16 19 22 27 32











7630 PYREX® Brand, PTFE, \$, Key-Hole, Color-Coded

These stoppers are made to conform to \$ stopper dimensions. The color-coded keys make sorting and selecting the correct size much faster and easier. These stoppers may be used in place of the conventional \$ flask stopper.

Cat. No.	\$ Stopper No.	Color	Qty/Pk	Qty/Cs
7630-8	8	Gray	2	6
7630-9	9	Black	2	6
7630-13	13	Orange	2	6
7630-16	16	Blue	2	6
7630-19	19	Green	2	6
7630-22	22	Yellow	2	6
7630-27	27	Red	2	6

7650 PYREX Brand, \$, Hollow

The hollow PYREX stopper is light in weight, yet very strong to reduce chipping and breakage, thus minimizing replacement costs. A barrel-shaped head means it is easy to clean and even easier to rotate in or out. Grooves in the sides help prevent slippage. The flat top allows the stopper to stand on its head, which frees the user's hand and minimizes potential contamination. This PYREX stopper is interchangeable with other common flask stoppers and fits all standard labware of comparable \$ size.

Cat. No.	₹ Stopper No.	Approx. Length of Ground Zone (mm)	Height (mm)	Height Above Ground Joint (mm)	Qty/Cs
7650-8	8	10	32	25	6
7650-9	9	14	36	25	6
7650-13	13	14	36	25	6
7650-16	16	15	43	31	6
7650-19	19	17	46	32	6
7650-22	22	20.5	54	38	6
7650-27	27	21.5	54	37	6
7650-32	32	21.5	59.5	44	6
7650-38	38	30.0	77	52	6

7660 PYREX Brand, Solid, Pennyhead

Pennyhead **\$** stoppers are generally used in flasks and separatory funnels.

Cat. No.	₹ Stopper No.	Approx. Length of Ground Zone (mm)	Height Above Ground Joint (mm)	Qty/Cs
7660-9	9	14	20	6
7660-13	13	14	25	6
7660-16	16	15	25	6
7660-19	19	17	27	6
7660-22	22	20.5	30	6
7660-27	27	21.5	37	6



7666 PYREX® Brand, LDPE Polyethylene, Snap Cap

PYREX 100 - M These blue caps provide an economical closure for certain volumetric flasks. Refer to volumetric flask listings to determine sizes and whether the flask is designed to take such a cap.

Cat. No.	Snap Cap No.	Qty/Cs
7666-10	10	6
7666-25	25	6
7666-50	50	6
7666-100	100	6
7666-200	200	6
7666-250	250	6
7666-500	500	6
7666-1L	1000	6
7666-2L	2000	6

9998 CORNING® Brand, Phenolic, Teflon® Liner

This cap is fabricated of a resin specially formulated to resist the effects of temperature and steam in autoclaving. Caps are provided with a glued-in rubber liner over which is firmly bonded a Teflon interface which provides a highly inert sealing face.

Cat. No.	G.P.I. Thread Finish	Approx. Outside Height (mm)	Qty/Cs
9998-24	24-400	12.5	12
9998-241	24-410	18.5	144
9998-13	13-415	13.5	288
9998-15	15-415	16.0	288
9998-18	18-415	17.5	192
7770-10	10-415	1/.J	

9999 CORNING Brand, Phenolic, Rubber Liner

These caps are fabricated of a resin specially formulated to resist the effects of temperature and steam in autoclaving. Caps have a glued-in, white rubber liner.

Cat. No.	G.P.I. Thread Finish	Approx. Outside Height (mm)	Qty/Pk	Qty/Cs
9999-24	24-400	12.5	_	12
9999-28	28-400	12.5	_	144
9999-38	38-400	12.5	36	144
9999-40	40-400	12.5	_	72
9999-241	24-410	18.5	36	144
9999-281	28-410	20.0	_	12
9999-132	13-415	13.5	36	288
9999-152	15-415	16.0	_	288
9999-182	18-415	17.5	32	192
9999-381M	38-430 Deeper Threads	27.0	12	72

THERMOMETERS

7711 CORNING Brand, Mercury, White Back

Cat. No.	Range (°C)	Length (mm)	Qty/Cs
7711	-10° to 300°	370	1

*This thermometer is a replacement part for organic chemistry kits Cat. No. 6949.

7715 CORNING Brand, Rubber Thermometer Holder

Cat. No.	Approx. O.D. x I.D. (mm)	Qty/Cs
7715	17 x 13	1










TISSUE GRINDERS



7722 PYREX® Brand, Tissue Grinder, Dounce, 2 Glass Pestles

Supplied with two pestles to ensure dissociation of cells into fine particles with minimal damage to cell nuclei. Use the large clearance pestle for initial reduction of soft tissue. Complete the homogenization with the small clearance pestle. Particularly useful in enzyme studies where heat build-up must be avoided.

Cat. No.	Description	Approx. Capacity (mL)	Body O.D. x Height (mm)	Qty/Cs
7722-7	Tissue Grinder	7	15 x 117	1
7722-15	Tissue Grinder	15	20 x 145	1
7722-40	Tissue Grinder	40	27 x 210	1

7724 PYREX Brand, Tissue Grinder, Glass Pestle

Designed to handle both initial grinding and final homogenization in the same sequence of operations. The lower conical section is intended primarily for the initial grinding. To assist in this work the clearance between mortar and pestle can be adjusted at will by raising or lowering the pestle. The upper cylindrical section is for the final homogenization.

Description	Approx. Capacity (mL)	Body O.D. x Height	Pestle O.D. x Height (mm)	Qty/Cs
Tissue Grinder	1	19 x 83	7 x 155	1
Tissue Grinder	3	13 x 125	6 x 208	1
Tissue Grinder	15	20 x 175	10 x 267	1
Tissue Grinder	30	27 x 220	10 x 305	1
Tissue Grinder	50	32 x 225	16 x 345	1
Tissue Grinder	5	25 x 150	11 x 225	1
-	Tissue Grinder Tissue Grinder Tissue Grinder Tissue Grinder Tissue Grinder	DescriptionCapacity (mL)Tissue Grinder1Tissue Grinder3Tissue Grinder15Tissue Grinder30Tissue Grinder50	DescriptionCapacity (mL)HeightTissue Grinder119 x 83Tissue Grinder313 x 125Tissue Grinder1520 x 175Tissue Grinder3027 x 220Tissue Grinder5032 x 225	Description Capacity (mL) Height Height (mm) Tissue Grinder 1 19 x 83 7 x 155 Tissue Grinder 3 13 x 125 6 x 208 Tissue Grinder 15 20 x 175 10 x 267 Tissue Grinder 30 27 x 220 10 x 305 Tissue Grinder 50 32 x 225 16 x 345

7724T PYREX Brand, Tissue Grinder, PTFE Pestle w/Steel Shaft

Recommended for soft tissues found in the liver and brain. Designed to handle both initial grinding and final homogenization in the same sequence of operations. Mortar is unground and the pestle contact surface is PTFE, threaded onto a stainless steel shaft.

Cat. No.	Description	Approx. Capacity (mL)	Body O.D. x Height (mm)	Qty/Cs
7724T-1	Tissue Grinder	1	13 x 110	1
7724T-3	Tissue Grinder	3	13 x 130	1
7724T-5	Tissue Grinder	5	19 x 150	1
7724T-15	Tissue Grinder	15	25 x 175	1
7724T-30	Tissue Grinder	30	27 x 215	1
7724T-50	Tissue Grinder	50	32 x 225	1

7725 PYREX Brand, Tissue Grinder, Glass Pestle

These tissue grinders (homogenizers) are used in preparing small samples for pathological and biochemical studies. Designed to be motor-driven. Use a friction clutch to eliminate damage to the pestle from pieces of connective tissue or muscle. The clearance between the ground tube and pestle is approximately 0.15 mm. The parts are ground to a medium grind to insure adequate abrasive qualities, yet deliver a fine homogenous sample.

Cat. No.	Description	Working Capacity (mL)	Approx. O.D. x Body Length (mm)	Qty/Pk	Qty/Cs
7725-13	Complete	3	16 x 100	1	4
7725-16	Complete	9	18 x 150	1	4
7725-19	Complete	16	21 x 150	1	4
7725-25	Complete	50	27 x 200	_	1

Caution: If used with a motor-driven device, the attachment must contain some form of friction release clutch to prevent damage to the apparatus. The user should wear a protective glove of sufficient thickness to prevent injury in the event of failure of the glass components.









7725T PYREX[®] Brand, Tissue Grinder, Potter-Elvehjem, Teflon[®] Pestle

Homogenization occurs as the sample and buffer are forced through the cylindrical portion of the mortar as the pestle is rotated downward. Mortar is unground and pestle contact surface is PTFE, threaded onto a stainless steel shaft.

Cat. No.	Description	Approx. Capacity (mL)	Body O.D. x Height (mm)	Qty/Cs
7725T-5X	Tissue Grinder	0.5	9x50	1
7725T-1	Tissue Grinder	1	9 x 65	1
7725T-3	Tissue Grinder	3	16 x 70	1
7725T-5	Tissue Grinder	5	16 x 95	1
7725T-8	Tissue Grinder	8	16 x 110	1
7725T-17	Tissue Grinder	17	21 x 150	1
7725T-45	Tissue Grinder	45	27 x 180	1

7726 PYREX Brand, Ten Broeck, Homogenizer

These 40 mL capacity PYREX homogenizers are designed for grinding small samples for pathological and biochemical work. The catch basin bulb has a 55mm outer diameter. Made in accordance with Federal Specification DD-T-363a. It may be used manually but is adaptable for use with a slow speed stirrer by means of a rubber stopper and a connecting rod.

Cat. No.	Description	Size	Mortar Tube O.D. x Length (mm)	Pestle O.D. x Length (mm)	Ground Zone Length (mm)	Approx. Total Length (mm)	Qty/Cs
7726-L	Complete	L	26 x 210	20 x 335	130	340	1

Caution: If used with a motor-driven device, the attachment must contain some form of friction release clutch to prevent damage to the apparatus. The user should wear a protective glove of sufficient thickness to prevent injury in the event of failure of the glass components.

7727 PYREX Brand, Ten Broeck, Homogenizer, Pour Spout

These grinders are designed for use in hand grinding small samples for pathological or biochemical studies. It may also be motor driven at low speed if some form of friction release is provided. The mortar tubes and pestles are ground to be interchangeable. Clearance between the two parts is approximately 0.15 mm. The medium grind provides the required abrasive action to deliver well homogenized samples. Made in accordance with Federal Specification NNN-T-360B.

Cat. No.	Description	Size (mL)	Mortar Tube O.D. x Length (mm)	Pestle O.D. x Length (mm)	Bulb O.D. (mm)		Pestle Opening Stopper No.	Approx. Total Length (mm)	Qty/ Pk	Qty/ Cs
7727-2	Complete	2	16 x 100	10.5 x 165	20	60	00	170	1	4
7727-7	Complete	7	18 x 130	12.6 x 195	25	80	00	200	1	4
7727-15	Complete	15	21 x 150	15.8 x 235	35	90	1	240	1	4
7727-40	Complete	40	27 x 210	22.1 x 335	50	130	3	340	1	2

Caution: If used with a motor-driven device, the attachment must contain some form of friction release clutch to prevent damage to the apparatus. The user should wear a protective glove of sufficient thickness to prevent injury in the event of failure of the glass components.

TRAPS

7150 PYREX Brand, Spargers for Tekmar Purge and Trap Equipment

PYREX purge and traps glassware is designed for use in Tekmar® purge and trap equipment.

Cat. No.	Description	Qty/Cs
7150-25	Fritless Sparger, 25 mL (2000)	1
7150-25F	Frit Sparger, 25 mL (2000)	1
7150-5	Fritless Sparger, 5 mL (2000)	1
7150-5F	Frit Sparger, 5 mL (2000)	1

7155 PYREX Brand, Needle Sparger Glassware

Cat. No.	Description	Qty/Cs
7155-25	Needle Sparger, 25 mL	4
7155-5	Needle Sparger, 5 mL	4

















Cat. No.	Description	Qty/Cs
7160-25F	Frit Sparger, 25 mL (ALS and 4000)	1
7160-5F	Frit Sparger, 5 mL (ALS and 4000)	1

7165 PYREX Brand, Spargers for Tekmar Automatic Sample Concentrators

Cat. No.	Description	Qty/Cs
7165-25F	Frit Sparger, 25 mL (LSC-2, LSC-3)	1
7165-5F	Frit Sparger, 5 mL (LSC-2, LSC-3)	1

7175 PYREX brand, Glassware for Tekmar Heated Samplers

Cat. No.	Description	Qty/Cs
7175-150	Sampler, 150 mm	24
7175-4H	Headspace Purge Tube, 4 1/2"	6
7175-9FN	Fritted Purge Tube	1
7175-9N	Needle Purge Tube, 9 ¹ /2"	6

7729 PYREX Brand, Vacuum, Separable, § Joint

With a full length outer \$ joint on the outer tube and an inner \$ joint on the inner tube. The top and side tubulations are the same O.D. as the center tube and have a length of 75 mm.

Cat. No.	Description	O.D. x Length Below Joint (mm)	Outer O.D. x Length Below Joint (mm)	Inner \$ Joint Size	Qty/Pk	Qty/Cs
7729-28	Complete	28 x 200	10 x 175	29/42	1	4
7729-32	Complete	32 x 225	13 x 200	34/45	1	4
7729-38	Complete	38 x 250	16 x 225	40/50	1	2
7729-41	Complete	42 x 250	20 x 225	45/50	1	2
7729-48	Complete	48 x 250	20 x 225	50/50	_	1
7729-51	Complete	52 x 250	20 x 225	55/50	1	2

TUBES

6980 PYREX Brand, NMR Tubes, 5 mm Diameter

Precision NMR tubes made from quality PYREX borosilicate glass for compatibility with ground joints, valves, and vacuum racks. Made using precision bore tubing manufacturing techniques proven most reliable in NMR applications. Complete selection of tubes for all types of NMR spectrometers, from 60 to 600 MHz. All 5 mm NMR sample tubes have O.D. = 4.97 +0.000-0.013 mm I.D. of all except basic tubes are 4.20 +0.013-0.000 mm.

Description	Length (Inches)	For NMR MHz	Concentricity TIR* (Inches)	Camber TIR* (Inches)	Qty/ Pk	Qty/ Cs
Superior Plus	7	400-750	0.0005	0.00025	_	5
Superior Plus	8	400-750	0.0005	0.00035	_	5
Superior	7	300-500	0.0005	0.0005	-	5
Superior	8	300-500	0.0005	0.0006	_	5
Deluxe Plus	7	250-400	0.0010	0.0010	-	5
Deluxe Plus	8	250-400	0.001	0.0011	_	5
Deluxe	7	200-400	0.002	0.0005	_	5
Deluxe	8	200-400	0.002	0.0006	_	5
Regular Plus	7	100-250	0.002	0.0010	5	10
Regular Plus	8	100-250	0.002	0.0011	5	10
Regular	7	60-100	0.002	0.0020	5	10
Regular	8	60-100	0.002	0.0021	5	10
Basic	7	60	0.003	0.0020	5	10
Basic	8	60	0.003	0.0021	5	10
	Superior Plus Superior Plus Superior Superior Deluxe Plus Deluxe Plus Deluxe Regular Plus Regular Plus Regular Regular Basic	Description (Inches) Superior Plus 7 Superior Plus 8 Superior 7 Superior 8 Superior 8 Deluxe Plus 7 Deluxe Plus 8 Deluxe Plus 8 Deluxe Plus 8 Deluxe Plus 8 Regular Plus 7 Regular Plus 8 Regular Plus 7 Regular Plus 8 Regular Plus 8 Regular Plus 8 Regular Plus 9 Regular 7 Regular 8 Regular 8 Regular 8	Description (Inches) MHz Superior Plus 7 400-750 Superior Plus 8 400-750 Superior Plus 8 400-750 Superior 7 300-500 Superior 8 300-500 Superior 8 250-400 Deluxe Plus 7 200-400 Deluxe Plus 7 200-400 Deluxe 7 100-250 Regular Plus 8 100-250 Regular 7 60-100 Regular 8 60-100 Basic 7 60	Description(Inches)MHzTIR* (Inches)Superior Plus7400-7500.0005Superior Plus8400-7500.0005Superior7300-5000.0005Superior8300-5000.0005Superior8300-5000.0005Deluxe Plus7250-4000.0010Deluxe Plus8250-4000.001Deluxe Plus8200-4000.002Deluxe8200-4000.002Regular Plus7100-2500.002Regular Plus8100-2500.002Regular760-1000.002Basic7600.003	Description(Inches)MHzTIR* (Inches)TIR* (Inches)Superior Plus7400-7500.00050.00025Superior Plus8400-7500.00050.00035Superior7300-5000.00050.0005Superior8300-5000.00050.0006Deluxe Plus7250-4000.00100.0010Deluxe Plus8250-4000.0020.0005Deluxe Plus8200-4000.0020.0006Deluxe7200-4000.0020.0006Regular Plus7100-2500.0020.0010Regular Plus8100-2500.0020.0011Regular760-1000.0020.0021Basic7600.0030.0020	Description(Inches)MHzTIR* (Inches)TIR* (Inches)PkSuperior Plus7400-7500.00050.00025-Superior Plus8400-7500.00050.00035-Superior7300-5000.00050.0005-Superior8300-5000.00050.0006-Superior8300-5000.00050.0006-Deluxe Plus7250-4000.00100.0010-Deluxe Plus8250-4000.0020.0005-Deluxe Plus8200-4000.0020.0006-Deluxe7200-4000.0020.00105Regular Plus7100-2500.0020.00115Regular Plus8100-2500.0020.00205Regular760-1000.0020.00215Basic7600.0030.00205

*TIR = Total Indicator Reading





6982 PYREX® Brand, NMR Tubes, 10 mm Diameter

Similar to No. 6980 NMR tubes but with O.D. = 10.00 + 0.000 - 0.013 mm and I.D. = 9.07 ± 0.013 mm, and 7 inches long.

Description	For NMR MHz	Concentricity TIR* (Inches)	Camber TIR (Inches)	Qty/Cs
Superior	400-600	0.0015	0.0005	5
Regular Plus	200-300	0.002	0.001	5
Regular	60-100	0.003	0.015	5
	Superior Regular Plus	DescriptionMHzSuperior400-600Regular Plus200-300	DescriptionMHzTIR* (Inches)Superior400-6000.0015Regular Plus200-3000.002	DescriptionMHzTIR* (Inches)TIR (Inches)Superior400-6000.00150.0005Regular Plus200-3000.0020.001

*TIR = Total Indicator Reading

6984 PYREX Brand, NMR, Microcell System

Easy-to-use microsample system works with No. 6980 PYREX 5 mm NMR tubes. Avoid diluting of valuable microsamples. Three configurations in one simple-to-use system.

Cat. No. Description		Capacity (µL)	Qty/Pk	Qty/Cs
6984-18SB	Spherical Bulb	20	10	20
6984-8C	Capillary	7	10	20
6984-110C	Cylindrical Bulb	105	_	5
6984-TH Teflon® Holder		_	_	2
6984-PR	Positioning Rod	_	_	5

6989 Caps for NMR Tubes

Replacement caps for No. 6980 and No. 6982 PYREX NMR tubes. Proper method to remove caps is to slice them from the tube. Caps for 5mm tubes come in eight assorted/mixed colors. Packed in bags of 100.

Cat. No.	Description	Bags/Cs	Qty/Cs
6989-5	5 mm NMR Tube Caps	10	1000
6989-10	10 mm NMR Tube Caps	10	1000

7815 PYREX Brand, Bleed, Capillary Tip

For bleeding gases, steam or liquids below the liquid surface of sidearm distillation flasks.

Cat. No.	Approx. O.D. x Length (mm)	Qty/Cs
7815-19	7 x 280	1

*This tube is also a replacement part for organic chemistry kits Cat. Nos. 6949E, 6949G, and 6949K.

7900 PYREX Brand, Digestion, Folin-Wu

Fabricated from specially selected tubing for product durability. Engraved white-filled graduations at 25 and 50 mL.

Cat. No.	Capacity (mL)	Tol.(± mL)	Approx. O.D. x Length (mm)	Qty/Cs
7900-25	50.0	0.4	25 x 200	1

7952 PYREX Brand, Lifetime Red[™], Taylor, Universal, Graduated

This tube is for general hospital laboratory work. It was designed by Dr. F.N.L. Taylor, Boston City Hospital, for determinations involving multiple calibrations and for carrying out digestions. Graduated at 12.5, 25, 35, and 50 mL, and supplied with a durable, white enamel marking spot.

Cat. No.	Capacity (mL)	Tol. (± mL)	Approx. O.D. x Length (mm)	Qty/Cs
7952-25	50.0	0.4	25 x 200	1











7995 PYREX® Brand, Hybridization, Screw Cap, Graduated

35mm I.D. tubes available in three standard lengths for use in hybridization incubators with rotators. A more convenient method requiring smaller probe solution volumes. Comes with Corning® standard GL 45 orange plug-seal cap incorporating a silicone O-ring to ensure a leakresistant seal. The optional Corning vented membrane cap is available for low temperature assays.

Cat. No.	Description	Approx. I.D. x Length (mm)	Qty/Cs
7995-100	Tube, Cap, O-Ring, 100 mm L	35 x 100	2
7995-150	Tube, Cap,O-Ring, 150 mm L	35 x 150	2
7995-300	Tube, Cap, O-Ring, 300 mm L	35 x 300	2
1395-OR	O-Ring, Silicone	-	10
1395-45LTC	Cap for 7995 Tube	_	20

8060 PYREX Brand, Centrifuge, Conical, Beaded Rim

Uniform glass distribution in the wall, taper and bottom provides improved mechanical strength, prevents the formation of failure-causing stress regions during centrifuging and insures the highest degree of accuracy.

Cat. No.	Capacity (mL)	Approx. O.D. x Length (mm)	Qty/Pk	Qty/Cs
8060-3	3.0	11 x 76	2	12
8060-5	5.0	13 x 101	2	12
8060-15	15.0	17 x 120	2	12
8060-50	50.0	28 x 135	2	12

8061 PYREX Brand, Centrifuge, Conical, Pennyhead Stopper

Uniform glass distribution in the wall, taper and bottom provides improved mechanical strength and prevents the formation of failure-causing stress during centrifuging and insures the highest degree of accuracy. This microcentrifuge tube conforms to ASTM E-237. Tubes are fitted with a No. 9 Pennyhead stopper.

Cat. No.	Capacity (mL)	Approx. O.D. x Length (mm)	Stopper No.	Qty/Cs
8061-3	3	11 x 90	9	1

For replacement stoppers, see Cat. No. 7660.

8080 PYREX Brand, Centrifuge, Conical, Beaded Rim, Graduated

These tubes have white enamel graduations. The 10 and 15 mL sizes are graduated upward from tip in 0.1 mL divisions. The 50 mL size is graduated upward from tip to 10 mL in 0.5 mL divisions, and from 10 to 50 mL in 1 mL divisions.

Cat. No.	Capacity (mL)	Approx. O.D. x Length (mm)	Qty/Pk	Qty/Cs
8080-15	15.0	17 x 119	_	12
8080-50	50.0	28 x 135	2	12

8082 PYREX Brand, Centrifuge, Conical, Screw Cap, Graduated

These tubes have white enamel graduations. The 15 mL size is graduated upward from the tip in 0.1 mL divisions. the 50 mL size is graduated upward from tip to 10 mL in 0.5 mL divisions, and from 10 to 50 mL in 1 mL divisions. The phenolic screw cap is fabricated of a resin which is specially formulated to resist the effects of temperature and steam. Caps have a glued-in, white rubber liner.

Cat. No.	Capacity (mL)	Approx. O.D. x Length (mm)	G.P.I. Thread Finish	Qty/Cs
8082-15	15.0	17 x 134	15-415	12
8082-50	50.0	28 x 150	24-410	12

For phenolic caps, see Cat. No. 9999.









8084 PYREX® Brand, Centrifuge, Conical, Pennyhead \$ Stopper, Graduated

These tubes have white enamel graduations. The 5 and 15 mL sizes are graduated upward from the tip in 0.1 mL divisions. The 50 mL size is graduated upward from tip to 10 mL in 0.5 mL divisions, and from 10 to 50 in 1 mL divisions. The pennyhead stopper is solid.

Cat. No.	Capacity (mL)	₹ Stopper No.	Approx. O.D. x Length (mm) (Exclusive of Stopper)	Qty/Pk	Qty/Cs
8084-5	5.0	9	13 x 120	1	12
8084-15	15.0	13	17 x 139	_	12
8084-50	50.0	16	28 x 151	1	12

For stopper only, see Cat. No. 7660.

8101 PYREX Brand, Centrifuge, Conical, Beaded Rim, Colored Graduations

These tubes have sharp, colored enamel graduations and markings. The tubes are the same size and shape as our Cat. Nos. 8060 and 8080. They have precision formed tips and uniform walls throughout for a high degree of accuracy and mechanical strength.

Cat. No.	Capacity (mL)	Approx. O.D. x Length (mm)	Qty/Cs
8101-15	15.0	17 x 120	12
8101-50	50.0	28 x 135	1

8120 PYREX Brand, Centrifuge, Conical, Heavy Duty, Beaded Rim

Made to the same O.D. and length specifications as No. 8060, but of increased wall thickness for greater mechanical strength. In order to conform with outside diameter and overall length limitations imposed by shields, it has been necessary to reduce the capacity of all heavy duty tubes.

Cat. No.	Capacity (mL)	Approx. O.D. x Length (mm)	Qty/Cs
8120-12	12.0	17 x 120	12

8124 PYREX Brand, Centrifuge, Conical, Heavy Duty, Pennyhead Stopper

Uniform glass distribution in the wall, taper and bottom provides improved mechanical strength and prevents the formation of failure causing stress regions during centrifuging. With a solid \$ pennyhead stopper.

Cat. No.	(mL)	No.	Length (mm)	Qty/Pk	Qty/Cs
8124-12	12.0	13	17 x 135	1	12
8124-40	40.0	16	28 x 149	1	12

For stopper, see Cat. No. 7660.

8140 PYREX Brand, Centrifuge, Conical, Heavy Duty, Beaded Rim, Graduated

Of heavy wall construction, for greater mechanical strength, with durable, white enamel graduations. The 12 mL size is graduated upward from tip in 0.1 mL divisions. The 40 mL size is graduated in 0.5 mL divisions to 10 mL, and from 10 to 40 mL in 1 mL divisions.

Cat. No.	Capacity (mL)	Approx. O.D. x Length (mm)	Qty/Pk	Qty/Cs
8140-12	12.0	17 x 120	_	12
8140-40	40.0	28 x 135	6	12









8142 PYREX® Brand, Centrifuge, Conical, Heavy Duty, Screw Cap, Graduated

Constructed of heavy wall glass for greater mechanical strength. Graduations are with durable white enamel. The 10 mL size is graduated upward from tip in 0.1 mL divisions. The 40 mL size is graduated in 0.5 mL divisions to 10 mL, and from 10 to 40 in 1 mL divisions. Tubes are fitted with a phenolic screw cap.

Cat. No.	Capacity (mL)	Approx. O.D. x Length (mm)	GPI Thread Finish	Qty/Cs
8142-10	10	17 x 118	15-415	1
8142-40	40	28 x 147	24-400	1

For phenolic cap, see Cat. No. 9999.

8160 PYREX Brand, Centrifuge, Oil, Graduated

In accordance with standard methods of testing for water and sediment in petroleum products. White graduations upward to 0.5 mL in divisions of 0.05 mL; from 0.5 mL to 2 mL in divisions of 0.1 mL; from 2 mL to 3 mL in divisions of 0.2 mL; from 3 mL to 5 mL in divisions of 0.5 mL; from 5 mL to 10 mL in divisions of 1 mL; from 10 mL to 25 mL in divisions of 5 mL and at 50, 75, and 100 mL.

Cat. No.	Capacity (mL)	Approx. O.D. x Length (mm)	Qty/Cs
8160-100	100.0	38 x 200	12

Reference: ASTM D-96, D-91, D-893 and D-1796.

8180 PYREX Brand, Lifetime Red[™], Centrifuge, Oil, Graduated

In accordance with standard methods of testing for water and sediment in petroleum products. White graduations against a permanent red panel. Graduated upward to 0.5mL in divisions of 0.05 mL; from 0.5 mL to 2 mL in divisions of 0.1 mL; from 2 mL to 3 mL in divisions of 0.2 mL; from 3 mL to 5 mL in divisions of 0.5 mL; from 5 mL to 10 mL in divisions of 1 mL; from 10 mL to 25 mL in divisions of 5mL and at 50, 75, and 100 mL.

Cat. No.	Capacity (mL)	Approx. O.D. x Length (mm)	Qty/Cs
8180-100	100.0	38 x 200	12
D.C. ACTIVE	0 (D 01 D 003 D 150 (

Reference: ASTM D-96, D-91, D-893, and D-1796.

8190 PYREX Brand, Centrifuge, Oil, Graduated

In accordance with standard methods of testing for water and sediment in petroleum products. With white graduations as listed. Tube is calibrated "to contain" and the subdivisions and capacity tolerances are indicated.

Capacity Cat. No.	(mL)	Range (mL)	Grad. Interval (mL)	From-To	Tolerance (± mL)	Approx. O.D. x Length (mm)	Qty/ Pk	Qty/ Cs
8190-100	100.0	0.0-0.5	0.05	0.0-0.1	0.02	45 x 165	2	12

Reference: ASTM D-96.

8200 PYREX Brand, Centrifuge, Oil, Pear-Shaped, Graduated

For determination of water and sediment in petroleum products. Fabricated from mold-blown blanks to insure uniform shape and greater mechanical strength. The stem has white graduations from 0 to 1.5 mL in 0.1 mL divisions. The body is graduated from 1.5 mL to 5 mL in 0.5mL divisions; from 5 mL to 10 mL in 1 mL divisions; and at 15, 20, 25, 50, and 100 mL.

Cat. No.	Capacity (mL)	Approx. O.D. x Length (mm)	Qty/Cs
8200-100	100.0	58 x 158	12

Reference: ASTM D-96 and D-1966.

8220 PYREX Brand, Centrifuge, Goetz, Pear-Shaped, Graduated

The lower stem is graduated upward to 1 mL in 0.05 mL divisions. The body is graduated from 1 mL to 5 mL in 1 mL divisions; from 5 mL to 50 mL in 5 mL divisions; and from 50 mL to 100 mL in 10 mL divisions.

Cat. No.	Capacity (mL)	Approx. O.D. x Length (mm)	Qty/Cs
8220-100	100.0	58 x 159	12

















10411

8240 PYREX® Brand, Centrifuge, Round Bottom, Pourout

Round bottom tube with pourout spout for easy decanting.

Cat. No.	Capacity (mL)	Approx. O.D. x Length (mm)	Qty/Pk	Qty/Cs
8240-50	50.0	29 x 116	-	12
8240-100	100.0	33 x 158	6	12

8300 PYREX Brand, Centrifuge, Short Conical Bottom, Pourout, Graduated

The durable, white enamel scale is graduated from 0 to 10 mL in 0.5 mL divisions, and from 10 mL to 50 mL in 1 mL divisions.

		Approx. O.D. x	
Cat. No.	Capacity (mL)	Length (mm)	Qty/Cs
8300-50	50.0	29 x 118	12

8320 PYREX Brand, Centrifuge, Heavy Duty, Short Conical Bottom, Pourout

A heavy-walled, short conical bottom tube. With pourout spout for easy decanting.

Cat. No.	No. Capacity (mL) Approx. O.D. x Length (mm)		Qty/Cs	
8320-40	40.0	29 x 116	12	

8340 PYREX Brand, Centrifuge, Heavy Duty, Short Conical Bottom, Pourout, Graduated

Heavy wall construction. Graduated to 10 mL in 0.5 mL divisions, and from 10 to 40 mL in 1 mL divisions. Graduations are in durable white enamel.

Cat. No.	Capacity (mL)	Approx. O.D. x Length (mm)	Qty/Pk	Qty/Cs	
8340-40	40.0	29 x 118	4	12	_

8360 Kolmer Graduated Centrifuge Tubes, Beaded Rim

These tubes are used in connection with the Wasselman test and to measure H₂O content and potassium ions in oil muds. API RP 13B standard testing method. Graduated in 0.1 mL divisions up to 4 mL, and 0.2 mL divisions from 4 to 10 mL. Graduations are durable white enamel.

Cat. No.	Capacity (mL)	Approx. O.D. x Length (mm)	Qyt/Cs
8360-10	10.0	17 x 125	12

8422 PYREX Brand, Centrifuge, Heavy Duty, Round Bottom, Screw Cap

These tubes are useful for the handling of sputum specimens. Digestion, shaking, neutralizing and centrifuging can be performed in one container. They are also useful for other clinical and microbiological tests. Screw caps resist the effects of temperature and steam. The 50 mL tube has a black phenolic cap with a glued-in, white rubber liner. The 100mL tube has a white polypropylene cap with a Teflon[®] liner.

Cat. No.	Approx. Capacity (mL)	Approx. O.D. x Length (mm)	G.P.I. Thread Finish	Qty/Cs
8422-50	50.0	29 x 122	24-410	12
8422-100	100.0	43 x 139	38-400	1

For phenolic cap for 50 mL tube, see Cat. No. 9999.

8424 Round Bottom Centrifuge Tubes, Pennyhead Stoppers

Round bottom, non-graduated centrifuge tube with \$ solid glass penny head stopper. Rockefeller Institute of Medical Research type.

Cat. No.	Description	Approx. Capacity (mL)	§ Stopper No.	Approx. O.D. x Length (mm)	Qty/Cs
8424-50	Complete	50.0	13	29 x 133	12













Made from Code No. 7800 glass. The 100 and 90 mm sizes are available with both ends open or with one end open and one closed. All tubes have a 0.2-0.25 mm wall range.

Cat. No.	Description	Approx. Length (mm)		Wall Tol. (± mm)	O.D. Range (mm)	I.D. Range (mm)	Approx. Pcs/Vial	Vials/ Cs	Qty/ Cs
9530-1	Open Ends	100	0.20	0.02	1.5-1.8	-	100	20	2000
9530-2	Open Ends	100	0.25	0.03	-	0.8-1.1	100	20	2000
9530-3	1 Open/1 Closed End	90	0.20	0.02	1.5-1.8	-	100	20	2000
9530-4	1 Open/1 Closed End	90	0.25	0.03	-	0.8-1.1	100	20	2000

9540 PYREX Brand, Thiele, Melting Point

For melting point determination tests.

Cat. No.	Approx. O.D. x Length (mm)	Qty/Pk	Qty/Cs
9540-25	25 x 150	2	12

9560 PYREX Brand, Thiele-Dennis, Melting Point

Modified in design to increase the rate of circulation.

Cat. No.	Approx. O.D. x Length (mm)	Qty/Pk	Qty/Cs
9560-25	25 x 165	2	12

9610 PYREX Brand, Weathering Test, Graduated

Graduated upward to 0.5 mL in divisions of 0.05 mL, from 0.5 mL to 3 mL in 0.1 mL divisions, from 3 mL to 5 mL in 0.5 mL divisions and from 5 mL to 100 mL in 1 mL divisions. Made with a 3 mm vent hole located 180° from the front of the tube.For testing propane, butane and isobutane mixtures. Reference: *California Natural Gasoline Association*, Specifications TS-441-3, ASTM D-1837, D-2158.

Cat. No.	Capacity (mL)	Approx. O.D. x Height (mm)	Qty/Cs
9610-100	100	37 x 200	1

9800 PYREX Brand, Test, Beaded Rim

These tubes are made from special tubing to give the optimum wall thickness. They are well annealed, resistant to heat and chemically stable. Rims are fire-polished.

Cat. No.	Capacity (mL)	Approx. O.D. x Length (mm)	Qty/Pk	Qty/Cs
9800-10	3	10 x 75	72	720
9800-12	5	12 x 75	72	720
9800-13	9	13 x 100	72	720
9800-15	14	15 x 125	72	720
9800-16	20	16 x 150	72	576
9800-18	27	18 x 150	72	576
9800-20	34	20 x 150	72	576
9800-25	55	25 x 150	72	288
9800-25X	70	25 x 200	48	192



9820 PYREX® Brand, Culture, Rimless

Rimless for greater convenience in plugging and rack storage. Walls and bottoms are of uniform thickness. Ends are fire-polished. The 6, 22, and 25 mm O.D. tubes do not have marking spots.

Cat. No.	Capacity (mL)	Approx. O.D. x Length (mm)	Qty/Pk	Qty/Cs
9820-6	0.5	6 x 50	72	720
9820-10	3.0	10 x 75	72	720
9820-12*	5.0	12 x 75	72	720
9820-13**	9.0	13 x 100	72	720
9820-16	11.0	16 x 100	72	576
9820-16X	15.0	16 x 125	72	576
9820-16XX	20.0	16 x 150	72	576
9820-18	27.0	18 x 150	72	576
9820-20	34.0	20 x 150	72	576
9820-22	50.0	22 x 175	72	432
9820-25	55.0	25 x 150	72	288
9820-25X	70.0	25 x 200	48	192

*Kahn tubes. ** Wasserman tube.

9825 PYREX Brand, Culture, Screw Cap

Furnished with deep-form phenolic caps to facilitate handling and sealing after autoclaving. Caps are fabricated from a special formula resistant to the effects of temperature and steam in autoclaving. Caps are provided with a glued-in, white rubber liner. The white enamel marking spot gives an excellent surface for pencil notations. Pencil marks are easily erased.

Approx. Capacity (mL)	Approx. O.D. x Length (mm)	G.P.I. Thread Finish	Qty/Pk	Qty/Cs
9.0	13 x 100	13-415	144	288
11.0	16 x 100	15-415	144	288
15.0	16x125	15-415	144	288
20.0	16 x 150	15-415	144	288
25.0	20 x 125	18-415	96	192
34.0	20 x 150	18-415	96	192
50.0	22 x 175	18-415	48	192
55.0	25 x 150	24-410	48	144
70.0	25 x 200	24-410	48	144
170.0	38 x 200	38-430M	12	48
	Capacity (mL) 9.0 11.0 15.0 20.0 25.0 34.0 50.0 55.0 70.0	Capacity (mL)Length (mm)9.013 x 10011.016 x 10015.016x12520.016 x 15025.020 x 12534.020 x 15050.022 x 17555.025 x 15070.025 x 200	Capacity (mL)Length (mm)Thread Finish9.013 x 10013-41511.016 x 10015-41515.016 x 15015-41520.016 x 15015-41525.020 x 12518-41534.020 x 15018-41550.022 x 17518-41555.025 x 15024-41070.025 x 20024-410	Capacity (mL)Length (mm)Thread FinishQty/Pk9.0 $13 \ge 100$ $13-415$ 144 11.0 $16 \ge 100$ $15-415$ 144 15.0 $16 \ge 125$ $15-415$ 144 20.0 $16 \ge 150$ $15-415$ 144 25.0 $20 \ge 125$ $18-415$ 96 34.0 $20 \ge 150$ $18-415$ 96 50.0 $22 \ge 175$ $18-415$ 48 55.0 $25 \ge 150$ $24-410$ 48

For phenolic caps, see Cat. No. 9999.

69825 PYREXPLUS® Brand, Culture, Screw Cap, Protective Coating*

Tube features a protective polymer coating for longer product life and safety. Protective coating helps prevent glass from shattering and reduces spills. Autoclavable (121°C) and resistant to thermal shock. Furnished with deep-form phenolic caps to facilitate handling and sealing. Caps are resistant to autoclaving and feature glued-in, white rubber liners.

Cat. No.	Approx. Capacity (mL)	Approx. O.D. x Length (mm)	G.P.I. Thread Finish	Qty/Pk	Qty/Cs
69825-13	9.0	13 x 100	13-415	72	144
69825-16X	15.0	16 x 125	15-415	72	144
69825-20X	34.0	20 x 150	18-415	32	96
69825-25	55.0	25 x 150	24-410	24	48

For phenolic cap only, see Cat. No. 9999.

Do not place over direct heat or flame. Do not heat above 121°C moist heat or 110°C dry heat. *Covered by U.S. Patent #4940613







9826 PYREX® Brand, Culture, Screw Cap with Teflon® Liner

Similar to No. 9825, but phenolic cap has a PTFE interface firmly bonded to the glued-in rubber liner, providing a sure and highly inert sealing face.

Cat. No.	Approx. O.D. x Length (mm)	Approx. Capacity (mL)	G.P.I. Thread Finish	Qty/Pk	Qty/Cs
9826-13	13 x 100	9.0	13-415	144	288
9826-16	16 x 100	11.0	15-415	144	288
9826-16X	16 x 125	15.0	15-415	144	288
9826-16X X	16 x 150	20.0	15-415	144	288
9826-20	20 x 125	25.0	18-415	96	192
9826-20X	20 x 150	34.0	18-415	96	192
9826-25	25 x 150	55.0	24-410	48	144
9826-25X	25 x 200	70.0	24-410	48	144

For phenolic caps, see Cat. No. 9998.

9850 PYREX Brand, Culture, Flat Bottom, Rimless

These new culture tubes with flat bottoms are ideal for plant tissue culture and general culture work. The flat bottom facilitates use with agar slants. Walls and bottoms are of uniform thickness. The tubes are rimless for greater convenience in plugging and rack storage. Optional polypropylene two position closure. Position closure open for gas exchange or closed for humidified environment. Internal drip ring minimizes contamination.

Cat. No.	Description	Approx. Capacity (mL)	Approx. Diam. x Length (mm)	Qty/Pk	Qty/Cs
26796-38	Closure*	_	38	50	100
26797-38	Closure	_	38	50	100
9850-25	Tube	39.0	25 x 100	50	100
9850-25X	Tube	47.0	25 x 120	50	100
9850-25XX	Tube	59.0	25 x 150	50	100
9850-40	Tube	130.0	40 x 130	50	100
26794-25	Closure*	_	25	36	72
26795-25	Closure	_	25	36	72
26798-40	Closure	_	40	36	72
26799-40	Closure*	_	40	24	72
*Onen al alaguna					

*Orange closure.

9860 PYREX Brand, Ignition, Heavy Wall, Rimless

These ignition tubes are made of Code No. 7740 glass and are satisfactory for most applications encountered in school work where temperatures above 600°C are not required. These tubes perform well when continually used at temperatures up to 500°C, or for short periods to 600°C.

Cat. No.	Approx. O.D. x Length (mm)	Qty/Pk	Qty/Cs
9860-14	14 x 100	72	288
9860-16	16 x 125	72	288
9860-18	18 x 150	72	144
9860-20	20 x 150	72	144
9860-25	25 x 200	24	120





FRITTED WARE



32940 PYREX® Brand, Gooch Type, High Form, Fritted Disc

Particularly adapted to analytical work where precipitates are dried to constant weight at 110°C. Also suitable for higher temperatures, in which case it is advisable to heat in an electric furnace. Crucibles should not be subject to sudden temperature changes. In order to avoid strain, they should not be removed from the furnace until the temperature has dropped to 250°C. For low form, see Cat. No. 32960.

Cat. No.	Capacity (mL) and Porosity	Diam. of Disc (mm)	Approx. O.D. x Height (mm)	Qty/Pk	Qty/Cs
32940-30C	30C	30	35 x 60	_	12
32940-30M	30M	30	35 x 60	_	12
32940-30F	30F	30	35 x 60	3	12
32940-50C	50C	40	45 x 60	_	9
32940-50M	50M	40	45 x 60	_	9
32940-50F	50F	40	45 x 60	_	1

For filter tube only, see Cat. No. 9480.

32960 PYREX Brand, Gooch Type, Low Form, Fritted Disc



Particularly adapted to analytical work where precipitates are dried to constant weight at 110°C. Also suitable for higher temperatures, in which case it is advisable to heat in an electric furnace. Crucibles should not be subjected to sudden temperature changes. In order to avoid strain, they should not be removed from the furnace until the temperature has dropped to 250°C. For high form, see Cat. No. 32940.

Cat. No.	Capacity (mL) and Porosity	Diam. of Disc (mm)	Approx. O.D. x Height (mm)	Qty/Pk	Qty/Cs
32960-15C	15C	20	30 x 44	_	1
32960-15M	15M	20	30 x 44	_	1
32960-30C	30C	30	41 x 50	3	12
32960-30M	30M	30	41 x 50	_	12
32960-30F	30F	30	41 x 50	3	12

For filter tube only, see Cat. No. 9480.

33950 PYREX Brand, Fritted Disc



Designed for use in PYREX brand extractors, where it is desirable to weigh the material extracted or where paper thimbles may be attacked by the chemicals used. For PYREX brand extractors and extraction apparatus, see Cat. Nos. 3740 through 3880.

Cat. No.	Approx. Body Diam. (mm)	Approx. Overall Height (mm)	Qty/Pk	Qty/Cs
33950-SC	25	85	1	9
33950-MEC	35	90	_	1
33950-MC	35	90	1	6
33950-LEC	45	130	_	1
33950-LC	45	130	1	6





Designed by Dr. H.E. Morton of the University of Pennsylvania, this convenient glass bacteriafiltering assembly with an ultra-fine fritted disc eliminates the need for rubber stoppers and the usual difficulties encountered when sterilizing rubber. Contamination-free solutions are obtained as a result of the following design features:

- The 10 mm sidearm on the apparatus permits the insertion of a plug.
- A recess at the bottom of the outer ground joint also allows a plug.

39525 PYREX Brand, Gas Dispersion, Fritted Disc

Diam. of Disc (mm) and Porosity

20 C

30 C

39530 PYREX Brand, Gas Dispersion, Vertical Type, Fritted Disc

The inverted **\$** 29/26 ground joint provides further assurance of sterile solutions since nonsterile solutions are prevented from entering the flask when disassembling the unit. The unit will withstand the repeated sterilizations usually employed in laboratories.

Cat. No.	Description	Capacity (mL)	Dia. of Disc (mm)	Approx. Overall Height (mm)	Qty/Cs
33990-250	Complete	250	40	282	1

These tubes, with a fritted disc at an angle of 90° , are used to disperse or scrub gas in liquids. The size of gas bubbles depends upon the porosity of the fritted disc and the liquid used. The finer porosity discs give smaller bubbles; however, greater gas pressure is required. The approximate overall dimension across the disc and stem is 35 mm for a 20 mm disc and 45 mm for a 30 mm disc.

Tube has a fritted disc at an angle of approximately 15°. This permits the small gas bubbles to rise from the disc surface without excessive formation of large bubbles. Its performance is comparable to that of a horizontal disc. These tubes can be used in test tubes or flasks since a large opening is not required.

Approx.

Length (mm)

250

250

250

Approx. Length (mm)

250

250

Dia. of

Stem (mm)

6

6

8

Qty/Cs

1

1

Qty/Cs

1

1

1



Cat. No.

39525-20C

39525-30C

Cat. No.

39530-20C

39530-30C

39530-40C







Diam. of Disc (mm)

and Porosity

20 C

30 C

40 C



Tube is used to disperse or scrub gas in liquids. The size of gas bubbles depends upon the porosity of the fritted disc and the liquid used. The finer porosity discs give smaller bubbles. However, greater gas pressure is required. The 12 mm. O.D. fritted cylinder permits insertion through small openings.

Cat. No.	Diam. of Disc (mm) and Porosity	Approx. Length (mm)	Dia. of Stem (mm)	Qty/Cs
39533-12C	12 C	250	8	6
39533-12EC	12 EC	250	8	6



39534 PYREX® Brand, Gas Dispersion, Horizontal Type, Fritted Disc

Tube is used to disperse or scrub gas in liquids. The size of gas bubbles depends upon the porosity of the fritted disc and the liquid used. The finer porosity discs give smaller bubbles, however greater gas pressure is required. Centrally located stem permits insertion through small openings.

Cat. No.	Diam. of Disc (mm) and Porosity	Approx. Length (mm)	Dia. of Stem (mm)	Qty/Cs
39534-30C	30 C	250	6	1
39534-30EC	30 EC	250	6	1

WATCH GLASS

9985 PYREX Brand, Watch Glass


These watch glasses possess high chemical durability, thus preventing contamination of solutions. They are molded to the same radius of curvature for convenient stacking. The heavy wall and uniform fire-polished edge provide mechanical strength. The outside diameter cannot be controlled within close limits and a slight degree of out-of-round can be expected to occur.

Cat. No.	Diam. Size (mm)	Fits Beaker Size (mL)	Qty/Pk	Qty/Cs
9985-65	65	150	12	144
9985-75	75	250	12	72
9985-90	90	400	12	72
9985-100	100	600	12	144
9985-125	125	1000	12	144
9985-150	150	2000	12	144

9990 PYREX Brand, Ribbed Watch Glass/Beaker Cover

Designed for use as a beaker cover. Ribs are molded into the glass so that they can't pop off as they do when cane is sealed to standard watch glasses. Permits reflux of digestate and escape of excess vapor. Eliminates risk of contamination from dropped hooks or props. Meets EPA requirements for methods 3005, 3010, and 3020.

Cat. No.	Description	Fits Beaker Size (mL)	Dia. (mm)	Qty/Cs
9990-75	Ribbed	250	75	12
9990-100	Ribbed	600	100	12
9990-125	Ribbed	1000	125	12



101

Disposable Glass

COVER GLASS

Corning's special, optically clear, water-white cover glass is resistant to surface attach or weathering and will remain clear for extended periods of time. Packed one ounce per pack and 10 packs per case.

2865 CORNING® Brand, No. 1, Squares

The thickness of No. 1 squares is 0.12 to 0.16 mm.

Cat. No.	Approx. Size (mm)	Approx. Pcs/Oz	Qty/Cs
2865-18	18 x 18	240	10 oz
2865-22	22 x 22	160	10 oz
2865-25	25 x 25	124	10 oz

2935 CORNING Brand, No. 1, Rectangles

The thickness of No. 1 rectangles is 0.12 to 0.16 mm.

Cat. No.	Approx . Size (mm)	Approx. Pcs/Oz	Qty/Cs
2935-223	22 x 30	118	10 oz
2935-224	22 x 40	88	10 oz
2935-225	22 x 50	72	10 oz
2935-243	24 x 30	108	10 oz
2935-244	24 x 40	81	10 oz
2935-245	24 x 50	65	10 oz
2935-246	24 x 60	54	10 oz

2870 CORNING Brand, No. 1¹/₂, Squares

The thickness of No. $1\frac{1}{2}$ squares is 0.16 to 0.19 mm.

Cat. No. Approx. Size (mm)		Approx. Pcs/Oz	Qty/Cs	
2870-18	18 x 18	198	10 oz	
2870-22	22 x 22	135	10 oz	
2870-25	25 x 25	102	10 oz	

2940 CORNING Brand, No. 1¹/₂, Rectangles

The thickness of No. 1¹/₂ rectangles is 0.16 to 0.19 mm.

Cat. No.	Approx. Size (mm)	Approx. Pcs/Oz	Qty/Cs
2940-223	22 x 30	97	10 oz
2940-224	22 x 40	73	10 oz
2940-225	22 x 50	58	10 oz
2940-243	24 x 30	89	10 oz
2940-244	24 x 40	67	10 oz
2940-245	24 x 50	54	10 oz
2940-246	24 x 60	45	10 oz

2875 CORNING Brand, No. 2, Squares

The thickness of No. 2 squares is 0.19 to 0.25 mm.

Cat. No.	Approx . Size (mm)	Approx. Pcs/Oz	Qty/Cs
2875-18	18 x 18	159	10 oz
2875-22	22 x 22	106	10 oz
2875-25	25 x 25	82	10 oz









Qty/Pk

½ GR

½ GR

Qty/Cs

10 GR

10 GR

MICROSCOPE SLIDES

2947 CORNING® Brand, Plain

Cat. No.	Approx. Size (mm)	Thickness (mm)	Qty/Pk	Qty/Cs
2947-3x1	3" x 1"	0.90-1.10	¹ /2 GR	10 GR
2947-75x25	75 x 25	0.90-1.10	¹ /2 GR	10 GR
2947-75x38	75 x 38	0.90-1.10	¹ /2 GR	5 GR
2947-75x50	75 x 50	0.90-1.10	¹ /2 GR	5 GR

Thickness (mm)

0.90-1.10

0.90-1.10







2949 CORNING Brand, Frosted Two Sides, One End

2948 CORNING Brand, Frosted One Side, One End Approx. Size (mm)

3" x 1"

75 x 25

Cat. No.	Approx. Size (mm)	Thickness (mm)	Qty/Pk	Qty/Cs
2949-75x25	75 x 25	0.90-1.10	¹ /2 GR	10 GR

PIPETS

Cat. No.

2948-3x1

2948-75x25

7058 PYREX® Disposable Glass Bacteriological Pipets, Multi-Pack, Sterile, Plugged, Graduated

These pipets meet the requirements recommended by the American Public Health Association as shown in "Standard Methods for the Examination of Dairy Products." This pipet is very convenient when duplicate platings are to be made on the same medium or for plating differential medium for the determination of gram-negative bacteria, mold and yeast, or total plate count. Both sizes are designed for gravity feed (blow-out is not required). These cotton-plugged pipets are packaged in sterile bags. This allows the use of several pipets at a time without contamination of the entire case. New I.S.O. color-coding is printed directly on the tear strip for easy identification by size.

Cat. No.	Capacity (mL)	Pcs/Bag	Bags/Pk	Qty/Cs	Pk/Cs
7058-1X	1.1	25	10	500	2
7058-2X	2.2	25	10	500	2

7077 PYREX Brand, Disposable Glass Serological, Individually Wrapped, Sterile, Plugged

These pipets, calibrated "to deliver" with blow-out, offer long, slender, tapered tips to make pipetting go faster and easier. All pipets have negative graduations and fire-polished tips for burrfree, even flow rates. Easy-open Steri-View™ wrappers (one side paper, one side plastic) have color-coded sizes printed directly on the paper for easy identification by size. Colors conform to I.S.O. standards. Reference: ASTM E-714.

Cat. No.	Capacity (mL)	Negative Grad. (mL)	Grad. Interval (mL)	Total Length (mm)	Qty/Pk	Pk/Cs	Qty/Cs
7077-1N	1.0	0.2	.01	290	200	4	800
7077-2N	2.0	0.2	.01	290	180	4	720
7077-5N	5.0	1.0	.1	290	120	6	720
7077-10N	10.0	2.0	.1	290	100	6	600









7077B PYREX[®] Brand, Disposable Glass Serological, Shorty, Individually Wrapped, Sterile, Plugged

These shorty pipets, calibrated "to deliver" with blow-out, are ideal for use in confined areas. The 5, 10, and 25 mL sizes have tooled tops and the 50 mL has a polypropylene top end. Negative graduations on each pipet make it applicable for both serological and measuring procedures. I.S.O. color coding is printed directly on the Steri-View wrapper.

Cat. No.	Capacity (mL)	Neg. Grad. (mL)	Grad. Interval (mL)	Total Length (mm)	Qty/Pk	Pk/Cs	Qty/Cs
7077B-1	1.0	0.5	.01	215	250	2	500
7077B-5	5.0	3.0	.1	215	200	2	400
7077B-10	10.0	4.0	.2	215	200	2	400
7077B-25	25.0	5.0	.2	300	100	4	400
7077B-50*	50.0	3.0	.5	358	25	2	50

Do not pipet by mouth. We suggest using a mechanical pipetting device.

*50 mL size features negative and reverse graduations.

7078 PYREX Brand, Disposable Glass Serological, Multi-Pack, Sterile, Plugged

Designed for the larger-volume user, these pipets are calibrated "to deliver" with blow-out, and are packed to permit easy access to several pipets at a time without contaminating the entire case. Similar to Cat. No. 7077, except multi-packed in plastic bags. New I.S.O. color-coding is printed directly on the tear strip for easy identification by size. Reference: ASTM E-714.

Cat. No.	Capacity (mL)	Negative Grad. (mL)	Grad. Interval (mL)	Total Length (mm)	Qty/ Bag	Bags/ Pk	Pk/ Cs	Qty/ Cs
7078-5X	0.5	0.2	.01	215	25	10	2	500
7078-1N	1.0	0.2	.1	290	50	5	4	1000
7078-1CN	1.0	0.2	.01	290	50	5	4	1000
7078-2N	2.0	0.2	.01	290	35	5	4	700
7078-5N	5.0	1.0	.1	290	30	8	4	960
7078-10N	10.0	2.0	.1	290	20	6	6	720
Do not ninot h	www.web Wee		haniaal ninattina dar					

Do not pipet by mouth. We suggest using a mechanical pipetting device.

7078A PYREX Brand Disposable Glass Serological Pipets, Wide-Tip, Multi-Pack, Sterile, Plugged

These sterile disposable wide orifice glass pipets are calibrated "to deliver" (TD) with blow-out, and are used when testing viscous liquids or suspensions. Designed with wider tips than standard pipets, they are easier to fill and discharge when ground-up particulate matter is used for microbiological tests. They are ideal for transferring agar, emulsifying or antifoaming agents, thycelial and fermentation broths. They are packaged in plastic bags, so several can be used at a time without contaminating the entire pack. New I.S.O. color coding is printed directly on the tear strip for easy identification by size.

Cat. No.	Capacity (mL)	Negative Grad. (mL)	Grad. Interval (mL)	Pieces/ Bag	Bags /Pk	Qty/Cs	Pk/Cs
7078A-5	5.0	1.0	.1	25	8	400	2
7078A-10	10.0	2.0	.1	20	10	400	2





7078B PYREX® Brand, Disposable Glass Serological, Shorty, Multi-Pack, Sterile, Plugged

These shorty pipets, calibrated "to deliver" with blow-out, are ideal for use in confined areas. The 5, 10, and 25 mL sizes have tooled tops and the 50 mL has a polypropylene top end. Negative graduations on each pipet make it applicable for both serological and measuring procedures. Packaged in plastic bags so several can be removed without contaminating the entire pack. I.S.O. color-coding is printed directly on the tear strip.

Cat. No.	Capacity (mL)	Negative Grad. (mL)	Grad. Interval (mL)	Total Length (mm)	Qty/ Bag	Bags/ Pk	Pk/Cs	Qty/Cs
7078B-1	1.0	0.5	.01	215	10	25	2	500
7078B-5	5.0	3.0	.1	215	10	20	2	400
7078B-10	10.0	4.0	.2	215	10	20	2	400
7078B-25	25.0	5.0	.2	300	5	20	4	400
7078B-50*	50.0	3.0	.5	358	5	_	10	50

Do not pipet by mouth. We suggest using a mechanical pipetting device. *50 mL size features negative and reverse graduations.

7078D PYREX Brand Disposable Glass Serological Pipets, Flip-Top Canister Pack, Sterile, Plugged

These pipets are calibrated "to deliver" (TD) with blow-out. They are packed in a flip-top canister to keep the pipets racked. These pipet canisters come sealed in polyethylene bags for sterility. New I.S.O. color-coding is printed directly on the tear strip for easy identification by size. Reference: ASTM E-714.

Cat. No.	Capacity (mL)	Negative Grad. (mL)	Grad. Interval (mL)	Pcs/Canister	Qty/Cs	Pk/Cs
7078D-1	1.0	0.2	.01	50	500	10
7078D-5	5.0	1.0	.1	25	400	16
7078D-10	10.0	2.0	.1	25	400	16

7079 PYREX Brand Disposable Glass Serological Pipets, Bulk Pack, Nonsterile, Unplugged

These disposable PYREX glass pipets are calibrated "to deliver" (TD) with blow-out and offer long, slender, tapered tips to make pipetting go faster and easier. All pipets have negative graduations and fire polished tips for burr-free, even flow rates. Nonsterile, unplugged and bulk packed. Reference: ASTM E-714.

Cat. No.	Capacity (mL)	Negative Grad. (mL)	Grad. Interval (mL)	Pieces/ Bag	Bags/Pk	Qty/Cs	Pk/Cs
7079-5X	0.5	0.2	.01	125	1	500	2
7079-1N	1.0	0.2	.01	50	5	1000	4
7079-2N	2.0	0.2	.01	35	5	700	4
7079-5N	5.0	1.0	.1	30	8	960	4
7079-10N	10.0	2.0	.1	20	6	720	6

7095B & 7095D CORNING® Brand, Bulk Pack, Non-Sterile, Non-Plugged

Corning disposable glass Pasteur pipets are available in convenient Packages. One-time use eliminates the danger of cross-contamination of valuable specimens or laboratory reagents. These pipets feature a constriction one inch below the top to facilitate plugging. They are ideal for rapid non-volumetric transfer work in bacteriology, immunology, hematology and serology studies, as well as blood bank and clinical chemistry procedures.

Cat. No.	Size (Inches)	Qty/Pk	Qty/Cs	
7095B-5X	5.75	5	1000	
7095B-9	9	5	1000	
7095B-NMR	Long Tip	_	100	
7095D-5X	5.75	5	1000	
7095D-9	9	5	1000	









TUBES, CULTURE



99445 PYREX® Brand, Culture, Disposable, Rimless, Dispenser Pack and Bulk Pack

These one-use culture tubes are packaged for your convenience in easy-to-open, easy-to-use packs. The three small sizes come in a dispenser arrangement, and the larger sizes are bulk-packed. Made of borosilicate glass to reduce pH changes and contaminants potentially leached from soda-lime glass.

Cat. No.	Approx. Volume (mL)	O.D. x Length (mm)	Qty/Pk	Qty/Cs
99445-10	4.0	10 x 75	250	1000
99445-12	6.0	12 x 75	250	1000
99445-13	10.0	13 x 100	250	1000
99445-15	11.0	15 x 85	250	1000
99445-16	15.0	16 x 100	250	1000
99445-16X	19.0	16 x 125	250	1000
99445-16XX	23.0	16 x 150	250	1000
99445-18	28.5	18 x 150	250	500
99445-20	36.0	20 x 150	250	500

99447 PYREX Brand, Culture, Disposable, Round Bottom, White Marking Spot, Screw Cap Style, Bulk Pack

Designed for both tissue culture and general bacteriological work. Tubes are made of borosilicate glass and are sold without caps.

Cat. No.	Approx. Volume (mL)	O.D. x Length (mm)	G.P.I. Thread Finish	Qty/Pk	Qty/Cs
99447-13	7.5	13 x 100	13-415	250	1000
99447-16	15.5	16 x 125	15-415	250	1000
99447-16X	19.0	16 x 150	15-415	250	1000
99447-161	11.5	16 x 100	15-415	250	1000
99447-20	24.0	20 x 150	18-415	250	500
99447-20X	30.0	20 x 150	18-415	250	500

For caps, see Cat. No. 99999.

99448 PYREX Brand, Culture, Disposable, Flat Bottom, Screw Cap Style, Bulk Pack

Tube has flat bottom and comes without marking spot. Tubes are made of borosilicate glass and are sold without caps.

Cat. No.	Approx. Volume (mL)	O.D. x Length (mm)	G.P.I. Thread Finish	Qty/Pk	Qty/Cs
99448-16	17.0	16 x 125	15-415	250	1000
99448-16X	11.5	16 x 100	15-415	250	1000
99448-19	29.5	19.5 x 145	18-415	250	500

For caps, see Cat. No. 99999.

99449 PYREX Brand, Culture, Disposable, Round Bottom, Screw Cap Style, Bulk Pack

A round bottom tube without marking spot. Tubes are made of borosilicate glass and are sold without caps.

Cat. No.	Approx. Volume (mL)	O.D. x Length (mm)	G.P.I. Thread Finish	Qty/Pk	Qty/Cs
99449-13	7.5	13 x 100	13-415	250	1000
99449-16	11.5	16 x 100	15-415	250	1000
99449-16X	15.0	16 x 125	15-415	250	1000
99449-16XX	19.0	16x150	15-415	250	1000
99449-20	24.0	20 x 125	18-415	250	500
99449-20X	30.0	20 x 150	18-415	250	500

For caps, see Cat. No. 99999.





TUBES, CENTRIFUGE

These tubes feature more consistent uniform wall thickness, a well formed conical tapered tip and durable tip radius. The tubes are designed to withstand centrifugation up to 3,000 RCF.

99501 PYREX® Brand, Centrifuge, Disposable Glass, Ungraduated, Snap Cap

Cat. No.	Approx. Volume (mL)	O.D. x Length (mm)	Cap Style	Snap Cap	Qty/ Cs
99501-5	5	13 x 110	Snap Cap Closure	99500-1	125
99501-10	10	16 x 114	Snap Cap Closure	99500-2	125
99501-15	15	17 x 126	Snap Cap Closure	99500-2	125
99501-50	50	29 x 137	Tooled Rim	N/A	72

Snap caps are sold separately. Product is supplied nonsterile.

99502 PYREX Brand, Centrifuge, Disposable Glass, Ungraduated, Screw Cap Closure

Cat. No.	Approx. Volume (mL)	O.D. x Length (mm)	Thread Finish	Cap Style	Screw Cap	Qty/ Cs
99502-5	5	13 x 110	13-415	Screw Cap Closure	9998-13 99999-13	125
99502-10	10	16 x 114	15-415	Screw Cap Closure	9998-15 99999-15	125
99502-15	15	17 x 126	15-415	Screw Cap Closure	9998-15 99999-15	125
99502-50	50	29 x 137	24-400	Screw Cap Closure	9999-24	72

Screw caps are sold separately. Product is supplied nonsterile.

CAPS

99500 CORNING® Brand, Snap Cap, Polyethylene, Orange

Corning orange polyethylene snap caps are manufactured to rigorous standards to ensure a leak proof seal.

Cat. No.	Description	Qty/Cs
99500-1	Fits 5mL Tube	500
99500-2	Fits 10mL and 15mL Tube	500



99999 CORNING Brand, Phenolic, Disposable, Bulk Pack

Made of a phenolic compound. These caps have a white rubber liner.

Cat. No.	G.P.I. Thread Finish	Outside Height	Qty/Cs
99999-13	13-415	13.5	1000
99999-15	15-415	16.0	1000
99999-18	18-415	17.5	1000





PYREX[®] VISTA[™] Glassware



70000 PYREX VISTA Standard Low Griffin Beakers

These PYREX VISTA standard Griffin Beakers with spout, manufactured to provide balance between thermal shock resistance and mechanical strength. For convenience, the 250 through 1000 mL beakers have a double graduated metric scale to indicate approximate content. All sizes have blue graduations and an extra large blue marking spot. The 10 mL size is not graduated. The beakers are designed to ASTM E-960.

Cat. No.	Capacity (mL)	Qty/Cs	Pk/Cs
70000-10	10	24	2
70000-20	20	24	2
70000-30	30	24	2
70000-50	50	24	2
70000-100	100	24	2
70000-150	150	24	2
70000-250	250	24	2
70000-400	400	24	2
70000-600	600	12	2
70000-1L	1000	12	2
/0000-1L	1000	12	2

70022 PYREX VISTA Cylinders, Single Metric Scale, Class A, To Contain

These PYREX VISTA Class A graduated cylinders are calibrated to contain (TC) and have blue enamel graduations. The cylinder capacity is in accordance with ASTM E-1272. The 10 mL size has a funnel top. For bumper guard only, See Cat. No. 3066.

Cat. No.	Capacity (mL)	Qty/Cs	Pk/Cs
70022-10	10	24	24
70022-25	25	18	18
70022-50	50	18	18
70022-100	100	12	12
70022-250	250	12	12
70022-500	500	8	8

70024 PYREX VISTA Cylinders, Single Metric Scale, Class A, To Deliver

These PYREX VISTA Class A graduated cylinders are calibrated to deliver (TD) and have blue enamel graduations. The cylinder capacity is in accordance with ASTM E-1272. The 10 mL size has a funnel top for easier filling.

Cat. No.	Capacity (mL)	Qty/Cs	Pk/Cs
70024-10	10	24	24
70024-25	25	18	18
70024-50	50	18	18
70024-100	100	12	12
70024-250	250	12	12
70024-500	500	8	8





70075 PYREX[®] VISTA[™] Cylinder, Plastic Base with Blue Graduations, To Contain, Economy

These PYREX VISTA cylinders are calibrated "to contain" (TC). They are supplied in two parts – a strong, accurate glass graduate and a detachable, sturdy plastic base which absorbs impacts and reduces breakage. Tolerances are $\pm 5\%$ of total at any point. By removing the base, the graduate can be conveniently stacked. Bumper guards are supplied with 2 5mL through 100 mL inclusive. The 10 mL has a funnel top for careful pouring. read. Snap caps are supplied with all sizes.

Cat. No.	Capacity (mL)	QtyPk
70075-10	10	12
70075-25	25	12
70075-50	50	12
70075-100	100	12

70165 CORNING® Soda Lime Petri Culture Dishes

These flat, clear Corning dishes are made from soda lime silica glass and will withstand repeated sterilization (wet or dry). The edges are beaded to provide greater mechanical strength. The bead also provides a means to equally space the side walls of the bottom and cover, thereby reducing the capillary action of the condensed moisture on the sides. They are not affected chemically or thermally by any of the methods commonly employed in laboratories where sterilization is routinely used. The covered dish is not airtight. Bottoms also have a triangular enamel reference point for serial dilutions.

Cat. No.	Size (mm)	Qty/Cs	Pk/Cs
70165-60	60 x 15	24	2
70165-100	100 x 10	24	2
70165-101	100 x 15	24	2
70165-102	100 x 20	24	2
70165-152	150 x 20	24	2

70100 PYREX VISTA Flat Bottom Boiling Flask, Short Neck

These PYREX VISTA flat bottom boiling flasks have full length outer 24/40 \$ joints, but with shorter necks. Wall thicknesses are controlled to provide balance between thermal expansion and mechanical strength for greater shock resistance. The flat bottom boiling flasks are designed to ASTM E-1403. Adapter Cat. Nos. 8800, 8820 and 8825 are used to connect flasks with different size joints, thus allowing numerous combinations for diverse assemblies.

Cat. No.	Capacity (mL)	§ Joint Size	Qty/Cs	Pk/Cs
70100-125	125	24/40	12	-
70100-250	250	24/40	12	2
70100-500	500	24/40	12	2
70100-1L	1000	24/40	2	2

70320 PYREX VISTA Round Bottom Boiling Flasks, Short Neck

These PYREX VISTA round bottom boiling flasks have full length outer \$ joints, but with shorter necks. They are manufactured from No. 7740 borosilicate glass. Wall thicknesses are controlled to provide balance between thermal expansion and mechanical strength for greater shock resistance. The round bottom boiling flasks are designed to ASTM E-1403. Adapter Nos. 8800, 8820 and 8825 are used to connect flasks with different size joints, thus allowing numerous combinations for diverse assemblies.

Cat. No.	Capacity (mL)	§ Joint Size	Qty/Cs	Pk/Cs
70320A-50	50	19/38	4	2
70320-100	100	24/40	4	2
70320-250	250	24/40	4	2
70320-500	500	24/40	4	2
70320-1L	1000	24/40	2	2
70320-2L	2000	24/40	2	2















70980 PYREX[®] VISTA[™] Narrow Mouth Erlenmeyer Flasks

These narrow mouth PYREX VISTA Erlenmeyer flasks have uniform wall thickness which provide the proper balance between mechanical strength and thermal shock resistance. Approximate graduations are in durable blue enamel. An extra large blue marking space is also provided. The Erlenmeyer flasks are designed to ASTM E-1404 Type 1.

Cat. No.	Capacity (mL)	Qty/Cs	Pk/Cs
70980-25	25	24	2
70980-50	50	24	2
70980-125	125	24	2
70980-250	250	24	2
70980-500	500	12	2
70980-1L	1000	12	2

70340 PYREX VISTA Filtering Flask

These PYREX VISTA filtering flasks have sidearm tubulations and have blue gradations to show approximate capacity. The neck finish affords a fit for rubber stoppers. Tubulation O.D. on sizes up to 1000 mL is 10 mm. The filtering flasks are designed to ASTM E-1406 Type 2.

Cat. No.	Capacity (mL)	Qty/Cs	Pk/Cs
70340-250	250	12	2
70340-500	500	12	2
70340-1L	1000	12	2

70360 PYREX VISTA Micro Filtering Flask, with Tubulation

These PYREX VISTA small filtering flasks are recommended for microchemical use. All flasks have permanent blue enamel marking spots. The filtering flasks are designed to ASTM E-1406 Type 2.

Cat. No.	Capacity (mL)	Qty/Cs	Pk/Cs
70360-25	25	12	2
70360-50	50	12	2
70360-125	125	12	2

70640 PYREX VISTA Volumetric Flasks, Class A, Glass § Stopper

These PYREX VISTA volumetric flasks provide precise volume measurement. The necks are tooled for $\mathbf{\$}$ glass stoppers. The graduation line is sharp and permanent and large blue block letters make the inscription easy to read. These Class A volumetric flasks have been manufactured to Class A tolerances as established by ASTM E-694 for volumetric ware, ASTM E-542 for calibration of volumetric ware and ASTM E-288 for volumetric flasks.

Cat. No.	Capacity (mL)	Stopper	Qty/Cs	Pk/Cs
70640-10	10	9	12	-
70640-25	25	9	12	2
70640-50	50	9	12	2
70640-100	100	13	12	2
70640-200	200	13	12	2
70640-250	250	16	12	2
70640-500	500	16	12	2
70640-1L	1000	20	2	2
70640-2L	2000	27	2	2

ALL CONTRACTOR

70581 PYREX[®] VISTA[™] Volumetric Flasks, Class B, Polyethylene Snap-Cap

These PYREX VISTA Class B volumetric flasks have capacity tolerances are twice those specified for Class A volumetric ware. The graduation line is sharp and permanent; large blue block letters make inscriptions easy to read. Snap-caps are supplied with all sizes.

Cat. No.	Capacity (mL)	Qty/Cs	Pk/Cs
70581-10	10	12	-
70581-25	25	12	2
70581-50	50	12	2
70581-100	100	12	2
70581-250	250	12	2
70581-500	500	6	1
70581-1L	1000	4	1
70581-2L	2000	4	1

70710 PYREX VISTA Volumetric Pipets, Class A, Reusable

These PYREX VISTA volumetric pipets are manufactured to Class A capacity tolerances as indicated by ASTM E-969. Sizes 1 mL through 10 mL are color-coded.

Cat. No.	Capacity (mL)	Color Code	Qty/Cs	Pk/Cs
70710-1	1	Blue	12	-
70710-2	2	Orange	12	_
70710-5	5	White	12	-
70710-10	10	Red	12	-

70800 PYREX VISTA Test Tubes, Beaded Rim

These PYREX VISTA test tubes are annealed, resistant to heat and chemically stable. Rims are fire-polished. The 25 mm diameter tubes do not have a marking spot.

Cat. No.	Approx. Volume (mL)	O.D. x Length (mm)	Qty/Cs	Pk/Cs
70800-10	3	10 x 75 mm	200	4
70800-12	5	12 x 75 mm	200	4
70800-13	9	13 x 100 mm	200	4
70800-15	14	15 x 125 mm	200	4
70800-16	20	16 x 150 mm	200	4
70800-18	27	18 x 150 mm	200	4
70800-20	34	20 x 150 mm	200	4
70800-25	55	25 x 150 mm	200	4
70800-25X	70	25 x 200 mm	200	4



70820 PYREX[®] VISTA[™] Rimless Culture Tubes

These reusable PYREX VISTA rimless culture tubes offer greater convenience in plugging and rack storage. Ends are fire-polished. The 22 and 25 mm O.D. tubes do not have blue marking spots.

Cat. No.	Approx. Volume (mL)	O.D. x Length (mm)	Qty/Cs	Pk/Cs
70820-6	0.5	6 x 50 mm	200	4
70820-10	3	10 x 75 mm	200	4
70820-12	5	12 x 75 mm	200	4
70820-13	9	13 x 100 mm	200	4
70820-16	11	16 x 100 mm	200	4
70820-16X	15	16 x 125 mm	200	4
70820-16XX	20	16 x 150 mm	200	4
70820-18	27	18 x 150 mm	200	4
70820-20	34	20 x 150 mm	200	4
70820-22	50	22 x 150 mm	200	4
70820-25	55	25 x 150 mm	200	4
70820-25X	70	25 x 200 mm	200	4

70825 PYREX VISTA Screw Cap Culture Tubes, Phenolic Caps

These PYREX VISTA culture tubes are supplied with deep-form phenolic caps with a rubber liner to facilitate handling and sealing after autoclaving. The blue enamel marking spot gives an excellent surface for pencil notations. Pencil marks are easily erased. For replacement phenolic caps, see Cat. No. 9999.

Cat. No.	Approx. Volume (mL)	O.D. x Length (mm)	Qty/Cs	Pk/Cs
70825-13	9	13 x 100	200	4
70825-16	11	16 x 100	200	4
70825-16X	15	16 x 125	200	4
70825-16XX	20	16 x 150	200	4
70825-20	25	20 x 125	200	4
70825-20X	34	20 x 150	200	4
70825-25	55	25 x 150	200	4





DIGITAL HOT PLATES, STIRRERS, AND STIRRING HOT PLATES

The new Corning[®] digital hot plates and stirrers are made with the same durability and quality Corning has been putting into Pyroceram[®] top products since 1964. Digital displays are only available on 5" x 7" and 10" x 10" models. All models include Pyroceram top and a two year warranty.

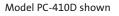
- Twin display stirring hot plate Truly affordable unit shows both temperature and stirring speed on separate digital displays to ensure accuracy time and time again.
- **Precise liquid temperatures and stirring speeds** Temperature accuracy within ±2°C and stirring speeds at ±5% of the speed setting you choose
- **Digital displays** Indicate when set tempeature and stirring speeds are reached. Facilitiate repeatability of standard operating procedures.
- **Safety indicators** Power button and hot top indicators warn if unit is plugged in or is too hot to touch. Products have been independently tested and evaluated for compliance to product safety standards.
- Angled front panel and large knobs Minimizes damage from spills and puts controls right at your fingertips

Digital Hot Plates

Model Number	Voltage	Temp. Range	Top Plate Size
PC-400D	120V/60Hz	5-550°C	5" x 7" (12.7 x 17.8 cm)
PC-600D	120V/60Hz	5-550°C	10" x 10" (25.4 x 25.4 cm)
PC-400D	100V/60Hz	5-550°C	5" x 7" (12.7 x 17.8 cm)
PC-600D	100V/60Hz	5-550°C	10" x 10" (25.4 x 25.4 cm)
PC-400D	230V/50Hz	5-550°C	5" x 7" (12.7 x 17.8 cm)
PC-600D	230V/50Hz	5-550°C	10" x 10" (25.4 x 25.4 cm)
	PC-400D PC-600D PC-400D PC-600D PC-400D	PC-400D 120V/60Hz PC-600D 120V/60Hz PC-400D 100V/60Hz PC-600D 100V/60Hz PC-600D 100V/60Hz PC-400D 230V/50Hz	PC-400D 120V/60Hz 5-550°C PC-600D 120V/60Hz 5-550°C PC-400D 100V/60Hz 5-550°C PC-600D 100V/60Hz 5-550°C PC-600D 100V/60Hz 5-550°C PC-400D 230V/50Hz 5-550°C

Digital Stirrers

Cat. No.	Model Number	Voltage	Stir Range	Top Plate Size
120V/60Hz				
6795-410D	PC-410D	120V/60Hz	60-1150 RPM	5" x 7" (12.7 x 17.8 cm)
6795-610D	PC-610D	120V/60Hz	60-1150 RPM	10" x 10" (25.4 x 25.4 cm)
100V/60Hz				
6797-410D	PC-410D	100V/60Hz	60-1150 RPM	5" x 7" (12.7 x 17.8 cm)
6797-610D	PC-610D	100V/60Hz	60-1150 RPM	10" x 10" (25.4 x 25.4 cm)
230V/50Hz				
6798-410D	PC-410D	230V/50Hz	60-1150 RPM	5" x 7" (12.7 x 17.8 cm)
6798-610D	PC-610D	230V/50Hz	60-1150 RPM	10" x 10" (25.4 x 25.4 cm)
6798-610D	PC-610D	230V/50Hz	60-1150 RPM	10" x 10" (25.4 x 2



Model PC-400D shown





Model PC-420D shown



Hot Plate Accessories

Digital Stirring Hot Plates

Model Number	Voltage*	Temp./Stir Range	Top Plate Size
PC-420D	120V/60Hz	5-550°C/60-1150RPM	5" x 7" (12.7 x 17.8 cm)
PC-420D	120V/60Hz	5-550°C/60-1150RPM	5" x 7" (12.7 x 17.8 cm)
PC-620D	120V/60Hz	5-550°C/60-1150RPM	10" x 10" (25.4 x 25.4 cm)
PC-620D	120V/60Hz	5-550°C/60-1150RPM	10" x 10" (25.4 x 25.4 cm)
PC-420D	100V/60Hz	5-550°C/60-1150RPM	5" x 7" (12.7 x 17.8 cm)
PC-620D	100V/60Hz	5-550°C/60-1150RPM	10" x 10" (25.4 x 25.4 cm)
PC-420D	230V/50Hz	5-550°C/60-1150RPM	5" x 7" (12.7 x 17.8 cm)
PC-620D	230V/50Hz	5-550°C/60-1150RPM	10" x 10" (25.4 x 25.4 cm)
	Number PC-420D PC-420D PC-620D PC-620D PC-420D PC-420D PC-420D PC-420D PC-420D	Number Voltage* PC-420D 120V/60Hz PC-420D 120V/60Hz PC-620D 120V/60Hz PC-620D 120V/60Hz PC-620D 100V/60Hz PC-620D 100V/60Hz PC-420D 100V/60Hz PC-620D 100V/60Hz PC-420D 230V/50Hz	Number Voltage* Temp./Stir Range PC-420D 120V/60Hz 5-550°C/60-1150RPM PC-420D 120V/60Hz 5-550°C/60-1150RPM PC-620D 120V/60Hz 5-550°C/60-1150RPM PC-620D 120V/60Hz 5-550°C/60-1150RPM PC-620D 120V/60Hz 5-550°C/60-1150RPM PC-420D 100V/60Hz 5-550°C/60-1150RPM PC-420D 100V/60Hz 5-550°C/60-1150RPM PC-420D 230V/50Hz 5-550°C/60-1150RPM

6795-420KIT and 6795-620KIT include the 120V stirring hot plate plus temperature controller, support rod and stir bar retriever.

Temperature Controller and Accessories

When used with the digital hot plate or stirring hot plate, the external temperature controller ensures precision temperature accuracy of the liquid inside the vessel as opposed to the temperature of the hot plate top.

Cat. No.	Description	Used With Models
6795-PR*	Temperature Controller for digital hot plates & stirring hot plates	PC-400D/420D/600D/620D
6795KIT	Accessory Kit (includes 6795PR - External temperature controller, 440129 - Support rods, 18," 6970SR - Stir bar retriever)	PC-400D/420D/600D/620D
440129	Stainless Steel Support Rod – two 9" (45.7 cm) rods, ⁵ /16" diameter. Rods can be screwed together to 18"	All digital and PC-200/210/ 220/400/410/420
409831	Stainless Steel Support Rod – 24" (61.0 cm), ⁷ /16" diameter	PC-600/610/620
400084	Stainless Steel Support Rod – 12" (30.5 cm), ⁵ /16" diameter	All digital and PC-200/210/ 220/400/410/420
440140†	Boss Head Clamp for use with ⁵ /16" support rod & holding rod	All hot plates with ⁵ /16" or smaller support rod
440141	Holding Rod – thermocouple, stainless steel	All hot plates

*Temperature controllers are not available for use with stirrer only units. †Bosshead clamps to support rod, holding rod connects to bosshead. Temperature controller slides into holding rod.

HOT PLATES



Corning's exclusive glass-ceramic Pyroceram® top is standard on all hot plates except the Scholar[™] 170. All Pyroceram units come with a two year warranty.

PC-200 Hot Plate

Micro-chemistry size. Hot top indicator light.

Cat. No.	Model	Power	Top Size	Temp.	Weight	Dimensions (H x W x D)
6795-200	PC-200	120V/60Hz/ 253W/2.1A	4" x 5"	77-1022°F (25-550°C)	4 lbs. (1.8 kg.)	4.4" x 5.8" x 7.3"
6796-200	PC-200	230V/50Hz/ 253W/1.1A	4" x 5"	77-1022°F (25-550°C)	4 lbs. (1.8 kg.)	4.4" x 5.8" x 7.3"
6797-200	PC-200	100V/60Hz/ 253W/2.1A	4" x 5"	77-1022°F (25-550°C)	4 lbs. (1.8 kg.)	4.4" x 5.8" x 7.3"

Note: 230 volt 6796 hot plates come with UK plug.

Scholar[™] 170 Hot Plate



An economically priced hot plate that has a white enameled steel top plate that provides heat transfer up to 360°C. Dual heat shields dissipate heat and keep the case cool to the touch. Compact 5" x 5" size saves on bench space. UL/CUL approved, one year warranty.

Cat. No.	Model	Power	Top Size	Temp.	Weight	Dimensions (H x W x D)
6795-170	PC-170	120V/60Hz/ 250W/2.1A	5" x 5"	77-672°F (25-360°C)	3 lbs. (1.3 kg.)	4" x 5" x 5"
6796-170	PC-170	230V/50Hz/ 250W/1.1A	5" x 5"	77-672°F (25-360°C)	3 lbs. (1.3 kg.)	4" x 5" x 5"
6797-170	PC-170	100V/60Hz/ 250W/2.5A	5" x 5"	77-672°F (25-360°C)	3 lbs. (1.3 kg.)	4" x 5" x 5"

HOT PLATES/STIRRERS

Hot plate/stirrer units come with Corning's exclusive Pyroceram® top and have a two year warranty.

PC-220 Hot Plate/Stirrer

Micro-chemistry size. Hot top indicator light.

Cat. No.	Model	Power	Top Size	Stir Range	Temp.	Weight	Dimensions (L x W x D)
6795-220	PC-220	120V/60Hz/ 283W/2.4A	4"x 5"	60-1100 RPM	77-1022°F (25-550°C)	5.0 lbs.	4.4" x 5.8" x 7.3"
6796-220	PC-220	230V/50Hz/ 288W/1.3A	4"x 5"	60-1100 RPM	77-1022°F (25-550°C)	5.0 lbs.	4.4" x 5.8" x 7.3"
6797-220	PC-220	100V/60Hz/ 280W/2.8A	4"x 5"	60-1100 RPM	77-1022°F (25-550°C)	5.0 lbs.	4.4" x 5.8" x 7.3"

Note: 230 volt 6796 hot plate/stirrer comes with UK plug.

STIRRERS

PC-210 Stirrers come w/Corning's exclusive Pyroceram® top and have a two year warranty.

PC-210 Stirrers

Micro-chemistry size.

Cat. No.	Model	Power	Top Size	Temp.	Weight	Dimensions (L x W x D)
6795-210	PC-210	120V/60Hz/ 33W/0.3A	4"x 5"	60-1100 RPM	4.5 lbs.	4.4" x 5.8" x 7.3"
6796-210	PC-210	230V/50Hz/ 38W/0.17A	4"x 5"	60-1100 RPM	4.5 lbs.	4.4" x 5.8" x 7.3"
6797-210	PC-210	100V/60Hz/ 30W/0.3A	4"x 5"	60-1100 RPM	4.5 lbs.	4.4" x 5.8" x 7.3"

Note: 230 volt 6796 stirrers come with UK plug.



PC-611 Stirrers

The PC-611 is designed to stir large volumes of liquid with ease. The stirrer is designed for 5 gallon vessels (19L), but can stir up to 10 gallons. This powerful stirring is achieved with a very compact design that conserves bench space. The stirrer uses a magnet that is constructed out of rare earth metals for exceptional coupling strength. The magnet's strength also centers the stir bar quickly inside the vessel. Heavy duty motor and rugged plastic (ABS) top will provide years of reliable service. UL/CUL approved, one year warranty. 230V version is CE approved. Special Features: The PC-611 achieves vigorous stirring with a more compact unit at a lower cost than competitive units. The high volume stirrer can handle many applications that previously required an overhead stirrer.

Cat. No.	Model	Power	Top Size	Stir Range	Weight	Dimensions (L x W x D)
6795-611	PC-611	120V/50-60Hz/ 144W/1.2A	11" x 11"	100-1500 RPM	11.0 lbs. (5 kg.)	4.8" x 12.0" x 14.4"

Scholar[™] 171 Stirrer

The Scholar 171 Stirrer provides compact design, vigorous stirring with alternating current motor for longer life and rugged construction. UL/CUL approved, one year warranty.

Cat. No.	Model	Power	Top Size	Stir Range	Weight	Dimensions (L x W x D)
6795-171	PC-171	120V/60Hz/ 29W/.24A	5" x 5"	100-1600 RPM	4 lbs. (1.8 kg.)	3.2" x 5.0" x 5.0"

SS2I Stirrers

One position slow speed stirrer with integral control to accommodate up to a 2L vessel. One position model allows the user to spend less and save valuable bench space compared to multiple position units. Integral speed control and glass filled resin platform material.

Cat. No.	System Descr.	Speed Range (RPM)	No. Pos.	Nom. Stir Vol. per Pos.	Max. Vessel (Diam) (mm)	Dimen. LxWxH (mm)	Wgt. (kg)	Motor Type	Power
440811	1 x 2L	10-150	1	2L	150	150 x	0.9	DC,	120V/
						150 x 70		Stepper	60H

SS10I Stirrers

One position slow speed stirrer with integral control to accommodate up to a 10L vessel. Smooth reliable stirring at slow speeds helps promote healthy cell growth. Integral speed control and glass filled resin platform material.

Cat. No.	System Descr.	Speed Range (RPM)	No. Pos.	Nom. Stir Vol. per Pos.	Max. Vessel (Diam) (mm)	Dimen. LxWxH (mm)	Wgt. (kg)	Motor Type	Power
440812	1 x 10L	10-150	1	10L	280	260x 260 x 70	2.6	DC, Stepper	120V/ 60Hz



Four position slow speed stirrer with integral control to accommodate up to four 1L vessels. Multiple positions allow the user to duplicate stirring conditions in up to four vessels. Integral speed control and glass filled resin platform material.

Cat. No.	System Descr.	Speed Range (rpm)	No. Pos.	Nom. Stir Vol. per Pos.	Max. Vessel (Diam) (mm)	Dim. LxWxH (mm)	Wgt. (kg)		Model	Power
440814	4 x 1L	10-150	4	1L	130	260 x	3	DC,	SS4I	120V/
						260 x 70		Stepper		60Hz









MP4I, MP5I, MP9I Multiple Position Stirrers with Integral Control



Corning now offers stirrers that stir up to nine vessels at the same time. These stirring platforms come in 4, 5, and 9 position models. The four position model is available with integral or remote control. The four position remote control unit is controlled by a 12VDC remote controller so that it can be controlled from outside a fume hood or incubator. The unit's magnets and DC motor provide smooth, well coupled stirring up to 2,000 rpm. The speed of all positions on the units is set simultaneously with either the integral knob or remote controller.

Multiple Position Stirrers

Integral speed control and glass-filled resin platform material.

Cat. No.	Model	Power	System Descr.	Speed Range (rpm)	No. Pos.	Nom. Stir. Vol. per. Pos.	Max. Vessel (Diam) (mm)	Dimen.	Wgt. (kg)	Motor Type
440824	MP4I	120V/ 60Hz	4 x 1L	350- 2000	4	1L	130	260 x 260 x 70	3.1	DC
440825	MP5I	120V/ 60Hz	5 x 400 mL	350- 2000	5	400 mL	95	260 x 260 x 70	3.2	DC
440826	MP9I	120V/ 60Hz	9 x 250 mL	350- 2000	9	250 mL	75	260 x 260 x 70	3.8	DC

STIR BARS

Cat. No.	Description	Use with Model
400430	Stir Bar, 3/8" x 2"	PC-610/620
401435	Stir Bar, 3/8" x 1"	PC-210/220/410/420
401002	Stir Bars, 60 x 10 mm (5/Pack)	SS10I
401004	Stir Bars, 25 x 6 mm (5/Pack)	SS2I, SS4I
401005	Stir Bars, 15 x 4 mm (5/Pack)	MP9I, IM75
6970SR	Magnetic Stir Bar Retriever	All Corning [®] Stirrers and Hot Plate/Stirrers

Alphabetical Index

Adapters	. 2-5
Beads	5
Beakers	. 6-7
Bottles	7-17
Bulbs	. 17
Burets	7-20
Caps	107
Centrifuge Tubes.	
Chemistry Kits	
Cloning Cylinders	
Closures	
Columns	
Concentrators	·
Condeners	
Cones	
Cover Glass	
Crucible and Cover	
Culture Tubes	
Cylinders	
Desiccators	
Digital Hot Plates	
Digital flot flates	
Distilling Apparatus	
Evaporation Traps	
Extraction Apparatus	
Fiber Glass.	
Filling Bell	
Flasks	
Fritted Ware	
Funnels	
Glass Washing Bottles	
Hot Plates	
Jars	
Joints	
Kettles	
Manometers	
Microscope Slides	
Pipets	-105
Plates	
PYREX® VISTA™ Glassware	
Settlometer	. 83
Stirrers	-117
Stirring Hot Plates	114
Stopcocks	3-85
Stoppers	5-87
Thermometers	. 87
Tissue Grinders	8-89
Traps	9-90
Tubes	-107
Watch Glass	101

Catalog Number Index

1000-1980
1000
1003
1010
1060
1220
1260
1261
1285
1290
1295
1340
1350
1367
13689
1372
137310
1395
139611
1397
1400
1450
1500
1580
1585
1595
1596
1620
1622
1680
1 (04 15
1 (0) (
4 (00
1688
1000
1900
2040-2984
2040
2094

1700	3002-3970
2040-2984	3002
2040 17	3012
2040	3022
2094	3023
2103	3024
2105	3025
2110	
2111	3026
2116	3042
	3044
2122A19	3046
2128	3062
2130	3066
2135	3078
2142	
	3080

2146		•		•			•	•	•	20
2147		•		•					•	21
2148		•		•					•	21
2149		•								21
2153		•								21
2155		•								23
2157										21
2157		•								22
2158		•								22
2158										23
2159										23
2160			:		:				:	22
2180				•			•	•		23
2340		•		•	•	•	•	•	•	24
2360		•		•	•	•	•	•	•	24
2300		•	•	•	•	•	•	•	•	
		•	•	•	•	•	•	•	•	24
2401		•	•	•	•	•	•	•	•	24
2480		•	•	•	•	•	•	•	•	24
2490		•	•	•	•	•	•	•	•	25
2560	·	•	•	•	•	•	•	•	•	25
2640		•	•	•	•	•	•	•	•	25
2700	·	•	•	•	•	•	•	•	•	25
2705	•	•	•	•	•	•	•	•	•	25
2800	•	•	•	•	•	•	•	•	•	25
2865		•		•	•	•	•	•	•	.102
2870		•		•					•	.102
2875		•								.102
2935		•								.102
2940		•								.102
2947		•								103
2948		•								.103
2949										.103
2962		•								26
2982			•							26
2983			•	•	•	•	•	•		26
2984	•	•	•	•	•	•	•	•	•	27
2704	•	•	•	•	•	•	•	•	•	•••27
3002	_	3	9	07	7()				
						_				
3002		•	•	•	•	•	•	•	•	27
3012		•	•	•	•	•	•	•	•	27
3022	•	•	•	•	•	•	•	•	•	28
3023	•	•	•	•	•	•	•	•	•	28
3024		•	•	•	•	•	•	•	•	28
3025		•		•					•	29
3026		•		•					•	29
3042		•								29
3044		•								30
3046		•								20
3062										30
2044	5		1	`	•		1		`	20

3100				•							.31
3118		•	•	•	•	•	•	•	•	•	.32
3120										•	.32
3140											.32
3160											.33
3166											.31
3167											.31
	•	•							•	•	.33
3170		•	•	•	•	•	•	•	•	•	
3175		•	•	•	•	•	•	•	•	•	.33
3180		•	•	•	•	•	•	•	•	•	.34
3340	•	•	•	•	•	•	•	•	•	•	.34
3350		•	•			•			•	•	.34
3360											.35
3400											.35
3405											.35
3410											.35
3415		•				•			•		.35
3440		•				•			•	•	.36
		•	•	•	•	•	•	•	•	•	
3560		•	•	•	•	•	•	•	•	•	.36
3575	•	•	•	•	•	•	•	•	•	•	.36
3582	•	•	•	•	•	•	•	•	•	•	.36
3602	•	•	•	•	•	•	•	•	•	•	.36
3611	•	•	•	•	•	•	•	•	•	•	.37
3622		•	•			•			•	•	.37
3740											.37
3840											.37
3880											.38
3900											.38
3915											.39
3920											.39
3922											.40
3950				·	•	•	•	•	•	•	•••
3960	•	٠									41
					•			•		•	.41
			•	•	•	•	•	•	•	•	.41
3965	•	•		•	•	•	•	•	•	•	.41 .42
		•		•	•	•	•	•	•		.41
3965	•	•					•	•	•	•	.41 .42
3965 3970)_	•					•	•	•	•	.41 .42
3965 3970 4000)_	•					•	•	•	•	.41 .42 .42
3965 3970 4000 4000 4060)_	•					•	•	•		.41 .42 .42 .41 .41
3965 3970 4000 4000 4060 4080		•					•	•	•		.41 .42 .42 .42
3965 3970 4000 4000 4060 4080 4100	• • • •	•					•	•	•		.41 .42 .42 .42 .41 .42 .42 .42
3965 3970 4000 4000 4060 4080 4100 4260	· · · ·	•					•	•	•		.41 .42 .42 .42 .41 .42 .42 .42 .43
3965 3970 4000 4000 4060 4080 4100 4260 4280	· · · ·	•					•	•	•		.41 .42 .42 .42 .41 .42 .42 .42 .43 .43
3965 3970 4000 4060 4060 4080 4100 4260 4280 4315	· · · · ·	4					•	•	•		.41 .42 .42 .42 .41 .42 .42 .42 .42 .43 .43
3965 3970 4000 4000 4060 4080 4100 4260 4280 4315 4316	· · · · · ·	•					•	•	•	· · · ·	.41 .42 .42 .42 .42 .42 .42 .42 .43 .43 .43
3965 3970 4000 4060 4080 4100 4260 4280 4315 4316 4318	· · · · · ·	4					•	•	•	• • • • • • • • • • • • • • • • • • • •	.41 .42 .42 .42 .42 .42 .42 .42 .43 .43 .43 .43
3965 3970 4000 4060 4060 4080 4100 4260 4280 4315 4316 4318 4320	- - - - - - - - - - - - - - - - - -	4				· · · · · · · · · · · · · · · · · · ·	•••••	· · · · · · · · · · · · · · · · · · ·	•••••	•••••	.41 .42 .42 .42 .42 .42 .42 .42 .43 .43 .43 .43 .43
3965 3970 4000 4060 4080 4100 4260 4280 4315 4316 4318	· · · · · ·	· · · · · · · · · · · · · · · · · · ·		· · · · · · · · · · · · · · · · · · ·		· · · · · · · · · · · · · · · · · · ·	••••••	· · · · · · · · · · · · · · · · · · ·	•••••	• • • • • • • • • • • • • • • • • • • •	.41 .42 .42 .42 .42 .42 .42 .42 .43 .43 .43 .43

4424	•	•	•	•	•	•	•	•	•	•	.40
4425	•	•	•	•	•	•	•	•	•	•	
4442	•	•	•	•	•	•	•	•	•	•	
4443		•		•	•	•	•	•	•	•	.47
4444											.47
4446											.47
4450											.47
4460											.48
4462											.48
4465											.48
4500											.48
4502				•	•	•	•	•	•		.49
4504	•	•	•	•	•	•	•	•	•	•	.49
4510	•	•	•	•	•	•	•	•	•	•	.49
4512	•	•	•	•	•	•	•	•	•	•	.49
	•	•	•	•	•	•	•	•	•	•	
4514	•	•	•	•	•	•	•	•	•	•	.49
4515	•	•	•	•	•	•	•	•	•	•	.49
4519	•	•	•	•	•	•	•	•	•	•	.50
4620	•	•	•	•	•	•	•	•	•	•	.50
4680	•	•	•	•	•	•	•	•	•	•	.50
4720		•		•	•	•	•	•	•	•	.51
4900		•							•		.51
4935											.51
4950											.51
4960											.51
4960											.52
4963											52
4963 4965	•	•	•	•	•	•	•	•	•	•	.52 52
4965		•		•	•	•	•	•	•		.52
4965 4980	•	•	•	•	•	•	•		•		.52 .52
4965 4980 4985		•		•	•		•		•		.52 .52 .53
4965 4980	•	•	•	•	•	•	•		•		.52 .52
4965 4980 4985 4995									•		.52 .52 .53
4965 4980 4985									•		.52 .52 .53 .53
4965 4980 4985 4995 5000 5000	• • • •								•	• • •	.52 .52 .53 .53
4965 4980 4985 4995 5000 5000 5020	• • • •	5			· · ·				•	• • •	.52 .52 .53 .53 .53
4965 4980 4985 4995 5000 5000 5020 5100	• • • •	• • 5	•	• • • •	• • •	• • • •	• • •	• • •	• • •	• • •	.52 .52 .53 .53
4965 4980 4985 4995 5000 5000 5020	• • • •	• • 5	• • •	• • • •	• • •		• • •	• • •	• • •	• • •	.52 .52 .53 .53 .53 .53 .53 .54 .54
4965 4980 4985 4995 5000 5000 5020 5100	• • • •	• • 5			· · ·		· · ·	• • •	• • •	• • •	.52 .52 .53 .53 .53 .53 .53
4965 4980 4985 4995 5000 5000 5020 5100 5320	• • • •	• • 5			· · ·		· · ·	• • •	• • •	• • •	.52 .52 .53 .53 .53 .53 .53 .54 .54
4965 4980 4985 4995 5000 5000 5020 5100 5320 5340	• • • •	• • 5			· · ·		· · ·	• • •	• • •	• • •	.52 .53 .53 .53 .53 .53 .53 .54 .54 .54 .54
4965 4980 4985 4995 5000 5000 5020 5100 5320 5340 5341 5342	• • • •	• • 5			· · ·		· · ·	• • •	• • •	· · · ·	.52 .53 .53 .53 .54 .54 .55 .55
4965 4980 4985 4995 5000 5020 5100 5320 5340 5341 5342 5360	• • • •	• • 5			· · ·		· · ·	• • •	• • •	· · · ·	.52 .52 .53 .53 .53 .54 .54 .55 .55
4965 4980 4985 4995 5000 5020 5100 5320 5340 5341 5342 5360 5370	• • • •	• • 5			· · ·		· · ·	• • •	• • •	· · · ·	.52 .52 .53 .53 .53 .53 .54 .54 .54 .55 .55 .55
4965 4980 4985 4995 5000 5000 5020 5100 5320 5340 5341 5342 5360 5370 5380	• • • •	• • 5			· · ·		· · ·	• • •	• • •	· · · ·	.52 .52 .53 .53 .53 .53 .53 .53 .54 .54 .55 .55 .56 .56
4965 4980 4985 4995 5000 5020 5100 5320 5340 5340 5341 5342 5360 5370 5380 5390	• • • •	• • 5			· · ·		· · ·	• • •	• • •	· · · ·	.52 .52 .53 .53 .53 .53 .54 .54 .55 .55 .56 .56 .56
4965 4980 4985 4995 5000 5020 5100 5320 5340 5340 5341 5342 5360 5370 5380 5390 5392	• • • •	• • 5			· · ·		· · ·	• • •	• • •	· · · · · · · · · · · · · · · · · · ·	.52 .52 .53 .53 .53 .53 .53 .54 .54 .54 .55 .55 .56 .56 .56
4965 4980 4985 4995 5000 5020 5100 5320 5340 5340 5341 5342 5360 5370 5380 5390 5392 5394	• • • •	• • 5			· · ·		· · ·	• • •	• • •	· · · · · · · · · · · · · · · · · · ·	.52 .52 .53 .53 .53 .53 .54 .54 .54 .55 .55 .56 .56 .56 .56 .57
4965 4980 4985 4995 5000 5020 5100 5320 5340 5340 5341 5342 5360 5370 5380 5390 5392 5394 5398	• • • •	• • 5			· · ·		· · ·	• • •	• • •	· · · · · · · · · · · · · · · · · · ·	.52 .53 .53 .53 .53 .54 .54 .54 .55 .55 .56 .56 .56 .56 .57 .57
4965 4980 4985 4995 5000 5020 5100 5320 5340 5341 5342 5360 5370 5380 5390 5392 5394 5398 5398 5400	• • • •	• • 5			· · ·		· · ·	• • •	• • •	· · · · · · · · · · · · · · · · · · ·	.52 .52 .53 .53 .53 .53 .54 .54 .54 .55 .55 .56 .56 .56 .56 .57 .57
4965 4980 4985 4995 5000 5020 5100 5320 5340 5340 5341 5342 5360 5370 5380 5390 5392 5394 5398 5400 5420	• • • •	• • 5			· · ·		· · ·	• • •	• • •	· · · · · · · · · · · · · · · · · · ·	.52 .52 .53 .53 .53 .53 .53 .53 .54 .54 .55 .55 .56 .56 .56 .56 .57 .57 .57
4965 4980 4985 4995 5000 5020 5100 5320 5340 5340 5341 5342 5360 5370 5380 5390 5392 5394 5398 5400 5420 5440	• • • •	· · · · · · · · · · · · · · · · · · ·			· · ·		· · ·	• • •	• • •		.52 .52 .53 .53 .53 .53 .53 .53 .54 .54 .55 .55 .55 .56 .56 .56 .57 .57 .57
4965 4980 4985 4995 5000 5020 5100 5320 5340 5340 5341 5342 5360 5370 5380 5390 5392 5394 5398 5400 5420 5440 5580	• • • •	· · · · · · · · · · · · · · · · · · ·			· · ·		· · ·	• • •	• • •	· · · · · · · · · · · · · · · · · · ·	.52 .52 .53 .53 .53 .53 .53 .53 .53 .54 .54 .55 .55 .55 .56 .56 .56 .57 .57 .57 .57 .58
4965 4980 4985 4995 5000 5020 5100 5320 5340 5340 5341 5342 5360 5370 5380 5390 5392 5394 5398 5400 5420 5440	• • • •	· · · · · · · · · · · · · · · · · · ·			· · ·		· · ·	• • •	• • •	· · · · · · · · · · · · · · · · · · ·	.52 .52 .53 .53 .53 .53 .53 .53 .54 .54 .55 .55 .55 .56 .56 .56 .57 .57 .57

5630
5631
5635
5640 60
5641 61
5(4) (1
5(1) (2
5(1) (2
565062
565563
566063
567163
5680
5780
5820
5840
50(0) (5
5860
6060-6989
6060
6100
6120
6140
616067
6180
(220) (7
(240)
(202 (0
(205
(240) (0)
(202 (0
6383
638969
640069
6402
6404
6406
6410
6412
641371
6480
(710 72
(505 151 11(
(705 170 115
6795-200114
6795-210115
6795-220115
6795-400D113
6795-410D113
6795-420D114
6795-420KIT114
6795-600D113
6795-610D113

Catalog Number Index (Continued)

6795-611116	7085
6795-620D114	7086
6795-620KIT114	7087
6795KIT114	7095
6795-PR114	7100
6796-170115	7101
6796-200114	7102
6796-210115	7102
6796-220115	
	7105
6797-170115	7150
6797-200114	7155
6797-210115	7160
6797-220115	7165
6797-400D113	7175
6797-410D113	7220
6797-420D114	7250
6797-600D113	7268
6797-610D113	7280
6797-620D114	7282
6798-400D113	7420
6798-410D113	7470
6798-420D114	7473
6798-600D113	7475
6798-610D113	7570
6798-620D114	7575
6885	7620
6886	7624
6902	7630
6941	7650
6942	7660
694373	7666
6944	7680
6945	7681
6946	7711
694774	7715
694975-78	7722
6950	7724
6952	7724T
6970SR117	7725
6980	7725T
6982	7726
6984	7727
6989	7729
0/0/	7732
7058-7995	7735
	7800
7058	7805
7065	78052

. 80 8060-898080808181828283908383 583858585

88	20						.2
88	21						.2
88	23						.3
88	25						.3
88	40						.3
89	20						.3
89	30						.3
89	40						.3
89	45						.3
89	46						.4
89	47						.4
89	50						.4
89	80						.4

9000-9999

9000
9021
9040
9050
9057
9060
9420
9480
9530
9540
9560
9601

9610
9800
9820
9825
9826
9850
9860
9985
9990 101
9998
9999

07

0/10

11000-13180

11000	7
12940	26
13180	

31750-39534

3175016
3176016
3177017
32940
32960
33950
33990
36060
3612067
37723
38450
38452
39525
39530
39533
39534 101

51395-55680

5139511
5159513
52300
5502054
5563559
55640
5568064

61220-69825

61220
6150012
6159614
6162614
63024

65340	•	•	•	•	•	•	•	•	.55
65640									.61
66402									.70
69825									.97

70000-70980

70000 108
70022
70024
70075109
70100
70165109
70320
70340
70360110
70581111
70640
70710111
70800
70820112
70825112
70980110

99445-99999

99445
99447
99448
99449
99500
99501
99502
99999

400084-440826

400084
400430117
409831114
401002
401004
401005117
401435117
440129
440140
440141
440811
440812
440814
440824
440825
440826

7078104-105

For up-to-date information on Corning Life Sciences' comprehensive range of products and services, go to www.corning.com/lifesciences.

Trust Corning for Your Research

For superior quality and performance in life science research tools, you can count on Corning. Our comprehensive line of advanced products and technologies is designed to meet your evolving needs in cell-based and genomics research. To learn more, please visit www.corning.com/lifesciences, or call 1.800.492.1110. Customers outside the U.S., please call 1.978.442.2200 or contact your local support office (listed below).

Contact Corning

For one-stop shopping from an innovation-driven global company, contact Corning Incorporated Life Sciences. Our worldwide sales and distribution network delivers fast, individualized service – anywhere around the globe.

For additional product information, please visit www.corning.com/lifesciences, or call 1.800.492.1110. Customers outside the United States, please call 1.978.442.2200 or contact your local support office (listed below).

CORNING

Corning Incorporated Life Sciences

Tower 2, 4th Floor 900 Chelmsford St. Lowell, MA 01851 t 800.492.1110 t 978.442.2200 f 978.442.2476

www.corning.com/lifesciences

Worldwide **Support Offices**

ASIA/PACIFIC Australia

t 61 2-9416-0492 f 61 2-9416-0493 China

f 852-2807-2152

t 86 21-3222-4666 f 86 21-6288-1575 Hong Kong

t 852-2807-2723

India t 91-124-235 7850 f 91-124-401 0207

Japan t 81 (0) 3-3586 1996/1997 f 81 (0) 3-3586 1291/1292 Korea

t 82 2-796-9500 f 82 2-796-9300 Singapore

t 65 6733-6511 f 65 6861-2913

Taiwan t 886 2-2716-0338 f 886 2-2716-0339

EUROPE

France t 0800 916 882 f 0800 918 636

Germany t 0800 101 1153 f 0800 101 2427 The Netherlands t 31 20 655 79 28 f 31 20 659 76 73

United Kingdom t o8oo 376 866o f 0800 279 1117 **All Other European** Countries

t 31 (0) 20 659 60 51 f 31 (0) 20 659 76 73

LATIN AMERICA Brasil

t (55-11) 3089-7419 f (55-11) 3167-0700 Mexico t (52-81) 8158-8400 f (52-81) 8313-8589

Corex, Corning, PYREX, PYREXPLUS, Pyroceram, and Rotaflo are registered trademarks of Corning Incorporated, Corning, NY. Lifetime Red, Steri-View, and Scholar are trademarks of Corning Incorporated, Corning, NY. All other trademarks included in this document are the property of their respective owners Corning Incorporated, One Riverfront Plaza, Corning, NY 14831-0001